# **ABENGOA**

**2019 Results** Presentation



May 20, 2020

## Forward Looking Statements

- This presentation contains forward-looking statements (within the meaning of the U.S. Private Securities Litigation Reform Act of 1995) and information relating to Abengoa that are based on the beliefs of its management as well as assumptions made and information currently available to Abengoa.
- Such statements reflect the current views of Abengoa with respect to future events and are subject to risks, uncertainties and assumptions about Abengoa and its subsidiaries and investments, including, among other things, the development of its business, trends in its operating industry, and future capital expenditures. In light of these risks, uncertainties and assumptions, the events or circumstances referred to in the forward-looking statements may not occur. None of the future projections, expectations, estimates or prospects in this presentation should be taken as forecasts or promises nor should they be taken as implying any indication, assurance or guarantee that the assumptions on which such future projections, estimates or prospects have been prepared are correct or exhaustive or, in the case of the assumptions, fully stated in the presentation.
- Many factors could cause the actual results, performance or achievements of Abengoa to be materially different from any future results, performance or achievements that may be expressed or implied by such forward-looking statements, including, among others: changes in general economic, political, governmental and business conditions globally and in the countries in which Abengoa does business; changes in interest rates; changes in inflation rates; changes in prices; decreases in government expenditure budgets and reductions in government subsidies; changes to national and international laws and policies that support renewable energy sources; inability to improve competitiveness of Abengoa's renewable energy services and products; decline in public acceptance of renewable energy sources; legal challenges to regulations, subsidies and incentives that support renewable energy sources; extensive governmental regulation in a number of different jurisdictions, including stringent environmental regulation; Abengoa's substantial capital expenditure and research and development requirements; management of exposure to credit, interest rate, exchange rate and commodity price risks; the termination or revocation of Abengoa's operations conducted pursuant to concessions; reliance on third-party contractors and suppliers; acquisitions or investments in joint ventures with third parties; divestment of assets or projects; changes or deviations in Abengoa's viability plan; inability to obtain sufficient bonding lines needed to complete the budget and viability plan; inability to secure liquidity financing when needed; ongoing and future legal proceedings; unexpected adjustments and cancellations of Abengoa's backlog of unfilled orders; inability to obtain new sites and expand existing ones; failure to maintain safe work environments; effects of catastrophes, natural disasters, adverse weather conditions, unexpected geological or other physical conditions, or criminal or terrorist acts at one or more of Abengoa's plants; insufficient insurance coverage and increases in insurance cost; loss of senior management and key personnel; unauthorized use of Abengoa's intellectual property and claims of infringement by Abengoa of others intellectual property; Abengoa's substantial indebtedness; Abengoa's ability to generate cash to service its indebtedness; changes in business strategy; and various other factors indicated in the "Risk Factors" section of Abengoa's Equity Prospectus filed with the Comisión Nacional del Mercado de Valores (Spanish stock market regulator, "CNMV") on March 30, 2017. The risk factors and other key factors that Abengoa has indicated in its past and future filings and reports, including those with the CNMV and the U.S. Securities and Exchange Commission, could adversely affect Abengoa's business and financial performance.
- Should one or more of these risks or uncertainties materialize, or should underlying assumptions prove incorrect, actual results may vary materially from those described herein as anticipated, believed, estimated, expected or targeted.
- Abengoa does not intend, and does not assume any obligations, to update these forward-looking statements.
- This presentation includes certain non-IFRS financial measures which have not been subject to a financial audit for any period.
- The information and opinion, contained in this presentation are provided as at the date of this presentation and are subject to verification, completion and change without notice.
   ABENGOA



Agenda

**2019 Highlights** 

**2** Financial Review



ABENGOA





# Highlights of the period

### **Health and Safety**

- Continued improvements of Health and Safety indicators with a Lost Time Injury Rate (LTIR) of 2.8 (3.2 in December 2018), with one fatal accident in Brazil (May 2019).
- Company is continuously monitoring the evolution of the COVID-19 in order to protect its employees, clients, partners and all stakeholders.

#### **Business**

- €1,107 million in new bookings in 2019, including the world's largest reverse osmosis desalination plant to be constructed in the UAE. Engineering and construction backlog stands at €1.5 billion as of December 31, 2019.
- Revenues reached €1,493 million in 2019 compared to €1,303 million in 2018. Increase in both E&C and concession revenues.
- EBITDA of €300 million registered in 2019, a 60% increase in comparison to the same period in 2018, continuing the reduction of general expenses and overhead costs as well as an increase in profitability in concessional assets and the operational start of the A3T project. E&C Ebitda includes positive impact of 40 M€ related to the agreement reached in the dispute of the Dead Sea Works project in Israel.
- Net Loss of €(517) million, mostly due to financial result for the period including interest, and the effect of the issuance certain instruments in the restructuring of April 2019 such as the AbenewCo 1 Mandatory Convertible note and the Reinstated Debt.. In comparison to the previous quarter, the net result was impacted by registering the New Money 2, Reinstated Debt and Old Money debt at nominal value due to the Event of Default triggered by Abengoa S.A. having negative net equity of (388) million. The Company is soliciting a waiver from its creditors to waive the Event of Default.
- Gross Financial Debt increased by 5% as of December 31, 2019.

### Others

The company has put several plans into action including obtaining new financing from financial institutions backed by a
guarantee from ICO, seeking additional bonding lines to cover the needs until the end of 2021, working with overdue suppliers
and other creditors to offset debt with certain assets, and working with creditors to modify terms and conditions of certain
debt tranches that could implicate imminent or future write-offs and capitalizations of debt.

### The Company has set in place certain measures in line with guidance from public health experts:

- The Company has formed a daily committee led by Senior Management, medical staff, HR and other specialists.
- Anticipated measures regarding health and organization
- Fortunately the company has seen limited health impacts on its employees, with no workplace contagion
- Restrictions on international and national travel.
- Possibility to work from home in those areas that are affected.

### The COVD-19 also has economic implications on our business:

- Certain projects are being directly affected due to lack of supplies.
- Travel restrictions may also affect projects as not all works can be performed on-line.
- Furthermore, the macroeconomic effects of the COVID-19 are still being analyzed. We will continue to monitor the situation closely to see how it could affect business in the future.

### The Company has implemented several action plans to mitigate the effects:

- Working with clients to reduce the impact on ongoing projects, declaring Force Majeure and change of law where applicable .
- Implementing measures to preserve cash.
- Taking advantage of the measures approved by the Spanish Government to help companies affected by the COVID-19, including temporary layoffs and access to financing.

Commi	tn	nent to
Health	&	Safety

**237 and 126 days** without special severity accidents among Abengoa personnel and its subcontractors' personnel, respectively. One fatal accident in Brazil in May.



Note: figures as of December 31, 2019.







## Key Consolidated Figures

## Continued improvement in revenues and operating profitability

Financial

**Business** 

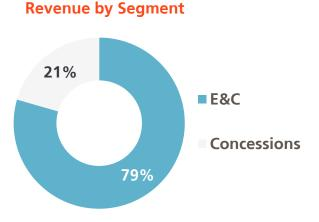
(€ million)			
	FY 2019	FY 2018	Y-o-Y Change
Revenues	1,493	1,303	15%
EBITDA	300	188	60%
EBITDA margin	20%	14%	n.a.
Net Income/Loss	(517)	(1,498)	n.a.
	FY 2019	FY 2018	Y-o-Y Change
Financial Debt	5,948	5,656	5%
Financial Debt	5,948 FY 2019	5,656 FY 2018	5% Y-o-Y Change
Financial Debt Bookings	-	-	Y-o-Y
	FY 2019	FY 2018	Y-o-Y Change

1. Out of which, €1.2 billion correspond to companies that are held for sale.

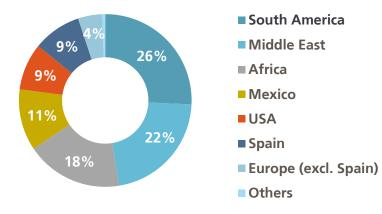
- Revenues of €1,493 million, increase in both E&C and concession revenues.
- EBITDA of €300 million, a 60% increase compared to 2018 mostly due to start of operations in A3T, execution of certain projects (Dewa, Agadir, Fulcrum etc.) and continued reductions of general expenses. E&C Ebitda includes positive impact of 40 M€ due to the agreement reached in the dispute of the Dead Sea Works project in Israel.
- Net Loss of €(517) million, mostly due to financial result for the period including interest, issuance of the AbenewCo 1 Mandatory Convertible note in April 2019, and fees. In comparison to previous quarter, the net result was impacted by registering the New Money 2, Reinstated Debt and Old Money debt at nominal value due to the Event of Default triggered by Abengoa S.A. having negative net equity of €(388) million.
- Gross Financial Debt of €5.9<sup>(1)</sup> including aforementioned debts at nominal value. Excluding debt of companies held for sale and project debt, total corporate debt equals €4.2 billion. This includes €2.9 billion of mandatorily convertible Old Money debt at nominal value.
- Bookings of €1,107 million including Taweelah and Jebel Ali desalination projects located in United Arab Emirates and a railway project in Lithuania.
- Total project backlog of €1.5 billion.

Revenues

## **Revenues increased 15% compared to 2018**



### **Revenue by Geography**



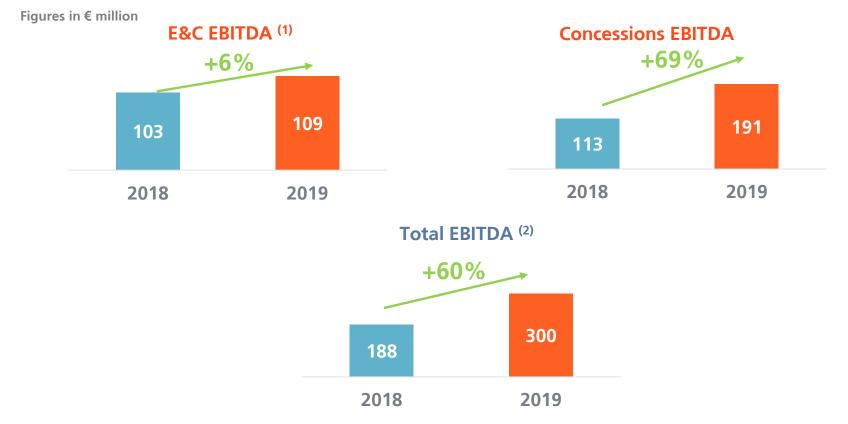
### Main projects in execution

- 🚯 Waad Al Shamal (Saudi Arabia)
- Dubai Solar Park (U.A.E.)
- Agadir (Morocco)
- O&M Solar Plants (Spain)

- Salalah (Oman)
  - Chuquicamata-Humos Negros (Chile)
  - Rabigh (Saudi Arabia)
- Fulcrum (USA)

## **EBITDA Bridge**

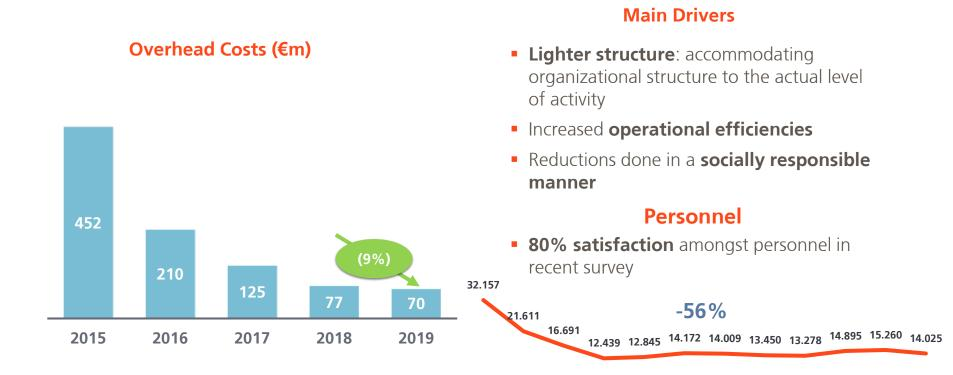
**Continued improvements in profitability.** Increases in E&C EBITDA due to the positive impact of Dead See Works agreement, margins of new projects in execution and continued reductions in overhead costs, while the increase in Concessions EBITDA mainly due to start of operations in A3T.



- 1. 2019 E&C Ebitda includes positive impact of 40 M€ due to the agreement reached in the dispute of the Dead Sea Works project in Israel.
- 2. 2018 EBITDA figures include non-recurring costs related to restructuring advisors for a total of 28 million euros.

## Reductions in Overhead Costs

Continued reductions in overhead costs, with long-term target of 3% of sales

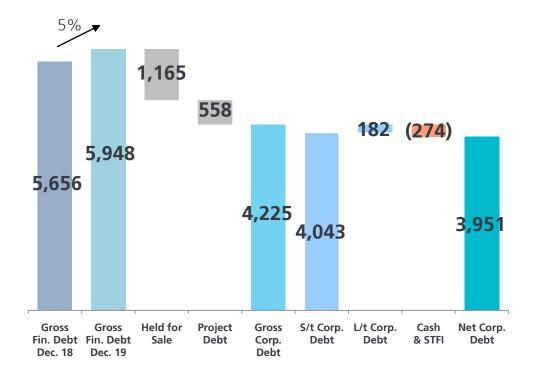


Aug 15 Dec 15 Dec 16 Dec 17 Mar 18 Jun 18 Sept 18 Dec 18 Mar 19 Jun 19 Sept 19 Dec 19

## **Financial Debt Structure**

Financial debt increased due to registering certain debts at nominal value after an Event of Default.

### Financial Debt as of December 31, 2019 (€ million)



- Gross Financial Debt increased by 5% in comparison to December 2018. This includes the New Money 2, Reinstated Debt, and Old Money debts (3.0 billion mandatory convertible debt) at nominal value due to Event of Default reached by Abengoa SA's negative net equity.
- The Company will request a waiver from the creditor groups to waive the Event of Default, after which the effects would be reversed and the debt will once again be registered at fair value where applicable.
- Abengoa's liabilities include €1.2 billion of financial debt corresponding to companies classified as held for sale (mainly A3T and Bioenergy in Brazil) and €558 million of project debt.
- Gross corporate debt stands at €4.2 billion after amortization of NM 1/3 and financial restructuring process in April 2019.

## Consolidated Cash Flow

**Decrease in cash position** due to lower Operating Cash Flow and Capex

	Figures in €million	2019	2018
Operating Activities	Profit/loss for the period from continuing operations	(526)	(1,435)
	Non-monetary adjustments & others	668	1,608
	Profit for the period adjusted by non monetary adjustments	142	173
	Variations in working capital	(33)	(10)
	Net interests & tax paid	(144)	(147)
	Discontinued operations	(1)	12
	A. Cash generated from operations	(36)	28
	Other investments/divestments	13	899
Investing	Total capex invested	(89)	(161)
Activities	Discontinued operations	9	(55)
	B. Cash used in investing activities	(67)	683
	Other disposals & repayments	79	(774)
Financing Activities	Discontinued operations	5	84
Activities	C. Net cash from financing activities	84	(690)
	Net Increase / (Decrease) of cash & equivalents	(19)	21
	Cash beginning of the year	205	196
	Translation differences, held for sale	16	(12)
	Cash end of the period	202	205

	2019	2019 Viability Plan	Completion %	Comment
Revenues	1,493	1,488	100.3%	On target
EBITDA	300	164	183%	Above target
EBITDA margin	20%	11%	164%	Above target
E&C EBITDA	109	66*	165%	Above target
<b>Overhead Costs</b>	70	75	93%	Above target (cost reduction)
% of Revenues	4.7	5.0%	n/a	Above target (cost reduction)
Bookings	1,107	1,767	63%	Below target, limited by lack of bonding lines until late April and delay in the tender process in certain projects.

### Main projects awarded in 2019

$\bigcirc$	Taweelah	U.A.E.	Construction of the world's largest reverse osmosis desalination plant with total capacity of 909,000 m3 per day.
Ĩ	RWEL Klaipeda-Vilnius	Lithuania	Electrification of more than 730 km of railway lines.
$\bigcirc$	Jebel Ali	U.A.E.	Construction of a seawater reverse osmosis desalination plant with total capacity of 41,000 m3 per day.
	Seccionadora Rio Malleco Substation	Chile	Construction of a 220 kV substation in Chile.
	Seville Airport	Spain	Civil works and installations in the expansion of the Seville Airport.
	Southern Peru Copper Corporation	Peru	Construction of a retention dam to hold 40,000 m <sup>3</sup> at 3,500 meters above sea- level, and several singular buildings within the copper mining facilities.


The Company asked an independent expert to perform a valuation of Abengoa S.A.'s stake in AbenewCo 2, once the review of the 2019 Viability Plan was completed. As a result, Abengoa S.A.'s (individual company) net equity as of December 31, 2019 resulted in €(388) million. It is important to note that Abengoa AbenewCo 1, S.A.U. (individual company) maintains a positive net equity.

• In accordance with Spanish law, this would put Abengoa S.A. in a mandatory cause of dissolution unless the shareholders' equity were to be adjusted accordingly. In accordance with Spanish law, this would put Abengoa S.A. in a mandatory cause of dissolution unless the shareholders' equity were to be adjusted accordingly within the timeframes established by Law. In order to address the situation the Updated Business Plan includes a significant modification of Abengoa S.A.'s commercial and financial debt, mainly through the conversion of debt into participation loans in order to **restore the equity balance of Abengoa S.A.** 

Considering the health and economic crisis caused by the COVID-19 and the evolution of the business in 2019, the Company has revised the financial projections included in the Viability Plan published in 2019, presenting an Updated Business Plan. Once the Updated Business Plan was completed, the Company asked an independent expert to perform a valuation of Abengoa S.A.'s stake in AbenewCo 2. As a result, Abengoa S.A.'s net equity as of December 31, 2019 resulted in €(388) million.

• In order to achieve the objectives in the Updated Business Plan, the Company has established several action plans for the short and mid-term. In that sense, the company;

- Is looking to obtain new financing in the amount of €250 million for a 5 year term from financial institutions covered by a guarantee from ICO, as well as additional revolving bonding lines for a total of €300 million to cover the needs until the end of 2021. The company is also asking the existing bonding line providers and CESCE to convert the existing lines into revolving facilities and extend maturity until 2025 as well as reduce the existing cost.
- Is seeking to come to an agreement with overdue suppliers and other creditors to offset those debts with certain assets, cash obtained from ongoing arbitrations processes and other non recurring cash inflows such as the arbitration with the Kingdom of Spain.
- Is asking creditors to modify the terms and conditions of different debt tranches including the A3T Convertible Bond, which could implicate imminent or future write-offs and capitalizations of certain debts.







### Conclusion

Abengoa continues to improve revenues and profitability, with reductions in general expenses and financial debt

### **Business recovery**

- Recovery of business activity, with approximately €1,107 million of new projects awarded in 2019 including the world's largest reverse osmosis desalination plant in the UAE.
- Increase in profitability, with EBITDA of €300 million registered in 2019. Revenues reached €1,493 million, with an increase in both E&C and Concessions revenues.
- Continued improvements in overhead costs in a socially responsible manner, down 9% in comparison to 2018.

### **Action Plans**

- Seeking 250 million in new financing from financial institutions covered by a guarantee from ICO to cover liquidity needs Seeking New Bonding lines needed until the end of 2021 from banks with a guarantee from CESCE.
- Working with overdue suppliers and other creditors to offset debt with certain assets.
- Asking financial creditors to modify the terms and conditions of different debt tranches including the A3T Convertible Bond, which could implicate imminent or future write-offs and capitalizations of debt.







## **Financial Debt**

Figures in € million	FY 2019	Comment
Corporate Financial Debt		
AbenewCo 1	211	New Money 2 <sup>1</sup> and Reinstated Debt, booked at nominal value
A3T Convertible Bond	103	Booked at nominal value
Old Money	2.987	SOM and JOM booked at nominal value
Ring-Fenced country debt	332	Mexico <sup>3</sup> , Peru and Uruguay
Brazilian debt	47	After local insolvency proceedings
Palmas Altas HQ	78	Linked to the corporate HQ in Seville
Abengoa SA	269	Debt and guarantees issued by Abengoa SA
Operating Companies	198	Debt held by operating companies below AbenewCo 1
Total Corporate Financial Debt	4,225	
Project Finance	558	108 million long-term, 450 million short-term
Debt from companies held for sale	1,165	Short term
Total Financial Debt	5,948	

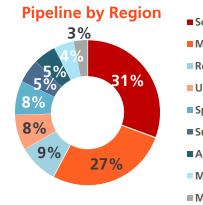
Incudes only Non-Rolled Over New Money 2 debt held at AbenewCo 1.
 Could crystalize as additional debt in AbenewCo 1 if funds from asset sale are not enough to amortize the amount.

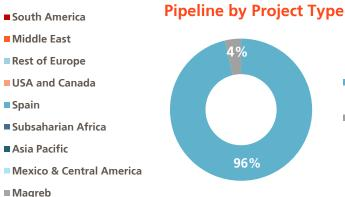
(3) Currently judicial homologation

## E&C Commercial Opportunities

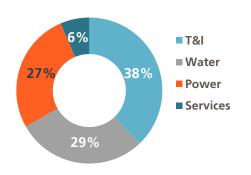
Abengoa will leverage on its pipeline to continue building up its project backlog

- Abengoa currently has a pipeline of identified projects that amounts to €25 billion <sup>(1)</sup>
- Identified projects in line with the new strategic guidelines:
  - Majority of third-party EPC projects
  - Increasing weighting of smaller projects

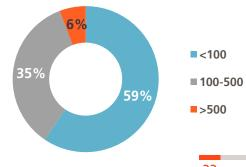




### **Pipeline by Segment**



### Pipeline by Project Size Millions of €



**E&C** 

Concession

	Revenues				EBITDA		
(Figures in € million)	2019	2018	Δ%	2019	2018	$\Delta$ %	
Engineering and Construction	1,186	1,112	7%	109	103	6%	
Concession-type Infrastructure	307	191	61%	191	113	69%	
Total	1,493	1,303	15%	300	216	39%	
Restructuring costs	-	-		-	(28)		
Total	1,493	1,303	15%	300	188	60%	

# **ABENGOA**

**2019 Results** Presentation

Thank you

