

COMISIÓN NACIONAL DEL MERCADO DE VALORES

C/ Edison, nº 4 28006 – Madrid

Madrid, February 28, 2020

QUABIT INMOBILIARIA, S.A. ("**Quabit**" or the "**Company**"), in compliance with what is established in the Spanish Stock Market regulation, makes public the following:

INSIDE INFORMATION

In compliance with the provisions of article 17.8 of Regulation (UE) 596/2014 of the European Parliament and of the Council of 16 April 2014, as regards the publication of its results corresponding to the 2019 financial year filed today before market opening, the company publishes simultaneously the presentation to investors attached, which contains inside information for the purposes of article 226 of the Spanish Securities Act (Ley de Mercado de Valores).

The presentation of the company results is attached.
Sincerely,

Miguel Ángel Melero Bowen Secretary of the Board of Directors



DISCLAIMER



This Presentation neither constitutes nor is part of any sale or subscription offer, or invitation to purchase or subscribe, or sale offer solicitation or subscription, of the shares of Quabit Inmobiliaria, S,A, ("Quabit"), This Presentation, as well as the information included herein, neither constitutes nor is part of (i) any agreement or commitment to purchase or subscribe shares in accordance with the Spanish Securities Market Law (Ley del Mercado de Valores) and applicable regulations or (ii) an offer to purchase, sell or exchange shares or a request of any type of voting rights in the US or any other jurisdiction, The term "Presentation" shall comprise this document and any part or content of this document; any oral presentation, questions and answers session and any written or audio material treated or distributed during any meeting related to the Presentation or related with the Presentation,

The Presentation and the information included herein shall not be reproduced, used, distributed or published, in whole or in part, whatsoever, except for the information extracted from the Presentation and used for the drafting of analyst reports in accordance with the applicable regulations, Failure to comply with this obligation may result in an infringement of the applicable regulations regarding the securities market, and its infringement may lead to civil, administrative or criminal liabilities,

In addition to the information relating to historical events, this Presentation may include future prospects on the sales and results of Quabit and on other matters such as industry, business strategy, objectives and expectations related to market position, future transactions, margins, profitability, capital investments, own resources, and other operational and financial information, Prospects include "foresee", "expect", "anticipate", "estimate", "consider", "may", and any other similar expressions may identify or refer to future prospects, Other future prospects may be identified based on the context in which they are made, Future prospects are based on a number of hypothesis and assumptions regarding the current and future business strategy of Quabit, as well as the environment in which Quabit expects to operate in the future, Future prospects include and involve known and unknown risks, uncertainties and other material factors, which may affect the current results and performance of Quabit or the industry, Therefore, the result and actual performance of Quabit may be materially different from those expressed or implied in such prospects included in this Presentation shall be considered as a forecast or promise, Nor it should be understood that future prospects imply any statement, promise or guarantee about the correction or completeness of the results or the assumptions or hypotheses on which the future prospects, expectations, estimates or forecasts are based or, in the case of assumptions, of their inclusion in the Presentation, A number of factors may cause the result, profitability or performance of Quabit to be materially different from any future results, profits or performances included expressly or implicitly in any of the future prospects referred above, In case of materialization of one or more of such risks or uncertainties, or if the assumptions are incorrect, the current results may be materially different from those described, anticipated, expected or projected in the Presentation, Therefore

Analysts, securities agents and investors, current and future, shall operate based on their own criteria regarding the suitability and adequacy of the values in connection with the achievement of their particular objectives, having taken into consideration what is stated in this disclaimer and the public available information, and having received all the professional, legal, or any other type of advice, necessary or convenient in these circumstances, without having relied solely on the information included in the Presentation, The disclosure of this Presentation does not constitute advice or recommendation from Quabit to buy, sell or operate with its shares, Analysts, securities agents and investors should bear in mind that estimates, prospects and forecasts do not guarantee the profitability, performance, result, price, margins, exchange rates and other facts related to Quabit that are subject to risks, uncertainties or other variables that are not under the control of Quabit, so the future results and actual performance could be materially different from what is forecasted, projected and estimated,

The information included in this Presentation, which is not intended to be exhaustive, has not been verified by an independent third party and will not be updated. The information in the Presentation, including future prospects, refers to the date of this document or to such others as expressly indicated in the Presentation and does not imply any guarantee in relation to future results, Quabit expressly waives any obligation or commitment to disclose any update or revision of the information, including financial details and future prospects, In this regard, Quabit shall not distribute to the public any revision that may affect the information included in the Presentation that results from any changes in expectations, facts, conditions or circumstances on which future prospects or any other change on which future prospects or any other change occurred on or after the date of the Presentation,

The details related to the industry, market and competitive position of Quabit included in this Presentation that are not attributed to a specific source, have been obtained from the analysis or estimates carried out by Quabit and have not been independently verified, In addition, the Presentation may include information related to other companies that operate in the same sector and industry, This information derives from public sources and Quabit does not grant any representation or guarantee, expressly or implicitly, nor assumes any liability for the accuracy, integrity or verification of such details.

Certain financial and statistical information included in the Presentation is subject to rounding adjustments, Therefore, any discrepancy between the result and the sum of the amounts reflected is due to such rounding, Some of the financial and operating management indicators included in this Presentation have not been subject to financial audit or verification by an independent third party, In addition, certain figures of the Presentation, which neither have been subject to financial audit, are proforma figures,

Quabit and its employees, executives, directors, advisors, representatives, agents or affiliates do not assume any liability (due to fault or negligence, direct or indirect, contractual or extra-contractual) for the damages and losses that may arise from the use of this Presentation or its content, or that, in any case, are related to this Presentation,

The information included in this Presentation does not constitute legal, accounting, regulatory, tax, financial or any other type of advice, The information has not been prepared taking into consideration the investment, legal, accounting, regulatory, fiscal or financial objectives of the recipients of the information, nor regarding particular needs, circumstances or situations, The recipients are the only ones responsible for forming their own criteria, elections and investment decisions and for reaching their own opinions and conclusions regarding these matters and the market, as well as carrying out an independent evaluation of the information, The recipients are the only responsible for seeking independent professional advice in relation to the information included in the Presentation and any performance based on the information, No person assumes any liability for the information or for the actions or decisions carried out by any receiver or any of its directors, officers, employees, agents or associates based on the information,

Neither this Presentation nor any part thereof has contractual nature, and shall not be used to be a part or constitute an agreement of any kind,

Upon receiving or attending to the Presentation, the recipient declares his conformity and, therefore, his submission to the restrictions referred in the previous paragraphs, as well as to any other that may be applicable,

INDEX



- 1 Highlights
- 2 Macro & Industry Outlook
- 3 Residential Development
- 4 Land Portfolio & Land Management
- 5 Quabit Construcción
- 6 Style Cooperativas
- 7 Financial Statements and Debt
- 8 Valuation & GAV
- 9 Final Remarks
- 10 Annexes



Sales slowdown in 2019 with positive outlook for the new housing market in the medium / long term

883 new home units under WIP during 2019

914 €M est. turnover in home units under development (31.12.19)

2019 Pre-sales: 150 €M. Pre-sales Book at 31.12.19: 334 €M

Sales coverage: 2020 (89%) & 2021 (20%)

2019 FCC(1): 687 units & 2019 FOP(1): 299 units

2019 deliveries: 157 units vs. 500 (low range 2019 target)

Selective land investments: 18 €M⁽²⁾

Internalization of construction activity

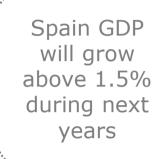
Real Estate Cooperative new business line launched: Style Cooperativas

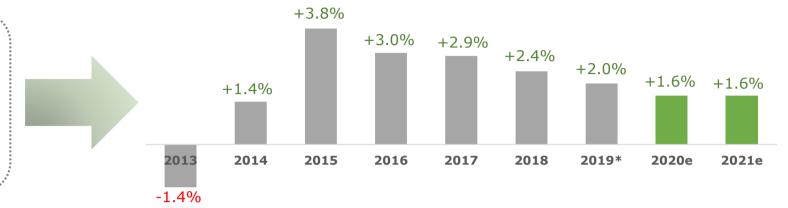
⁽¹⁾ FCC: Final Construction Certificate. FOP: First Occupancy permit

⁽²⁾ Includes private contracts pending notarized public deed



Spain: GDP & employment growth





Source: INE (2019 preliminary data) & IMF WEO January 2020 (2020e & 2021e)

Unemployment rate below 14% for first time in 11 years

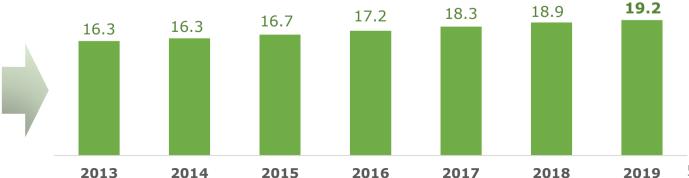
5

26.9 25.7 25.9 23.7 23.8 21.2 21.0 25 26.1 25.7 18.9 18.8 16.4 16.7 20 14.6 13.9 15 14.0 **13.8** 10

Source: INE

The number of the Social Security contributors > 19 million (historical maximum at year-end)





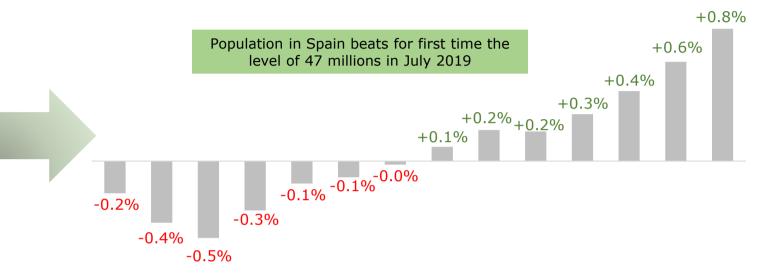
Source: Social Security. Data in millions



Spain: population growth accelerates

Population Growth Rate (12m Jan 2013-Jul 2019)

The population grows at the highest rate in 10 years and stands at historical highs....

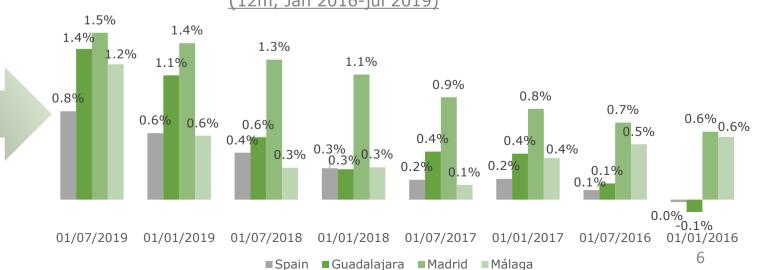


Source: INE

Jan-13 Jul-13 Jan-14 Jul-14 Jan-15 Jul-15 Jan-16 Jul-16 Jan-17 Jul-17 Jan-18 Jul-18 Jan-19 Jul-19

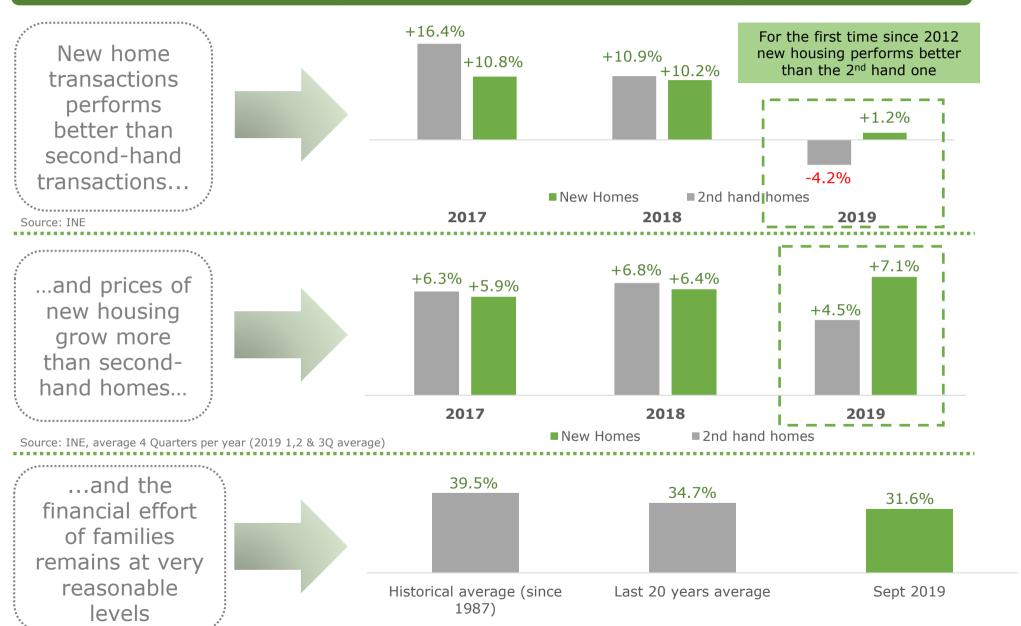
... and the demographic dynamic is clearly better in the main areas of Quabit than in Spain







Industry: growth without bubble signals

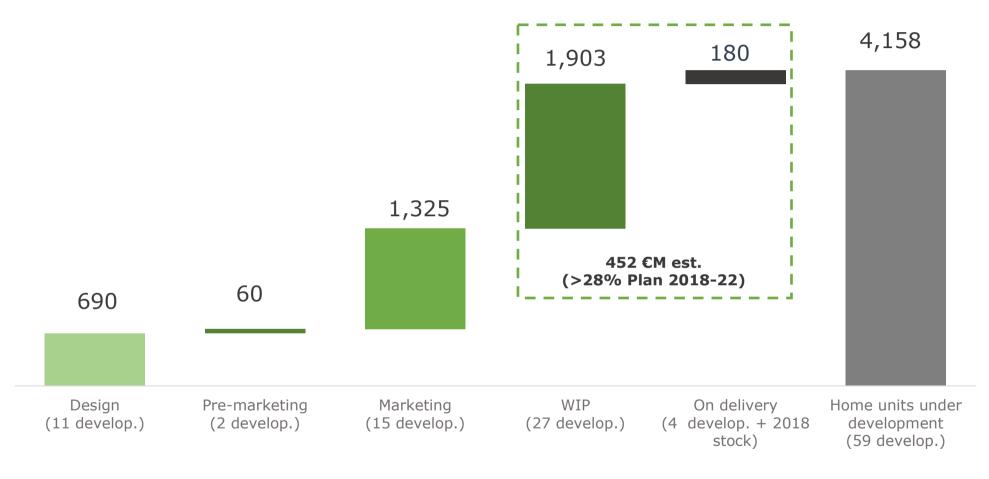


Source: Bank of Spain. % gross family income used for the purchase of housing



~ 2,100 WIP / On delivery home units

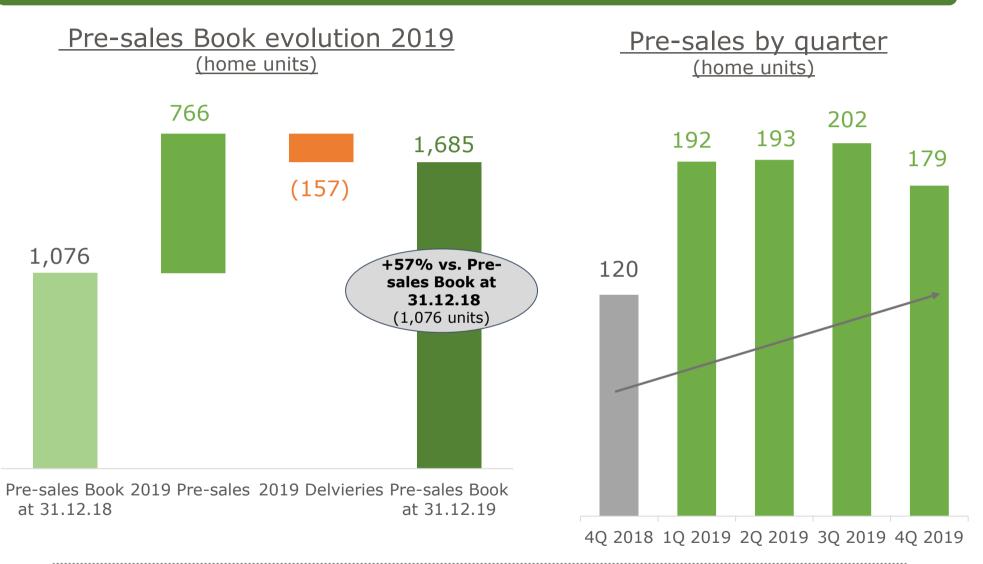
Home units under development by stage at 31.12.19



- 883 new home units on WIP during 2019
- 4,158 Home units under development: 914 €M est. turnover



Pre-sales Book: 334 €M & 1,685 home units



Stable pre-sales levels throughout 2019



2019 Deliveries and 2020-2022 Sales Coverage

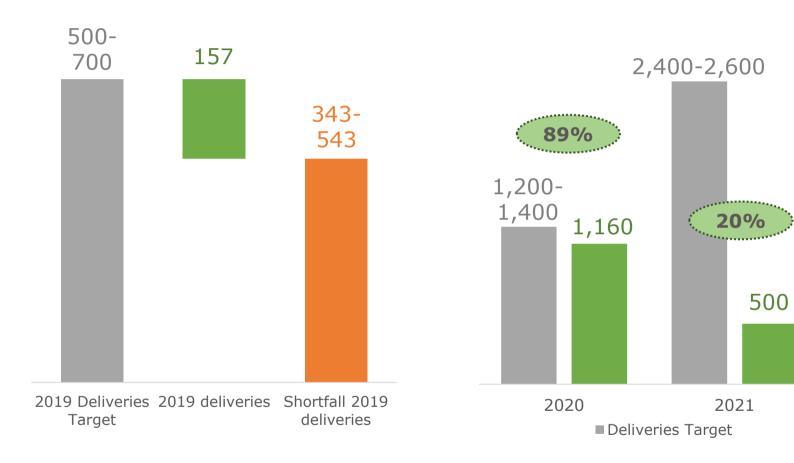
2019 Deliveries (home units)

% Cobertura ventas sobre entregas 2020-2022(1)

2,600-2,800

2022

Pre-sales



• 157 homes delivered during 2019, 343 below the low target range, due to the delay in obtaining FOPs and the entry into force of the new mortgage law



Next developments to be delivered

Construction progress at 31.12.19

On Delivery	Location	Home units	2019 Deliveries	On Delivery
2018 Stock	Madrid/Barcelona/Corredor del Henares	38	37	1
Casares Golf Fase 1	Málaga (Casares)	29	28	1
Quabit Style	Corredor del Henares (Guadalajara)	64	57	7
Aguas Vivas Fase 2.1	Corredor del Henares (Guadalajara)	130	19	111
Las Suertes Fase 1	Corredor del Henares (Guadalajara)	76	16	60
Total		337	157	180

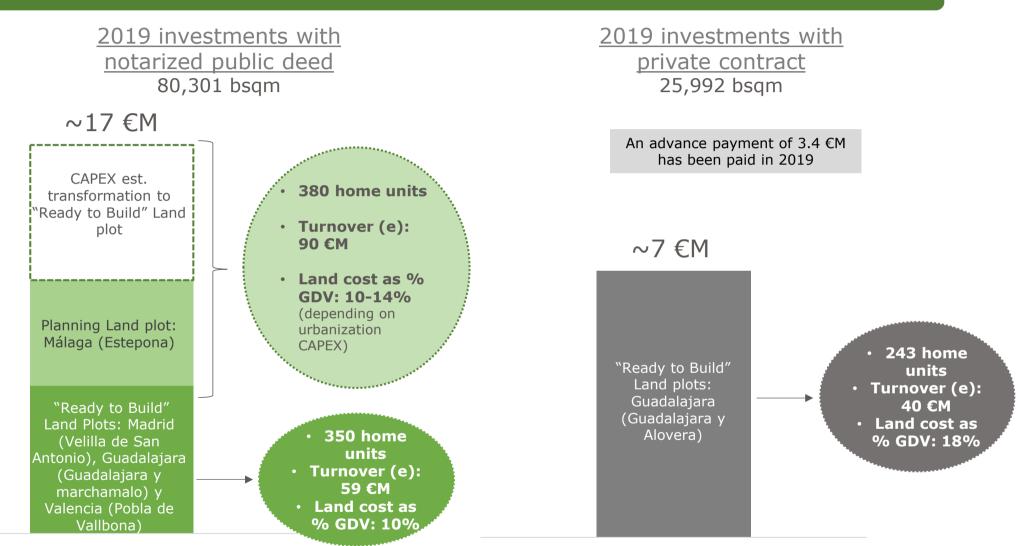
Pending FCC ⁽¹⁾ &/or FOP ⁽²⁾	Location	Home units	Construction Progress ⁽³⁾	FCC
Torrejón de Velasco Fase 1	Madrid (Torrejón de Velasco)	51	100%	Aug-19
Casares Golf Fase 2	Málaga (Casares)	29	100%	Oct-19
Torrejón de Velasco Fase 2	Madrid (Torrejón de Velasco)	45	100%	Oct-19
Hacienda de la Torre Fase 1	Málaga (Málaga)	50	100%	Oct-19
Quabit Altair	Málaga (Málaga)	32	100%	Oct-19
Casares Golf Fase 3	Málaga (Casares)	29	100%	Nov-19
Aguas Vivas Fase 2.2	Corredor del Henares (Guadalajara)	66	100%	Dec-19
Hacienda de la Torre Fase 2	Málaga (Málaga)	20	100%	Dec-19
Riverside Fase 1	Málaga (Benahavis)	42	100%	Dec-19
Quabit Collection Fase 1	Zaragoza	24	100%	Dec-19
Riverside Fase 2	Málaga (Benahavis)	33	92%	
Hacienda de la Torre Fase 3	Málaga (Málaga)	40	85%	
Los Pedregales 1	Málaga (Estepona)	63	85%	
Quabit Collection Fase 2	Zaragoza	12	84%	
El Lagar	Málaga (Mijas)	79	75%	
Style 2	Corredor del Henares (Guadalajara)	38	58%	
XXI	Corredor del Henares (Guadalajara)	86	48%	
Total		739		

⁽¹⁾ FCC: Final Construction Certificate. (2) FOP: First Occupancy Permit. (3) Construction Progress %: construction progress over expected Final Construction Certificate date. 11

4 LAND PORTFOLIO & LAND MANAGEMENT



Selective & cautious 2019 land investments

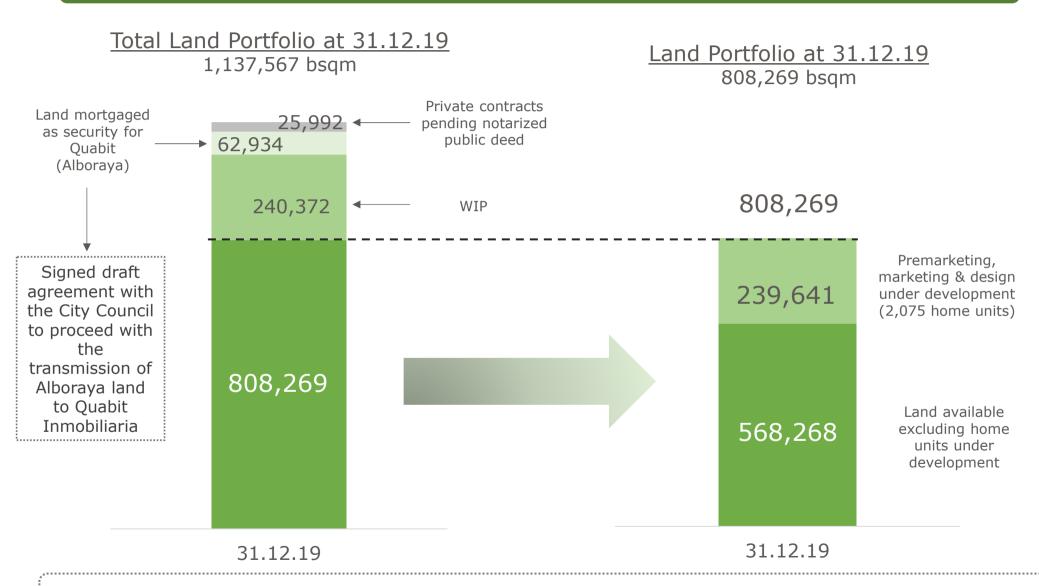


 Additionally, Quabit has bought a building to be refurbished in Guadalajara (60 home units, 10 €M estimated turnover and estimated margin> 20%)

4 LAND PORTFOLIO & LAND MANAGEMENT



Land Portfolio at 31.12.19

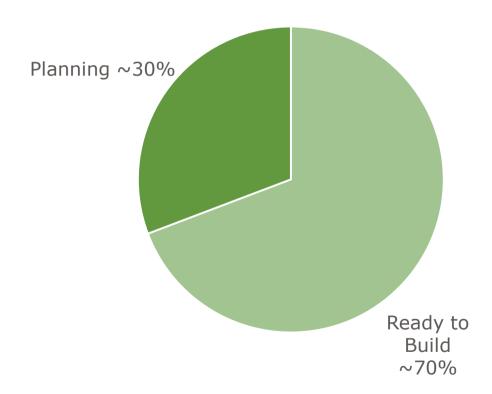


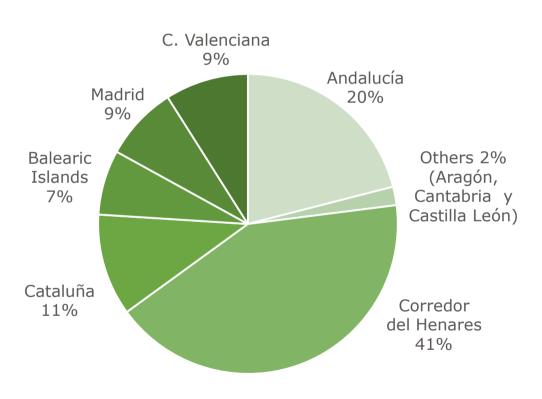
Additionally, Quabit owns a non buildable land portfolio of 5.4 M sqm



Attractive and diversified Land Portfolio

Land Portfolio⁽¹⁾ status at 31.12.19 808,269 bsgm Land Portfolio⁽¹⁾ geographic breakdown at 31.12.19 808,269 bsqm





 The land in planning allows its development to obtain "Ready to Build" Land in very competitive conditions

⁽¹⁾ Does not include 62,934 bsqm of land mortgaged as security for Quabit nor 240,372 bsqm WIP nor 25,992 bsqm of private contracts pending notarized public deed nor 5.4 million sqm non buildable land



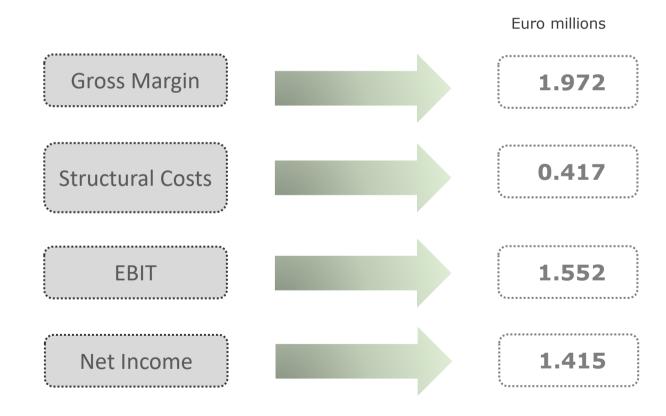
Internalization of construction activity

Since last October 7th, Quabit Construcción (former Rayet Construcción) has been consolidated in the accounts of the Quabit Group



The Order-Book portfolio at 31.12.19 amounts to 55.3 €M

Main magnitudes Quabit Construction (individual accounts, from 07.10 to 31.12.19)




• At a consolidated level 1.381 €M of the gross margin is blocked until the delivery of the home units



Launch of Style Cooperatives

Last October Quabit launched a new business line focused on the management of Real Estate Cooperatives through Style Cooperatives



- <u>Target:</u> manage 500 home units annually within 3 years
- <u>Target customer:</u> medium-high purchasing power
- Management fee: 6-8%





Geographic areas

- North-Madrid (San Sebastián de los Reyes)
- West-Madrid (Boadilla del Monte)
- South-Madrid (Alcorcón, Móstoles y Getafe)
- East-Madrid (Alcalá de Henares, Rivas, Coslada y Torrejón de Ardoz)



Proven experiencie

• Grupo Rayet and the chairman of Quabit have delivered more than 2,500 home units in a cooperative regime

Style Cooperativas Progress

- > 4,000 registered contacts (until 02.15.2020)
- Launched the first recruitment project for a cooperative (Móstoles)



PyG: Like-for-Like operating growth

Thousand Euros	2019	2018	Change	Like-for-Like change
Turnover	45,128	39,676	14%	14% 👚
Adjusted EBITDA	(16,696)	(19,537)	15%	15% 👚
♣ Debt relief + Valuation correction ⁽¹⁾	5,427	(5,769)	193%	
EBITDA	(11,269)	(25,306)	56%	
Financial Results	(5,273)	38,099	(114%)	
Earnings before tax	(18,019)	12,593	(243%)	6% 👚
Net Income	(9,231)	6,779	(236%)	6%
Attributable to the Parent Company	(9,139)	6,815	(234%)	6%
Attributable to Minority Interests	(92)	(36)	(156%)	

- Turnover increase (+14%) due to high price deliveries (Las Lomas: 9 houses in Boadilla del Monte, Madrid: 11 €M)
 - Like-for-Like growth at EBITDA and Net Income level

⁽¹⁾ Adjusted for the debt write-off recorded (2019: 0.5 €M vs. 2018: 10.2 €M), changes in operating provisions (2019: +4.9 €M vs. 2018: -16 €M) and capitalization of tax credits (2019: 8.5 €M vs. 2018: -5.8 €M)



Balance Sheet: debt increase due to higher inventories

Thousand Euros	31.12.19	31.12.18	Change
Non-Current Assets	94,183	73,349	28%
Current Assets	637,775	507,427	26%
Inventories	551,580	426,525	29%
Others	60,795	56,782	11%
Cash & Other liquid assets	25,400	24,120	5%
Total Assets	731,958	580,776	26%
Equity	285,874	295,818	(3%)
Attributable to the Parent Company	281,071	291,794	(4%)
Attributable to Minority Interests	4,803	4,024	19%
Non-Current Liabilities	29,776	18,218	63%
Financial Debt	13,007	5,945	119%
Others	16,769	12,273	37%
Current Liabilities	416,308	266,740	56%
Financial Debt	311,389	211,749	47%
Others	104,919	54,991	91%
Total Liabilities & Equity	731,958	580,776	26%

Inventories:

 Increase due to investments in Land plots and WIP developments

Cash & Other liquid assets:

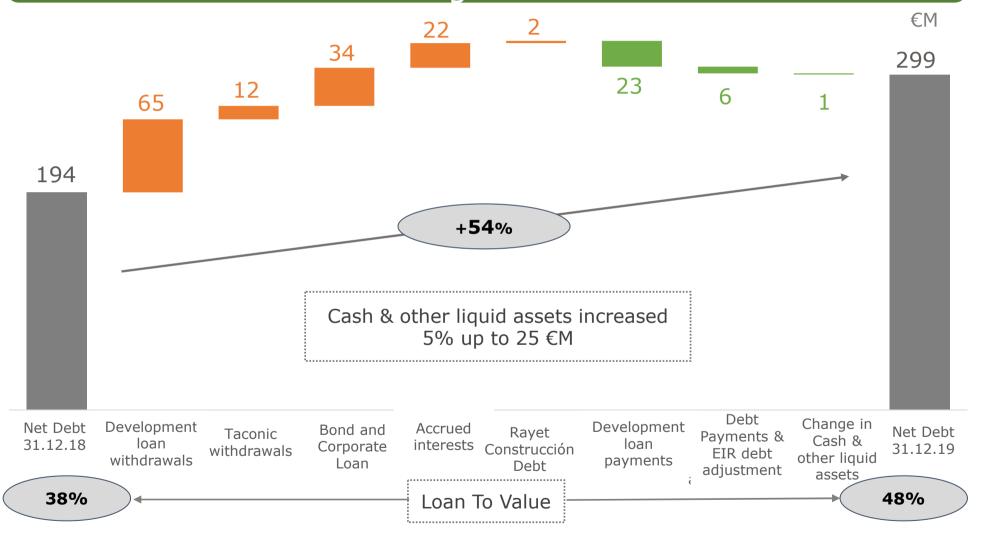
 Without major changes due to new financing transactions

Financial Debt:

 Increase due to investments in Land plots, development loans withdrawals, capitalization of accrued interest and housing deliveries delays



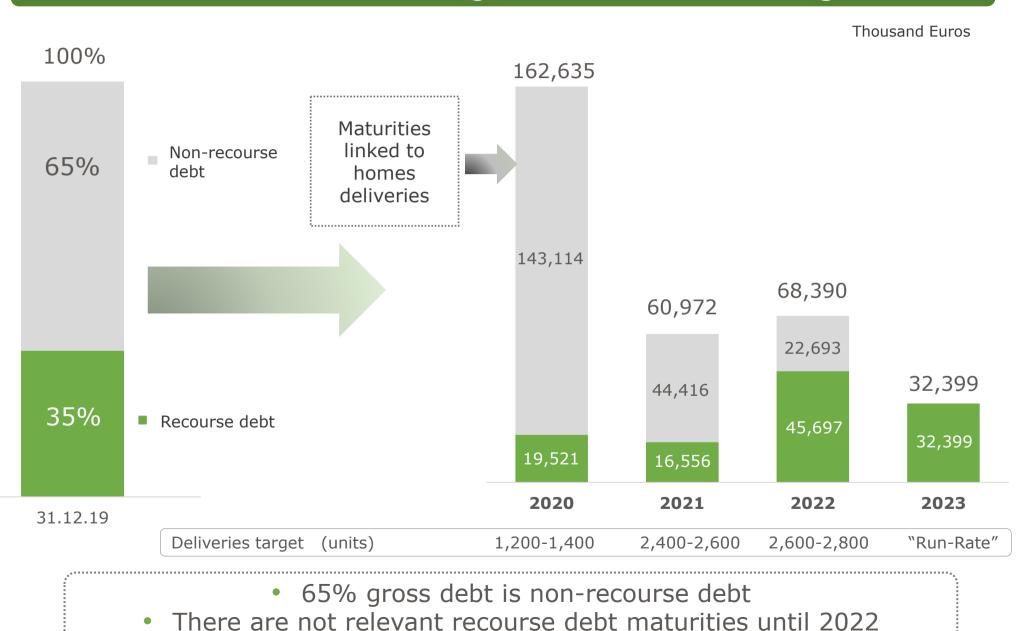
Net Debt: increase due to investment effort and delays in housing deliveries



- 54% net debt increase due to Land&WIP investments & delays in housing deliveries
- LTV will be reduced in 2020 with the beginning of a relevant volume of deliveries



Recourse debt maturities aligned with cash flows generation





2019 Financing Operations

Bond



- Amount:20 M€
- Interest rate: 8.56%⁽¹⁾
- Maturity:2023

Corporate Loan



- Amount: 13.8 €M
- Interest rate: 7.875% (years 1 & 2) 9.375% (years 3 & 4)
- Maturity: 2023

Avenue II extension



- Amount:
 20.3 €M
- Interest rate: 12%
- Maturity:2021

Development Loans⁽²⁾



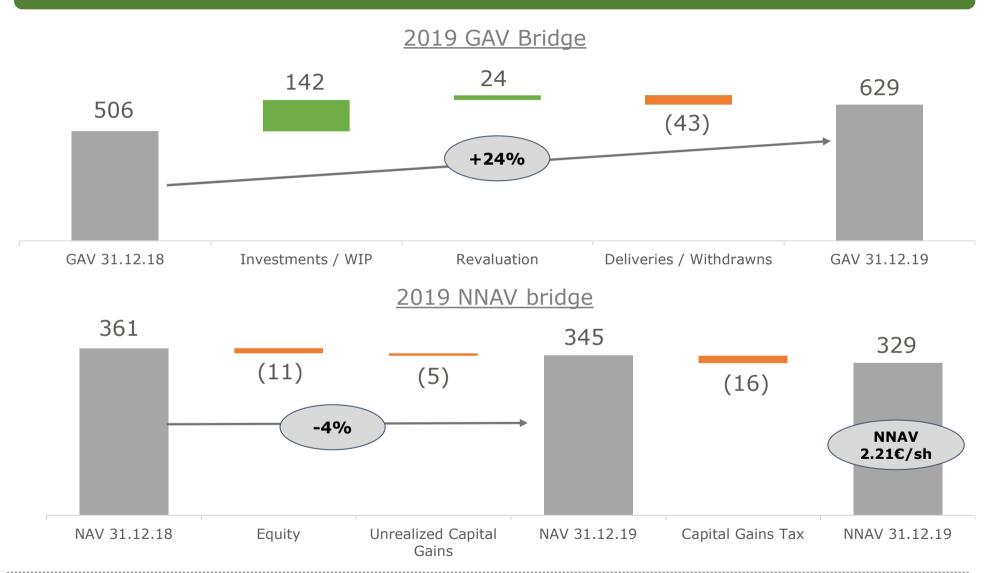
- Total Amount:155 €M
- Withdrawals at 31.12.19: 57 €M
- Average interest rate (total amount): 2.86%

⁽¹⁾ Bond issued at 99% (annual coupon 8.25%).

⁽²⁾ Includes total amount of development credit facilities in force at 31.12.19 (not only the facilities signed during 2019).



Attractive valuation: GAV & NNAV at 31.12.19(1)



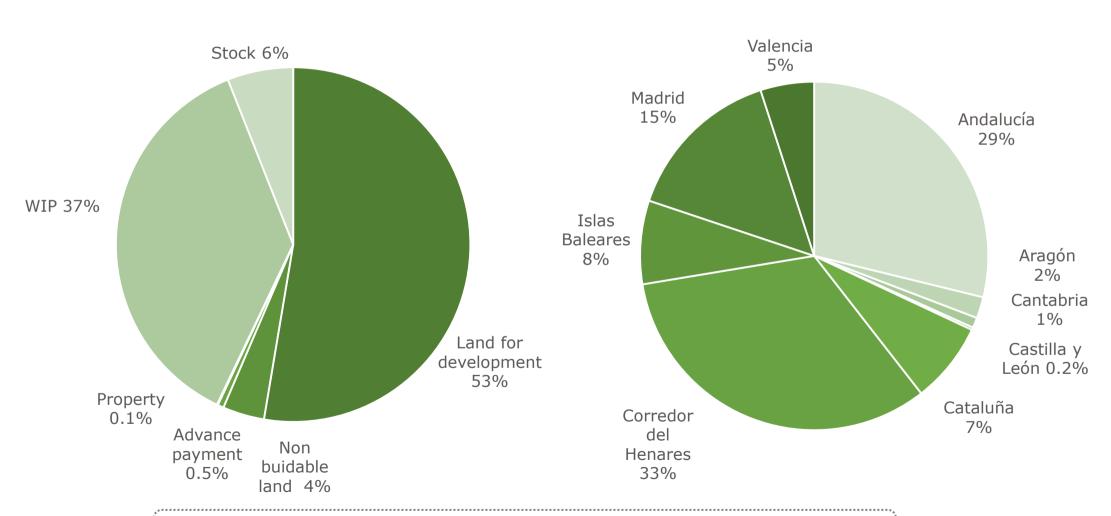
• The stock of Quabit is trading at a discount of more than 55% of its NNAV



GAV breakdown by asset class & by geography



GAV by geography (629 €M) at 31.12.19



Diversified GAV in the main growth areas of Spain



The stock price has an important upside potential

Attractive valuation multiples⁽¹⁾ in terms of P/BV, appreciation to NNAV & appreciation to Target Price

Price / Book Value 0.47x

Potential
Appreciation to
NNAV



Potential Appreciation to Target Price



2 new reference shareholders⁽²⁾

1

Gescooperativo
 S.A.,S.G.I.I.C.
 has acquired a
 3.519%
 (23.09.19)

2

• Inversora de Carso S.A. de C.V. has acquired a 3.006% (24.12.19)

(1) Book Value & NNAV at 31.12.19. Analyst consensus average target Price at 26.02.20 (1.56 €/sh) & stock Price at 26.02.20 (0.906€/sh)

(2) Source: CNMV

9 FINAL REMARKS



Delivery target has not been achieved due to the delay in obtaining First Occupancy Permits and the entry into force of the new mortgage law

Positive outlook for the new housing market (demography, economic growth and employment)

Selective land investments in 2019

Internalization of construction activity

Bet on the Real Estate Cooperative segment

Rethinking the medium-term delivery targets



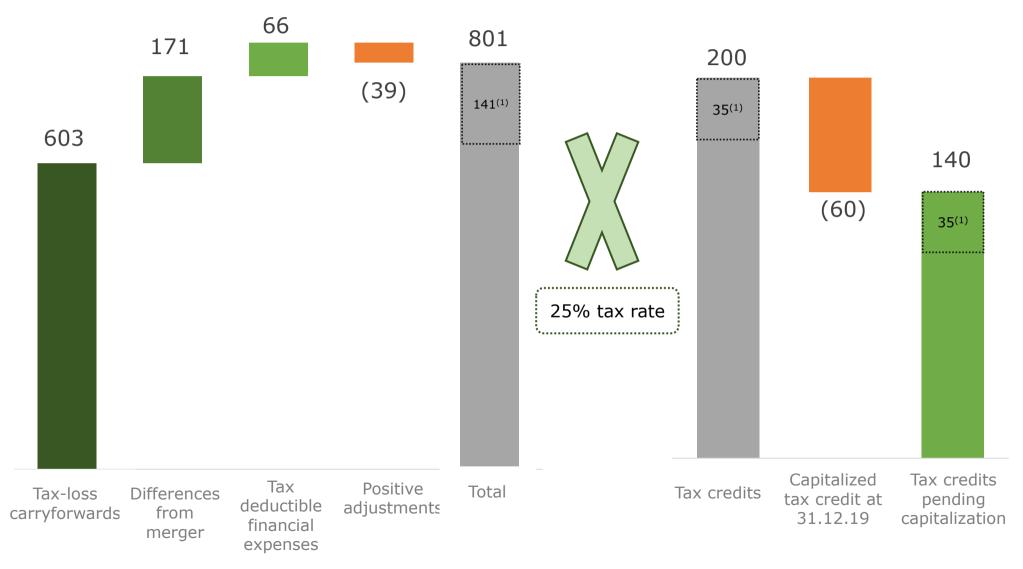
Q&A



ANNEXES



Tax credits



 $^{(1) \ \}text{Administrative contentious with the Public Treasury could reduce by } 141 \ \text{EM the total tax-loss carryforward, thus Quabit Inmobliaria S.A. } \\ \text{tax credits could be reduced by } 35 \ \text{EM the total tax-loss carryforward, thus Quabit Inmobliaria S.A. } \\ \text{tax credits could be reduced by } 35 \ \text{EM the total tax-loss carryforward, thus Quabit Inmobliaria S.A. } \\ \text{tax credits could be reduced by } 35 \ \text{EM the total tax-loss carryforward, thus Quabit Inmobliaria S.A. } \\ \text{tax credits could be reduced by } 35 \ \text{EM the total tax-loss carryforward, thus Quabit Inmobliaria S.A. } \\ \text{tax credits could be reduced by } 35 \ \text{EM the total tax-loss carryforward, thus Quabit Inmobliaria S.A. } \\ \text{tax credits could be reduced by } 35 \ \text{EM the total tax-loss carryforward, thus Quabit Inmobliaria S.A. } \\ \text{tax credits could be reduced by } 35 \ \text{EM the total tax-loss carryforward, thus Quabit Inmobliaria S.A. } \\ \text{tax credits could be reduced by } 35 \ \text{EM the total tax-loss carryforward, thus } \\ \text{tax credits could be reduced by } 35 \ \text{EM the total tax-loss carryforward, thus } \\ \text{tax credits could be reduced by } 35 \ \text{EM the total tax-loss carryforward, thus } \\ \text{tax credits could be reduced by } \\ \text{tax$



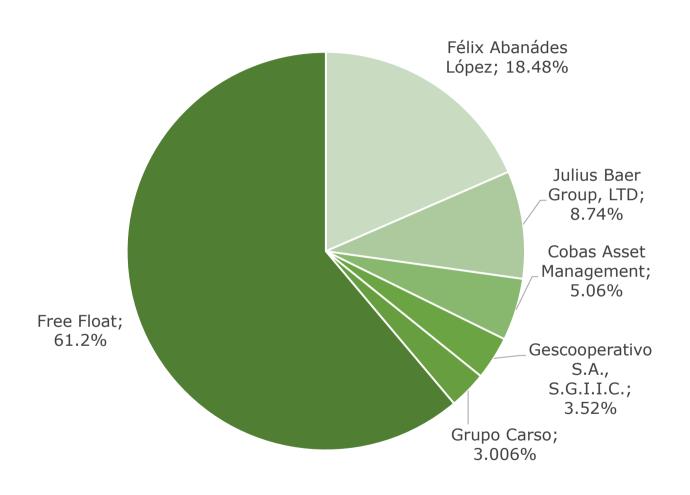
Cash Flow Statement

Thousand Euros			
	2019	2018	Change
Net Cash Flow from operating activities	(71,494)	(84,565)	15%
Inventories	(142,016)	(134,303)	6%
Other cash flow	70,522	49,737	42%
Net Cash Flow from investing activities	(4,657)	(4,110)	(13%)
Net Cash Flow from financing activities	77,996	72,651	7%
Increase / Decrease Cash & Other liquid assets	1,846	(16,024)	112%

- The net cash flow from operating activities are negative as a result of the investment effort (land investments & works in progress)
- The net cash flow of the investment activities correspond to the cash payment for the acquisition of Rayet Construction and plant & equipment investments
- The net cash flow of financing activities reflect the effect of development loans withdrawals and new financing operations



Shareholders at 26.02.20



- Félix Abánades (Chairman and CEO) is the largest shareholder with 18.5%⁽¹⁾
- 4 large Institutional Investors (Julius Baer, Cobas AM, Gescooperativo & Grupo Carso) with high prestige owns 20%
- Attractive free-float

Source: CNMV

(1) Félix Abánades owns additional 1.8% through financial instruments (0.99% Incentive Plan to be exercised in 2023 & 0.84% REPO to be exercised on 2022)



c/ Poeta Joan Maragall, 1 - pl. 16 Madrid 28020. Spain Tel. +34 91 436 48 98

Web: www.grupoquabit.com Las News de Quabit: www.quabit.es