MEDIASET españa.



















9M 2021 Results Presentation

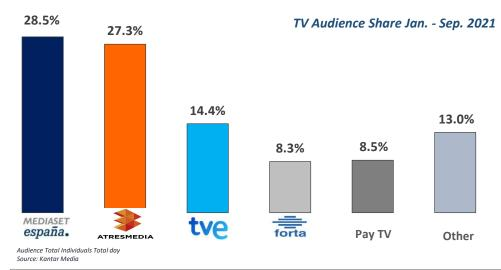
(January - September)

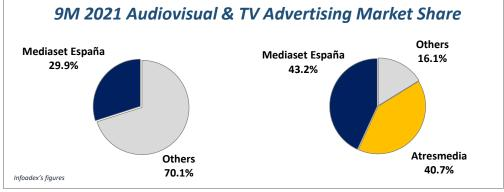
Madrid, October 27th 2021

HIGHLIGHTS: 9M 2021 RESULTS

MEDIASETESpaña.

6.6 10.5 6.6 13.8 0.1 1.6
0.1 1.6
5%
2.9 5.0
3%
3.2 10.6
33
33
9.8 51.4



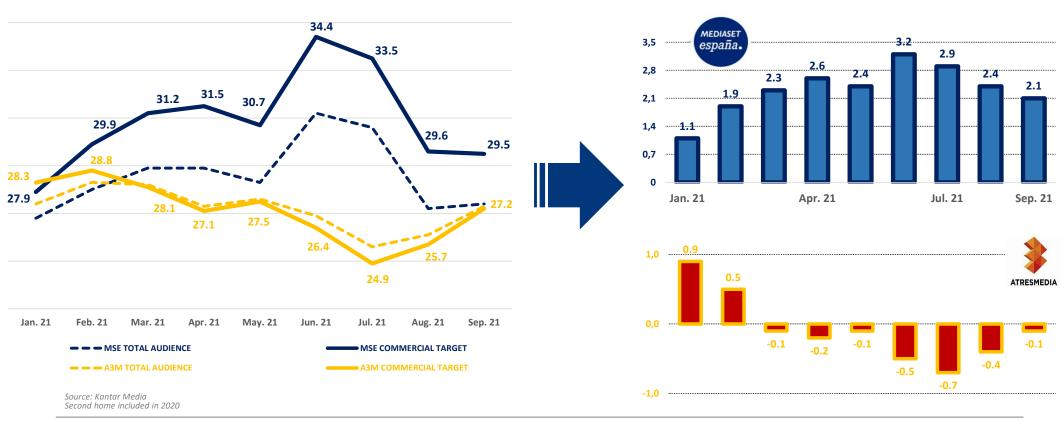


BUSINESS PERFORMANCE 9M 21

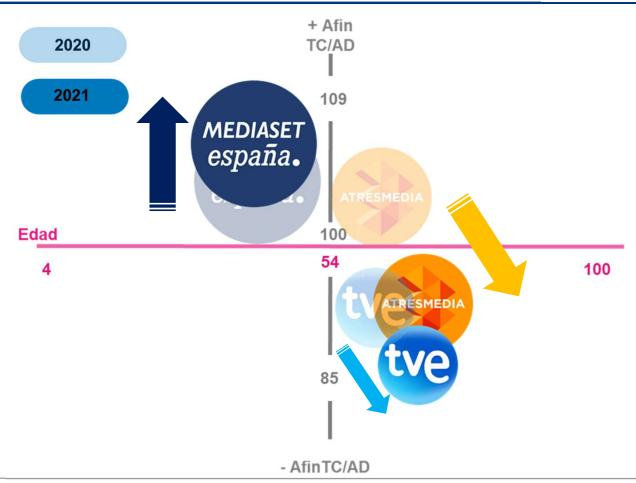
MEDIASET españa.

Audience share & Commercial Target conversion

Positive/Negative conversion points



Strong positioning

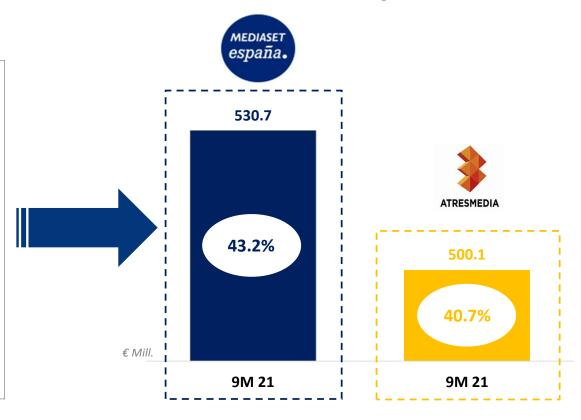


Source: Kantar Media Jan.-Sep. 21 vs Jan.-Sep. 20

Commercial KPI's 9M 21

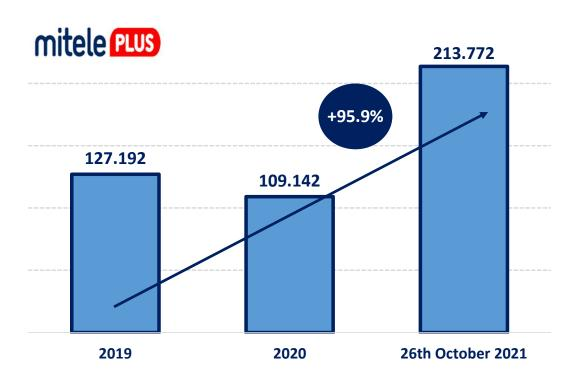
Gross TV Advertising Revenues 9M 21

	Q3 21	9M 21
Audience	28.5%	28.5%
Var%	-0.2%	-0.1%
Seconds	8.1%	17.2%
GRP'S 20	-3.2%	9.7%
C/GRP 20	4.7%	5.4%



Source: Infoadex

BUSINESS PERFORMANCE 9M 21





mitele PLUS



AContra +, a new channel specialised in cinema with more than 240 movies and Dizi, an 8 Turkish fiction exclusive section



€ Mill.

9M 19

(*) Advertising revenues, subscription fees & other digital revenues included

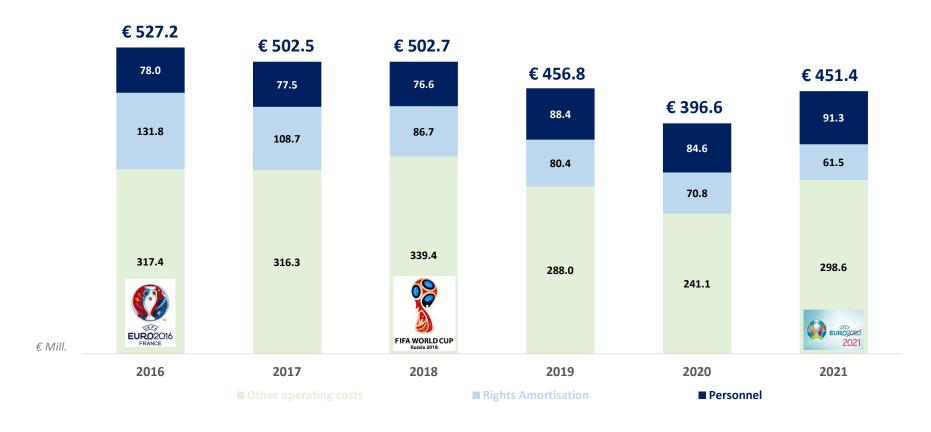
9M 20

Results Presentation – 9M 2021

6

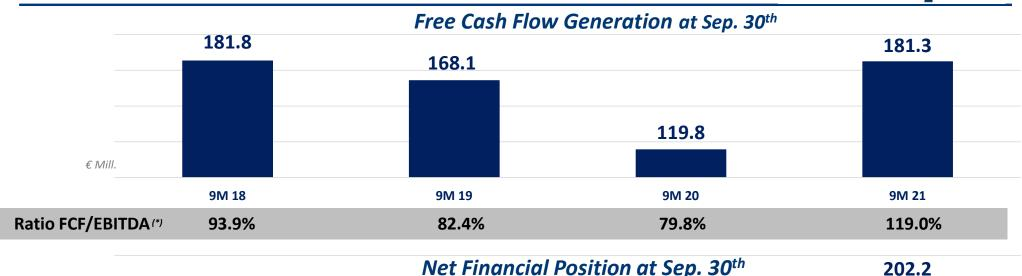
9M 21

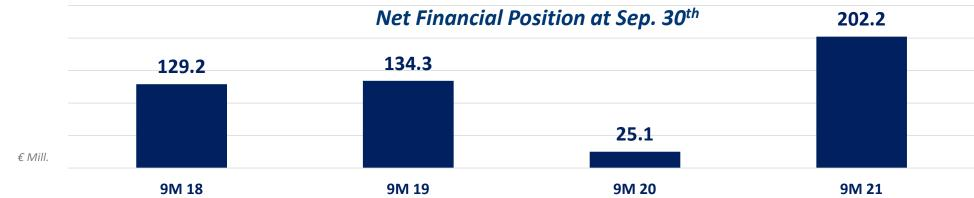
OpEx Breakdown: A normalized post covid cost base



FINANCIAL REVIEW 9M 21

MEDIASETESpaña.





(*) In 2020 and 2021 the ratio is positively affected by lower investment in content due to pandemic. Figures expected to move towards normalization in future quarters

MEDIASET españa.



One on the few Spanish companies positioned in the Europe's Climate Leaders 2021 ranking (*)



Voluntary offsetting of Scope 1 and 2 residual emissions by financing projects aimed at reducing GHG emissions & reinforcing carbon sink





Only Spanish media Group with covid-19 Aenor certification which guaranties employees and providers safety







Social Welfare

Content distribution on gender equality, diversity, environment / climate change & welfare management.
Free distribution of advertising space to NGOs. Social awareness campaigns

(*) Source Financial Times: Both listed and non listed companies included

- 1 Leading in profitability, audience share and advertising market share
- **2** The highest ever digital revenues and Mitele subscribers
- **3** Cost flexibility, adapted to advertising market conditions
- 4 Maintain strong financial position for taking investment opportunities

Appendix

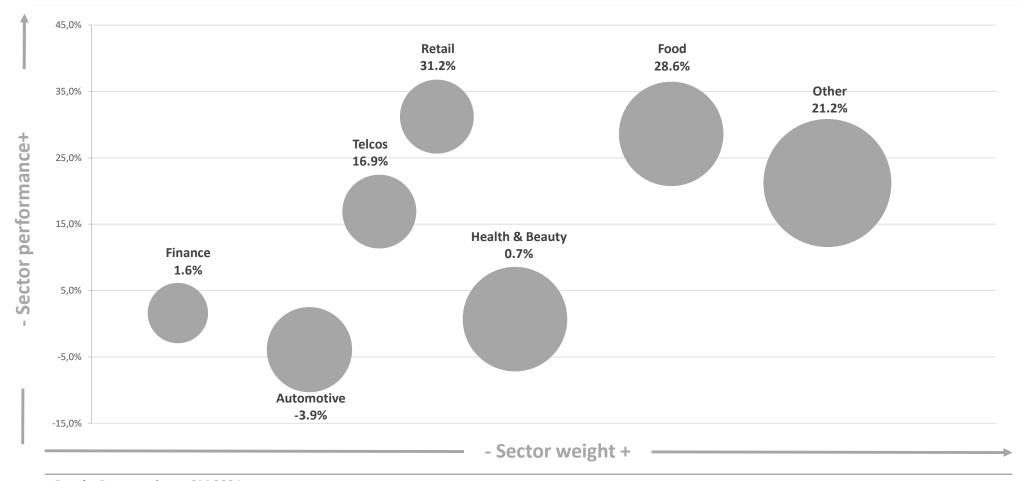
Madrid, October 27th 2021

EUR mil.	9M 21	9M 20	Var (%)
Gross Advertising Revenues	574.5	488.3	17.7%
Mediaset España´s Media	557.4	478.9	16.4%
Third Party Media	17.1	9.4	81.3%
Commission	(26.2)	(18.1)	44.4%
Net advertising revenues	548.4	470.2	16.6%
Other revenues	55.4	76.4	(27.5%)
Total Net Revenues	603.8	546.6	10.5%
Rights Amortisation	(61.5)	(70.8)	(13.1%)
Personnel	(91.3)	(84.6)	7.9%
Other operating costs	(298.6)	(241.1)	23.8%
Total Costs	(451.4)	(396.6)	13.8%
EBITDA	152.4	150.1	1.6%
EBITDA Margin	25.2%	27.5%	

EUR mil.	9M 21	9M 20	Var (%)
EBITDA	152.4	150.1	1.6%
EBITDA Margin	25.2%	27.5%	
Other amortisations. provisions	(6.1)	(11.1)	(44.7%)
Amortisation PPA	(6.7)	(6.1)	9.8%
EBIT	139.6	132.9	5.0%
EBIT Margin	23.1%	24.3%	
Equity Cons. Results and Depr. Fin. Assets	2.4	1.9	26.3%
Financial results	2.7	(0.4)	-
Pre-tax Profit	144.7	134.4	7.7%
Income taxes	(29.2)	(29.5)	(1.1%)
Minority interests	(1.3)	(1.7)	(19.9%)
Net Profit	114.2	103.2	10.6%

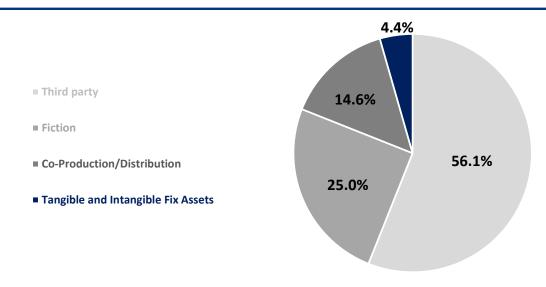
Advertising Revenues by TV Sector – 9M 2021

MEDIASETESpaña.



CAPEX Allocation

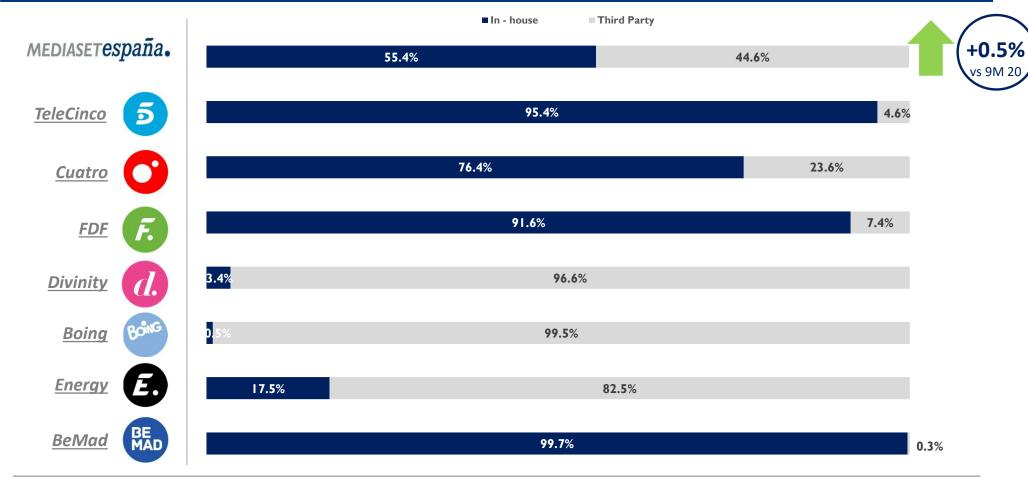
MEDIASETespaña.



mill. EUR	9M 21	9M 20	Var (%)	9M 19
Third party	49.2	54.7	(10.2%)	80.8
Fiction	21.9	21.6	1.4%	42.5
Co-Production/Distribution	12.8	4.3	196.9%	21.0
Tangible and Intangible Fix Assets	3.9	4.0	(2.9%)	7.3
Total Capex	87.7	84.6	3.6%	151.5

Increasing weight of In-house contents

MEDIASETespaña.



Balance Sheet - I

MEDIASETespaña.

mill. EUR	Sep. 21	Dec. 20	Dec. 2019
Tangible assets	1,026.6	887.3	758.0
Financial	813.3	662.0	520.2
Non Financial	213.3	225.3	237.8
Audiovisual rights and Pre-payments	151.7	129.4	170.8
Third parties	68.7	63.6	83.3
Fiction	51.6	44.7	58.5
Co-production / Distribution	31.3	21.0	29.0
Deferred tax assets	55.3	79.2	70.0
TOTAL NON-CURRENT ASSETS	1,233.5	1,095.8	998.8
Current assets	204.1	302.9	293.5
Financial investments and cash	253.2	326.0	130.9
TOTAL CURRENT ASSETS	457.3	628.9	424.4
TOTAL ASSETS	1,690.8	1,724.7	1,423.1

Balance Sheet - II

MEDIASETespaña.

EUR mil.	Sep. 21	Dec. 20	Dec. 19
Shareholders`equity	1,251.2	1,111.9	915.8
Non-current provisions	11.4	12.6	11.1
Deferred tax liabilities	56.9	49.6	38.5
Non-current financial liabilities	50.5	202.5	31.8
Financial liabilities	113.3	108.7	154.7
TOTAL NON-CURRENT LIABILITIES	232.0	373.4	236.1
Current payables	207.0	238.3	270.4
Current financial liabilities	0.5	1.1	0.9
TOTAL CURRENT LIABILITIES	207.5	239.4	271.3
TOTAL LIABILITIES	1,690.8	1,724.7	1,423.1

EUR mill.	9M 21	9M 20	Var. € million	Sep. 19
Initial cash position	123.2	(30.2)	153.4	165.5
Operating free cash flow	181.3	119.8	61.5	168.1
Operating cash flow	200.2	191.7	8.5	269.6
Net Investments (rights & other)	(87.7)	(84.6)	(3.1)	(151.5)
Change in working capital	68.8	12.7	56.1	50.0
Change in Equity	(1.3)	2.1	(3.4)	0.2
Financial investments/disinvestments	(105.7)	(66.7)	(39.0)	(6.7)
Dividends received	6.9	2.5	4.5	1.7
Dividend payments	(1.5)	(1.2)	(0.3)	(100.0)
Own stock purchase	(0.7)	(1.1)	0.4	(94.6)
Net Cash Change	79.0	55.3	23.7	(31.2)
Final net cash position	202.2	25.1	177.1	134.3

MEDIASET españa.





















Mario Sacedo - Loreto Antón - Sarah Moon

Ctra. de Fuencarral a Alcobendas, 4 - 28049 Madrid T+34 91 396 67 83

E: inversores@mediaset.es

Statements contained in this document. particularly the ones regarding any Mediaset España possible or assumed future performance are or may be forward looking statements and in this respect they involve some risks and uncertainties.

Mediaset España actual results and developments may differ materially from the ones expressed or implied by the above statements depending on a variety of factors.

Any reference to past performance of Mediaset España shall not be taken as an indication of future performance.

The content of this document is not and shall not be considered as an offer document or an offer or solicitation to subscribe for buy or sell any stock.

The shares of Mediaset España may not be offered or sold in the United States of America except pursuant to an effective registration statement under the U.S. Securities Act of 1933 as amended or pursuant to a valid exemption from registration.