

Disclaimer



This document and any related conference call or webcast (including any related Q&A session) has been prepared by ACS, Actividades de Construcción y Servicios, S.A. (hereinafter "ACS" or "the Company", and in conjunction with its subsidiaries the "ACS Group") exclusively for been used during the presentation of the Capital Markets Day. The Company does not assume any liability for the content of this document or any related call or webcast if used for any different purpose.

The present document may contain forward-looking statements, opinions and information (hereinafter, the "Statements") relating to the ACS Group (hereinafter, the "Company" or "ACS").

These Statements may include financial forecasts and estimates or statements regarding plans, objectives and expectations regarding matters, such as the customer base and its evolution, growth of the different business lines and of the global business, market share, possible acquisitions, divestitures or other transactions, the outcome of recently completed transactions, including its environmental, social and governance commitments and targets. The Statements can be identified, in certain cases, through the use of words such as "target", "forecast", "expectation", "anticipation", "purpose", "belief" "may", "will", "would", "could", "plan", "project" or similar expressions or variations of such expressions.

In any case, these Statements do not intend to be exhaustive, nor have been verified by third parties or audited, therefore, ACS's opinions and aspirations with respect to future events should be considered indicative, provisional and only for illustrative purposes. For this reason, these Statements do not represent, by their own nature, any guarantee of future fulfilment or profitability, and are subject to risks and uncertainties that could cause the final developments and results to materially differ from those expressed or implied by such Statements. These risks and uncertainties include those identified in the documents containing more comprehensive information filed by ACS with the different supervisory authorities of the securities markets in which its shares or other subsidiaries' shares are listed and, in particular, the Spanish National Securities Market Commission (CNMV) and the Federal Financial Supervisory Authority Bafin.

Except as required by applicable law, ACS does not assume any obligation to publicly update the Statements to adapt them to events or circumstances taking place after the date hereof, including changes in the ACS's Group business, changes in its business development strategy or any other circumstances.

This document and any related conference call or webcast (including any related Q&A session) may contain summarised, non-audited or non-IFRS financial information (including information referred to as "organic" and "underlying"). Therefore, should not be considered a substitute for audited financial information presented in accordance with IFRS. The Company's non-IFRS financial measures may differ from similarly titled measures used by other companies. In addition, there are material limitations associated with the use of non-IFRS financial measures since they exclude significant expenses and income that are recorded in the Company's financial statements. Information related to Alternative Performance Measures (APM) used in this presentation will be included in ACS's condensed consolidated interim financial statements and consolidated interim management report for the six-month period ended June 30, 2024, which will be submitted to the CNMV.

Neither this document nor any related conference call or webcast (including any related Q&A session) nor any of their contents constitute an offer to purchase, sale or exchange any security, a solicitation of any offer to purchase, sale or exchange any security, or a recommendation or advice regarding any security, or a solicitation for any vote or approval in any other jurisdiction.

This document and any related conference call or webcast (including any related Q&A session) may include data or references to data provided by third parties. Neither ACS, nor any of its administrators, directors or employees, either explicitly or implicitly, guarantees that these contents are exact, accurate, comprehensive or complete, nor are they obliged to keep them updated, nor to correct them in the case that any deficiency, error or omission were to be detected. Moreover, in reproducing these contents by any means, ACS may introduce any changes it deems suitable, may omit partially or completely any of the elements of this document, and in case of any deviation between such a version and this one, ACS assumes no liability for any discrepancy.

Global leader in greenfield infrastructure development and long-term operations







Long and successful track record of investing in diversified critical infrastructure

€108bn

Total project investments

(historical)

16.9%

Equity IRR since 2010

€45bn

Debt raised over last 10 years

Focused on growth and value creation across the value chain

Development

~65% bid/hit rate

Construction

23.3x
work done
/equity

0&M

€3.6bnO&M backlog

Divestment

~2.2x
exit value
/equity



From current assets, all core infrastructure

Strong international and well-diversified portfolio of assets

Asset portfolio today, #

97 Assets



Road



Facilities



Rail



Digital



Mobility



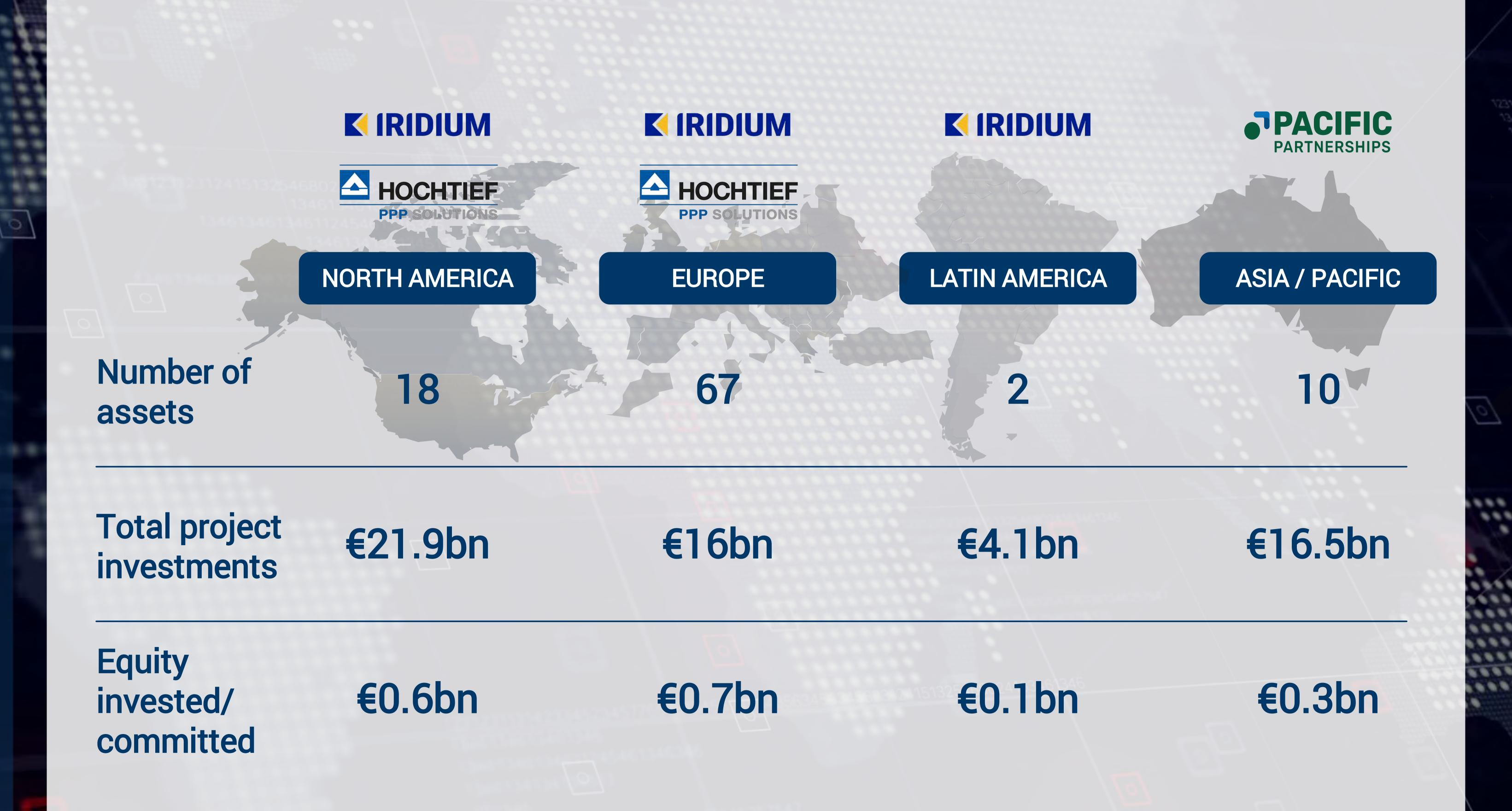
Energy



Fair Value (Core Infra)







Core Infrastructure | Core segments such as transportation and healthcare remain solid growth avenues, with high yields & de-risked pipeline globally

Existing spending gap in infrastructure globally, which unlocks opportunities for private investment

Europe

North America

Australia







Infrastructure investment gap

>\$5,000bn

Over the next 10 years

Solid investment opportunities identified in our core infrastructure pipeline

De-risking our business model through collaborative model contracts

Illustrative examples:

> Managed lanes

Georgia's Major Mobility Invest. Program (SR400, I-285 Top End) I-24 Nashville, Tennessee I-495 Virginia

> Social / BHE

Manchester Univ. Student Victoria Health Pipeline

> Other

Denver Airport Conrac and APM Haweswater Aqueduct Res. Prog.

2030 ambition

SELECTED €33bn

EQUITY €1.2-1.8bn

EQUITY VALUE 2030e €3-4bn

Focus on strengthening our position on core segments investing in new growth vectors to develop the next generation infrastructure

Core Next generation infrastructure infrastructure Other: Critical minerals, Transport and **Energy Transition** Digital & Tech Sustainable Mobility industrial assets semiconductors Equity €0.36 bn Early stage €1.2-1.8 bn €1-2 bn €1-1.5 bn investments 2024-30 ACS Equity €3-5 bn €2-3 bn >€1 bn Early stage €3-4 bn *Value 2030*

We are best-positioned to be at the forefront of these new growth vectors, leveraging the Group's specialized knowledge in these asset classes

Digital & Tech



Already #1 in Data Centers in the U.S. (e.g., Meta Data Center) **Energy Transition**




Significant role in Australia's transition to Net Zero (e.g., largest battery energy storage in Southern Hemisphere)

Sustainable Mobility



Collaboration with Transportation Authority to increase transit access in San Francisco through personal transit mobility

Other: Critical minerals, semiconductors



Established leader in critical mineral, diversifying its portfolio to new critical minerals (e.g., lithium)

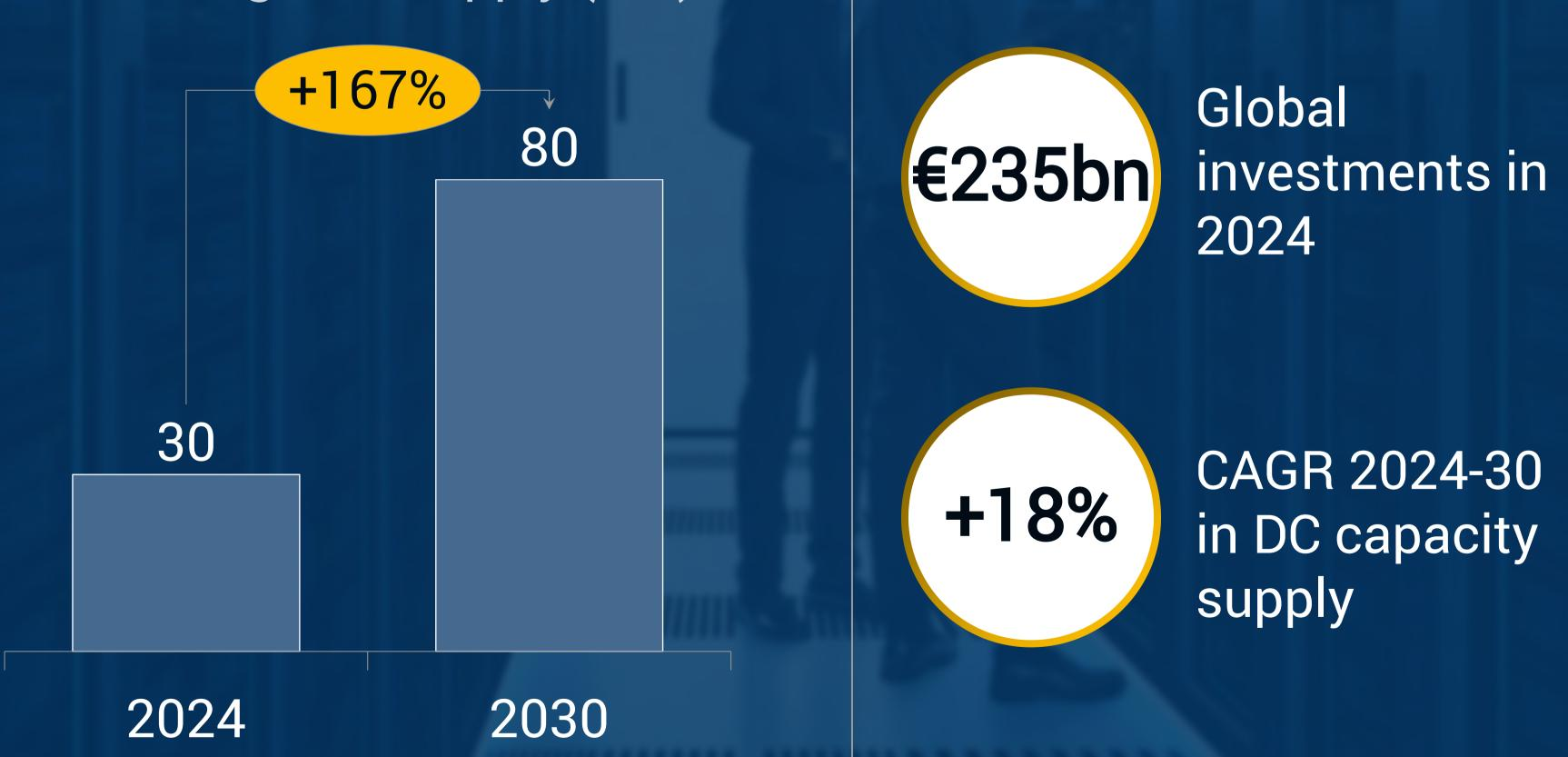
Digital & Tech | Development, construction and operation of Data Centers



Why Data Centers?

Increasing global demand for cloud services and Al solutions, as data center global supply surges to 80GW by 2030 across the world

Data Center global supply (GW)



ACS Infra strategy

- Leverage ACS's footprint and expertise,
 Turner already leading in Data Center
 construction
- Provide end-to-end solutions, expanding towards design and O&M and Edge computing infrastructure
- M&A bolt-on acquisitions, improving engineering capabilities

Alcalá de Henares

- 50MW IRIDIUM
- 2026 operating

HOCHTIEF - Palladio framework hochtief

- 5-15 DCs
- 2-4MW each

2030 ambition

SELECTED PIPELINE ≠39bn (3GW)

TARGET €6-12bn INVESTMENT (0.5-1GW)

EQUITY INVESTMENT €1-2bn

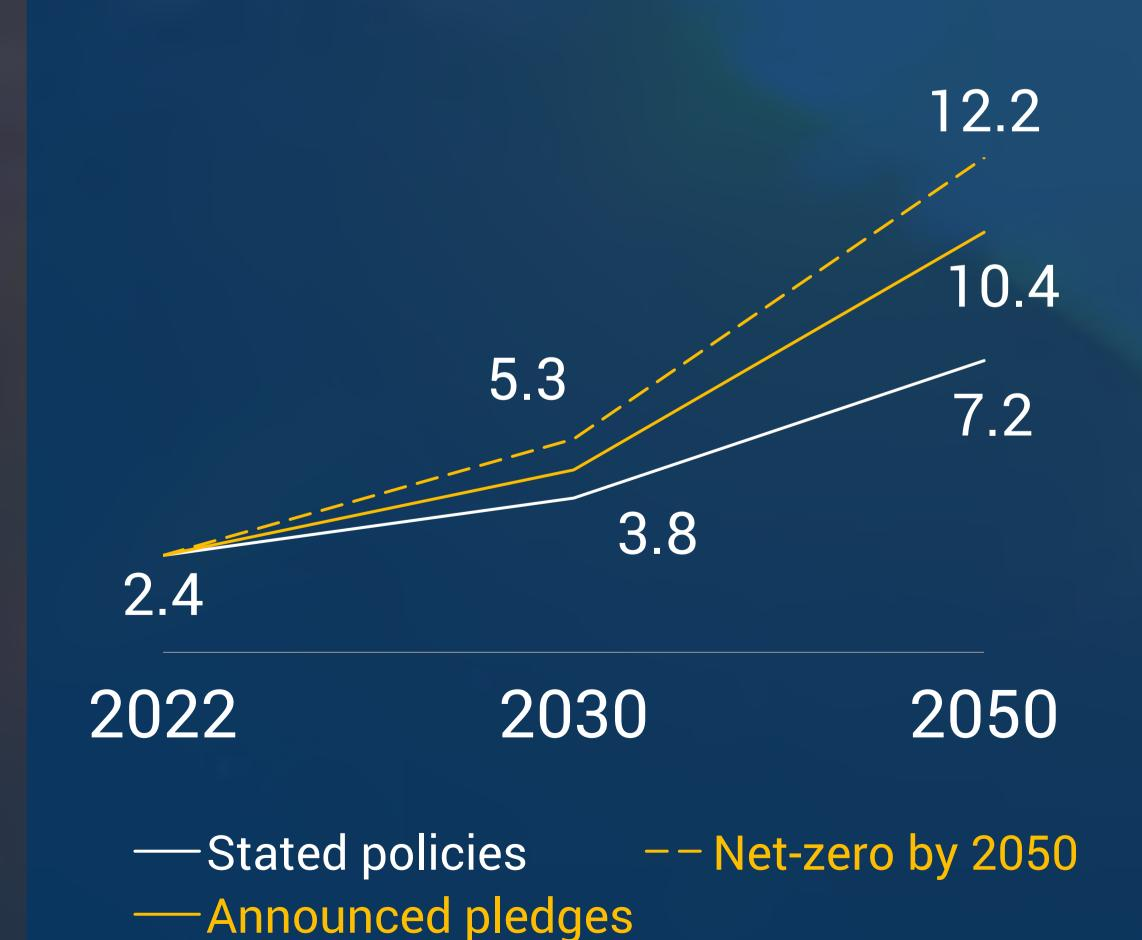
EQUITY VALUE 2030e €3-5bn

Energy Transition – Renewables | We are pursuing strategic opportunities in the renewable energy and storage sector through Pacific Partnerships

Why Renewables?

Vast investment required in Renewable energy given the ambitious targets set for the upcoming years

Renewable capacity worldwide TW







ACS Infra strategy

- Pacific Partnerships Energy as an independent power producer
- Shift into a developer integrated approach to provide certainty of delivery of projects
- Leverage CIMIC local expertise and relationships
- Scale the portfolio using seed assets and exclusivity over future pipeline

2030 ambition

SELECTED	€35bn
PIPELINE	(25GW)
TARGET	€5-7bn
INVESTMENT	(3-5GW)



€1-1.5bn

EQUITY VALUE 2030e

€2-3bn

Energy Transition – Green H2 | Green H2 growth vector as key enabler for global ambitions

Why Clean Hydrogen?

Clean H₂ as a leading energy vector for net zero commitments

~700 €bn

Green H₂
2050 market

Applicable to a wide variety of sectors



Fertilizers



Transportation



Steel



Heating and power

ACS strategy

ACS is well-positioned to invest, develop and produce Clean H₂ given our global presence and strong group synergies

- Develop a GH₂ portfolio, leveraging our presence in largest H2 production regions
- - Serve key import countries partnering with local off-takers
- 03
- Invest in prime projects in most competitive regions

Strengthen GH2 process design & engineering capabilities

2030 ambition

SELECTED PIPELINE 5GW

TARGET CAPACITY 2-3GW


Decision to invest subject to

- Off-take guarantee
- Technology maturity
- Solid BP with subsidies
- Competitive PPA

Sustainable Mobility | Creating new mobility solutions for the cities of tomorrow

Why Sustainable Mobility?

Supporting our cities in an increasingly urban world





4.4

5.2

By 2035:



Global market for new mobility



Production share of BEV



Citizen mobility budget spent on new modes

ACS strategy

Investing in mobility solutions that are core business-adjacent

Skyports

Global leader in Advanced Air Mobility

ROFO for investment & construction



100% electric Personal Rapid Transit Expanding construction & investment pipeline



EV charging opportunity

- ► AC: 150 stations in execution, 650 under dev.
- JV Deutschlandnetz (DC): first large network

2030 ambition

SELECTED PIPELINE

~€4.4bn

TARGET INVESTMENT

>€2.6bn

EQUITY INVESTMENT

€0.36bn

EQUITY VALUE 2030e

>€1bn



High growth industry: \$9B currently, \$80B 2040

Advanced Air Mobility market leader: 10-year exclusive vertiport developer & operator in Dubai. First fully integrated vertiport in Paris, and other 2 test beds in Singapore and California

Technology agnostic: able to host aircraft from different OEMs

ACS' investment:

- 50% controlling interest
- RoFO for construction and investment
- Synergies between Drone services and ACS' construction, mining and asset mgmt. businesses

Sustainable Mobility | ACS is investing in sustainable mobility through two high-tech companies which will generate infrastructure opportunities (II/II)



3LYDW/YS

Glydways' Personal Rapid Transit concept:

- Electric, autonomous, on-demand, on dedicated lanes (with no interim stops)
- Personal private car experience
- High capacity but with significant CapEx and OpEx savings

Industry leader in a rapidly emerging industry

- Awarded 2 projects in 2023 worth \$1.2bn
- Robust pipeline of 40 opportunities (21 USA)

ACS's modest investment providing:

- 1) Opportunities for investment and construction in their pipeline
 - East Contra Costa (with Flatiron)
 - Atlanta Airport Pilot (bidding with ACS Infra & Flatiron)
- 2) Entry point into autonomous vehicle industry

Critical Minerals | Enabling future technologies through key materials

Why Critical Minerals?

Wide variety of key materials

Lithium

Vanadium

Nickel

Cobalt

Lithium is game changer for electric vehicle batteries

- 5x Lithium demand growth by 2030
- >120 Battery projects in EU and US under development
- +25% CAGR for EV batteries in next 5 years

ACS strategy

Participate as equity investors and lead the EPCm of lithium-related projects

Leveraging on deep ACS Group expertise

SEDGMAN Turner

Strong project pipeline across lithium extraction, processing and refining

Several selective lithium mine, extraction and processing plants

SEDGMAN





2030 ambition

PRODUCTION ~70
Li kt/year

Example – Project in EU

PRODUCTION ~24
Li kt/year

EBITDA >€600mn

STATUS Final phase

Key takeaways

Infrastructure -Greenfields



Successful and profitable investment strategy with an equity IRR of 16.9% since 2010 and ~2.2x exit value / equity



Large opportunity in our core segment given our robust and de-risked pipeline, across a diversified portfolio of assets (managed lanes, BHE, social...)



Solid value creation to be unlocked across our new growth vectors, where we will continue to apply our investment strategy, leveraging on the expertise across the ACS Group

