ATRESMEDIA

H1 14 Results

July 24, 2014

www.atresmediacorporacion.com



H1 14 Highlights

- → According to external sources, Total Ad market increased by +2.7% yoy in H1 14. TV was up by +5.7% and Radio +3.1%
- → Atresmedia Television's audience reached 28.8% in H1 14, 0.4pp better yoy despite managing 3 channels less as of May 6th and not holding the FIFA World Cup rights
- ➔ Atresmedia Television's accumulated market share was 43%
- → Atresmedia Television's revenue growth moved in line with the market (+5.0%). Radio (+6.7%) outperformed it once again
- → Atresmedia's Net Revenue totalled €451 mill
- → OPEX stood at €390 mill
- → EBITDA of €60 mill (+52% yoy) and Net Income of €38 mill (+30% yoy)
- → Total net debt ended at €124 mill (€61 mill less than Dec 2013)
- ➔ The Spanish Government, following a Supreme Court's ruling, forced the closure of 9 DTT channels in FTA

H1 14 Financial Summary

1

Advertising market in Spain

- → Total Ad market up by 2.7% yoy at H1 14
- \rightarrow TV clearly outperformed the market (+5.7%) while Radio was in line (+3.1%)
- \rightarrow TV: the best performer in Q2 14 (+8.0%)

Media	Q2 14 yoy	H1 14 yoy
TV	+8.0%	+5.7%
Radio	+5.7%	+3.1%
Newspapers	-4.1%	-3.7%
Magazines	+4.5%	-2.9%
Sunday suppl.	-8.8%	-10.6%
Outdoor	+2.9%	+0.4%
Internet	+5.9%	+4.7%
Cinema	-3.2%	+12.9%
Total	+4.7%	+2.7%

Source: Infoadex

Atresmedia: Consolidated results

H1 14 Results in € mill: P&L

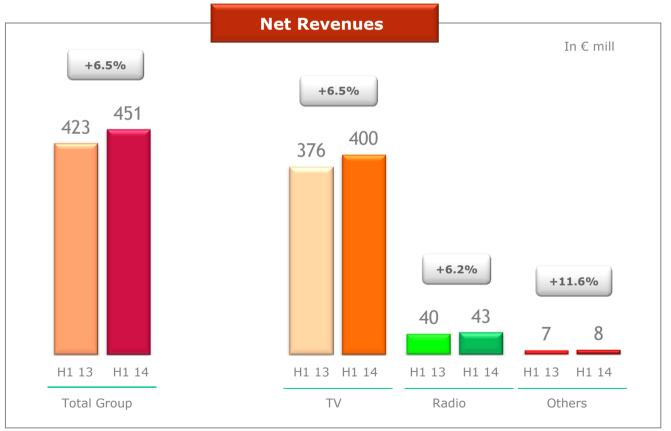
	H1 14	H1 13	YoY
Net Revenues	450.7	423.0	+6.5%
OPEX	390.5	383.5	+1.8%
EBITDA	60.2	39.5	+52.4%
EBITDA Margin	13.4%	9.3%	
EBIT	52.0	30.8	+69.1%
EBIT Margin	11.5%	7.3%	
Net profit	37.8	29.1	+29.9%
Net profit Margin	<i>8.4%</i>	6.9%	

Source: Atresmedia's financial statements



Atresmedia: Net revenues by segment

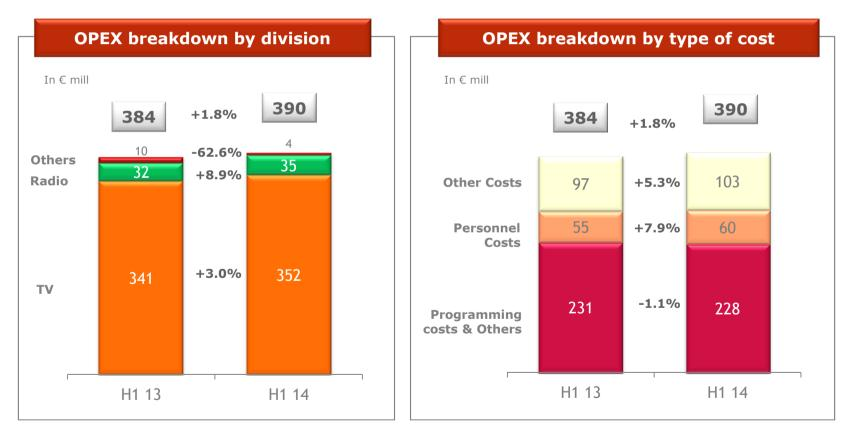
- → Total Net Revenues stood at €451 million, +6.5% yoy
- → Net TV revenues of \in 400 million (+6.5%)
- → Radio revenues reached €43 mill (+6.2% yoy)
- → "Others" revenue increased by +11.6% yoy up to €8 mill



Source: Atresmedia's financial statements

Atresmedia: OPEX

- → Total OPEX of €390 mill, +1.8% vs H1 13
- → By division, Radio was affected by the launch of Melodía FM
- ➔ By concept, programming costs partially offset the increase in nonrecurring personnel costs and overheads (variable costs, mainly)

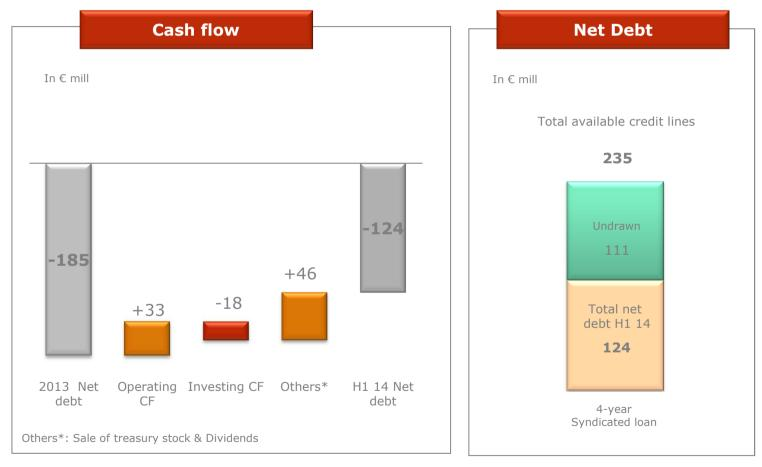


Source: Atresmedia's financial statements

H1 14 Results

Atresmedia: Cash flow & Debt position

→ Total net debt reached €124 million (€-61mill vs Dec 2013)



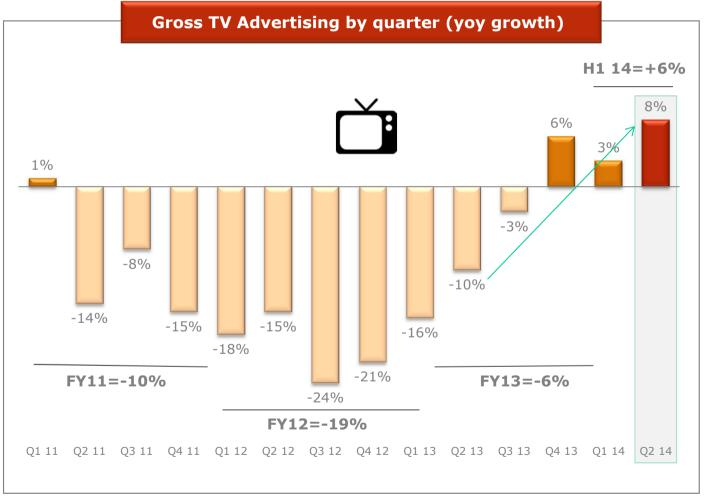
Source: Atresmedia's financial statements

Source: Atresmedia's financial statements



TV Advertising market

→ H1 14 (+6% yoy): Positive trend continues

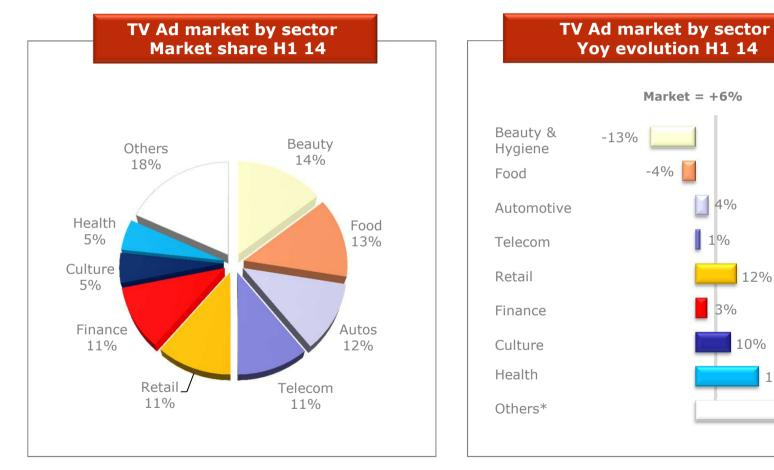


Source: Infoadex.

H1 14 Results

TV Advertising market by sector

→ Positive performance at every sector with the exception of Beauty & Food



Source: Internal estimates

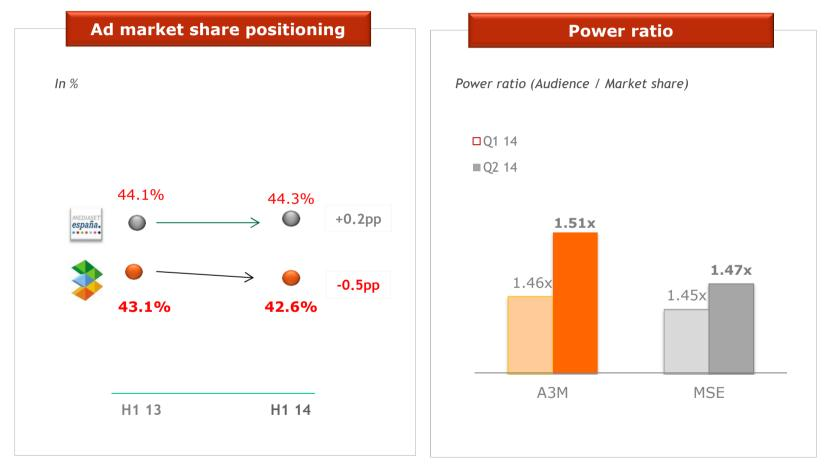
*Others: Beverages, Leisure & sports, energy,....

49%

18%

Atresmedia market positioning

- → Stable market share despite losing three channels in Q2 14
- → Atresmedia: Fewer channels but with the highest power ratio



Source: Infoadex

H1 14 Results

H1 14 Results in € mill: P&L

	H1 14	H1 13	YoY
Total Net Reven	ues 400.3	375.9	+6.5%
OPEX	351.9	341.4	+3.0%
EBITDA EBITDA Margin	48.4 12.1%	34.5 9.2%	+40.3%
EBIT EBIT Margin	41.6 10.4%	27.4 7.3%	+51.9%

Source: Atresmedia `s financial statements

Atresmedia Television

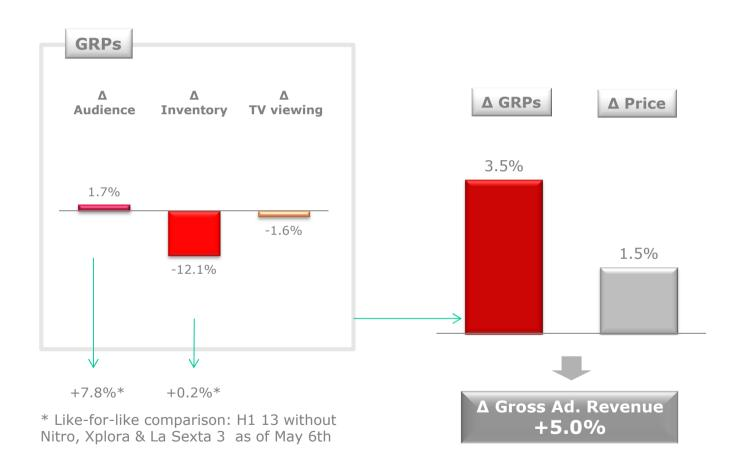
H1 14 Results in € mill: Revenues breakdown

	H1 14	H1 13	ΥοΥ
Gross Ad. sales	397.9	379.0	+5.0%
Net Ad. sales	381.8	361.0	+5.8%
Other net revenues	18.4	15.0	+23.0%
Total Net Revenues	400.3	375.9	+6.5%

Source: Atresmedia's financial statements

Atresmedia Television: Ad revenues breakdown in H1 14

H1 14 Key factors



Source: Atresmedia 's internal estimates

H1 14 Results



Atresmedia Television

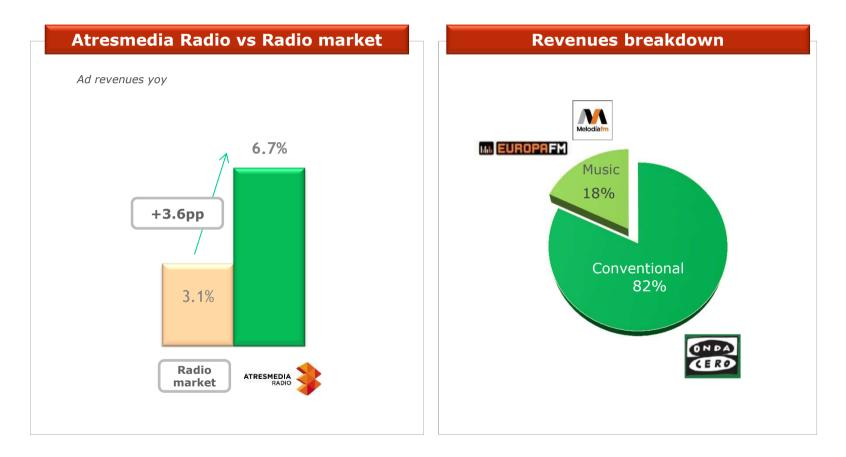
H1 14 Results in € mill: OPEX breakdown

	H1 14	H1 13	YoY
Programming Costs &Others	222.6	218.6	+1.8%
Personnel Costs	33.5	31.4	+6.7%
Other Costs	95.7	91.5	+4.7%
Total OPEX	351.9	341.5	+3.0%

Source: Atresmedia's financial statements

Atresmedia Radio

→ Atresmedia Radio, +4 pp better than the market in H1 14



Source: Infoadex



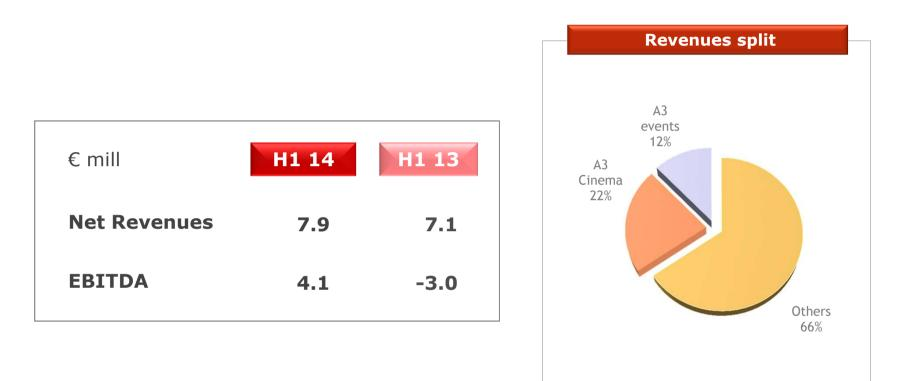
H1 14 Results in € mill: P&L

	H1 14	H1 13	YoY
Net Revenues	42.5	40.0	+6.2%
OPEX	34.8	32.0	+8.9%
EBITDA EBITDA Margin	7.7 18.0%	8.0 20.0%	-4.4%
EBIT EBIT Margin	6.7 15.8%	6.6 16.6%	+1.5%

Source: Atresmedia's financial statements

Atresmedia: Others Division

Financials



Source: Antena 3's financial statements

Contribution to consolidated group

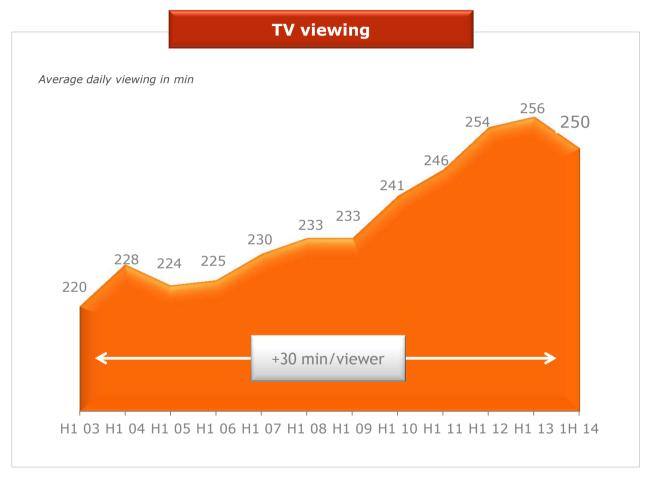
Mainly represents the business lines: Atresmedia Cine, Atresmedia Eventos, Others (Digital, Música Aparte,...).

H1 14 Business Summary

2

TV viewing

→ TV viewing remains at a very high level

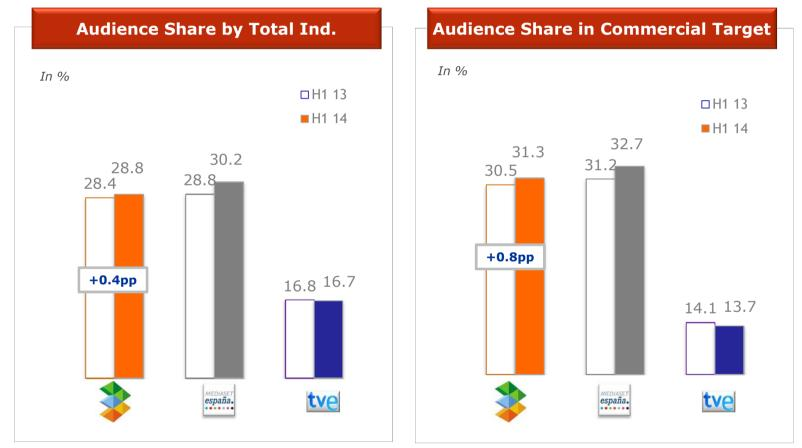


Source: Kantar Media



TV audience shares: By groups

➔ Higher audience share yoy despite operating with three channels less as of May 6th and the negative impact of FIFA World Cup audience



Source: Kantar Media

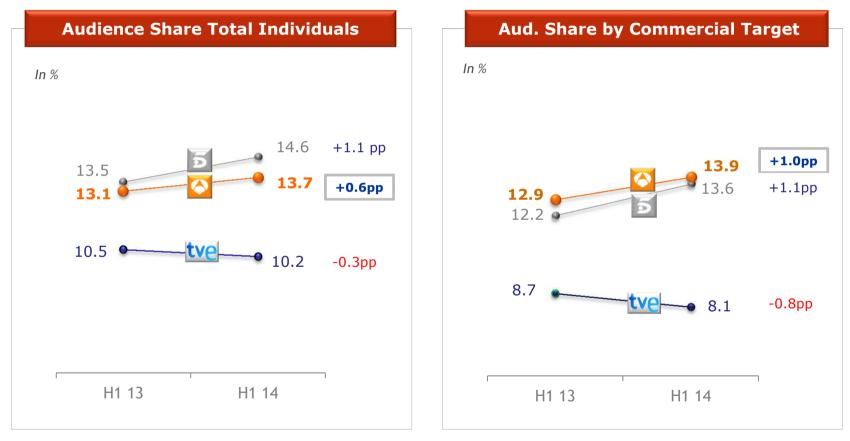
Audience share 24h; Total Individuals: 4+

Source: Kantar Media Commercial Target:16-54 yrs, > 10,000 inhabitants



TV audience shares: Core channels

- → Antena 3 grew yoy both in Total Individuals and Commercial Target
- → Antena 3 leads in Commercial Target



Source: Kantar Media

Audience share 24h; Total Individuals: 4+

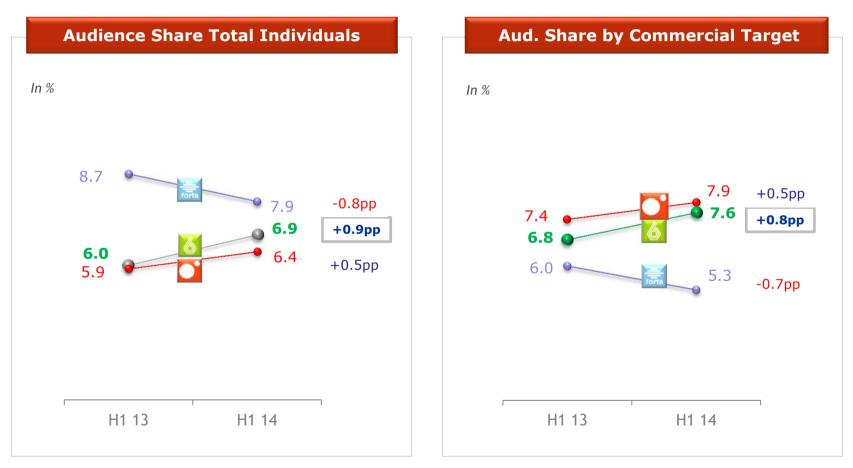
Source: Kantar Media

Commercial Target: 16-54 yrs, > 10,000 inhabitants



TV audience shares: Secondary channels

→ La Sexta: the highest growth in audiences among the secondary channels



Source: Kantar Media

Audience share 24h; Total Individuals: 4+

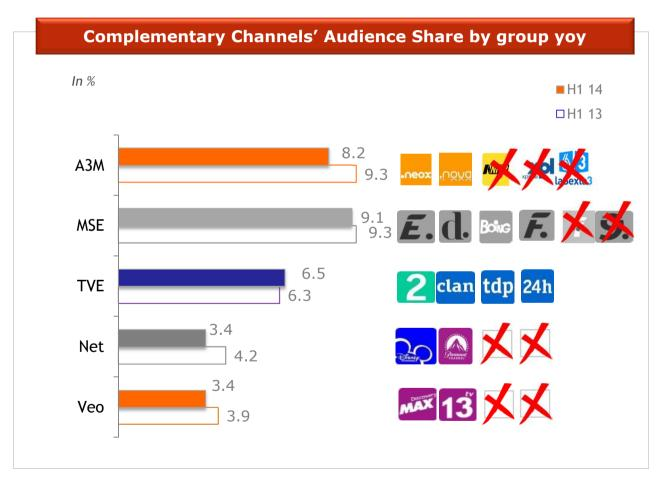
Commercial Target:16-54 yrs, > 10,000 inhabitants



Source: Kantar Media

TV audience shares

 Atresmedia`s complementary channels affected in a higher extent by the closure of the channels




Source: Kantar Media Audience share 24h; Total Individuals: 4+

H1 14 Results

Television Industry: Legal issues around DTT channels

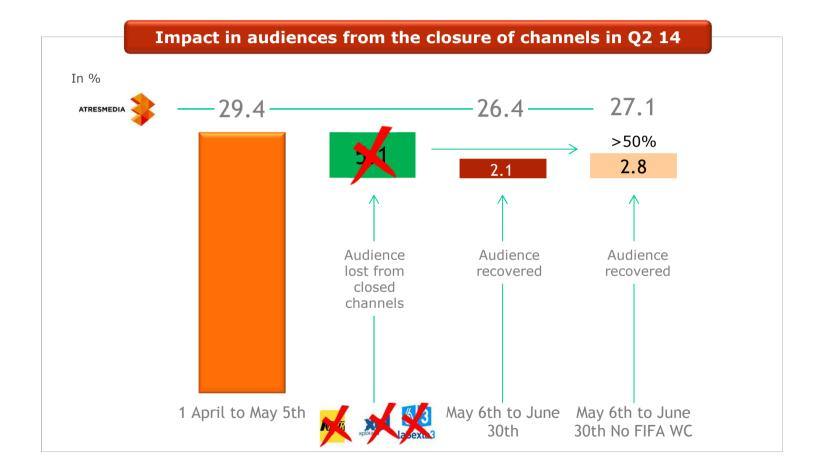
Despite the fact that, in May 6th, the industry was obliged to close down 9 channels of which three, the most successful ones, were owned by Atresmedia...



- (x%): Audiences at jan-april 14 (Total Ind, 4+)
- * Channel leased to Gol T until Dec 2015

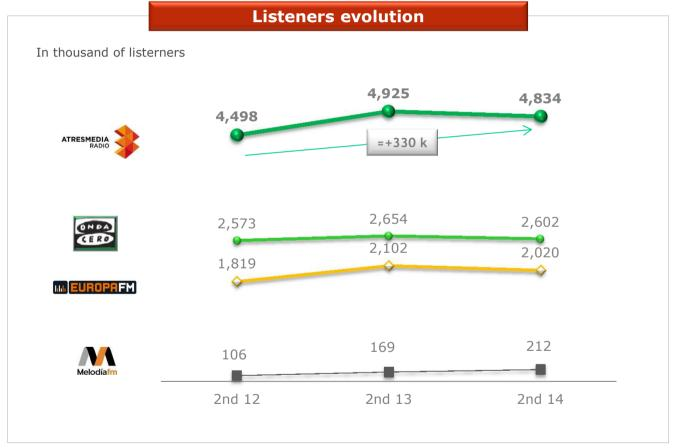
Television Industry: Impact in audiences

→ ...more than 50% of the lost audience by Atresmedia has been recovered



Atresmedia Radio

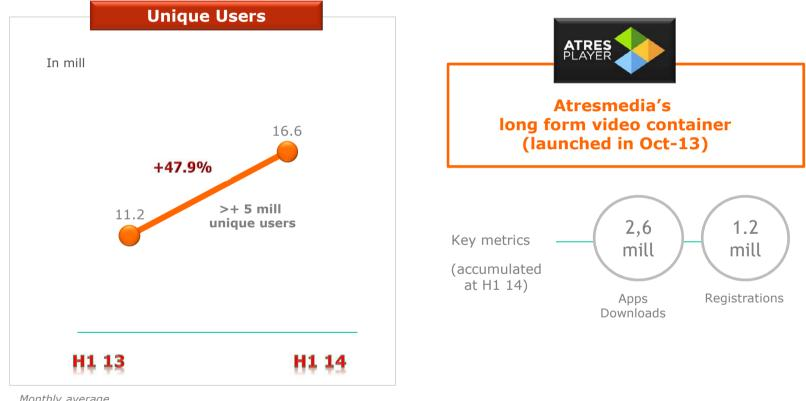
- → Atresmedia Radio, consolidates 4.8 million listeners
- → Onda Cero & Europa FM grow steadily survey after survey
- ➔ Melodía FM growing at a sound pace



Source: EGM Surveys Monday to Friday (.000) (Moving average). *Atresmedia Radio includes Onda Cero, Europa FM and Melodía FM

Atresmedia Digital

- Monthly unique users increased by 48% up to 16.6 mill in H1 14 **→**
- Atresplayer, the new content container, takes off →



Monthly average

Source: Nielsen Market Intelligence/Adobe Analytics

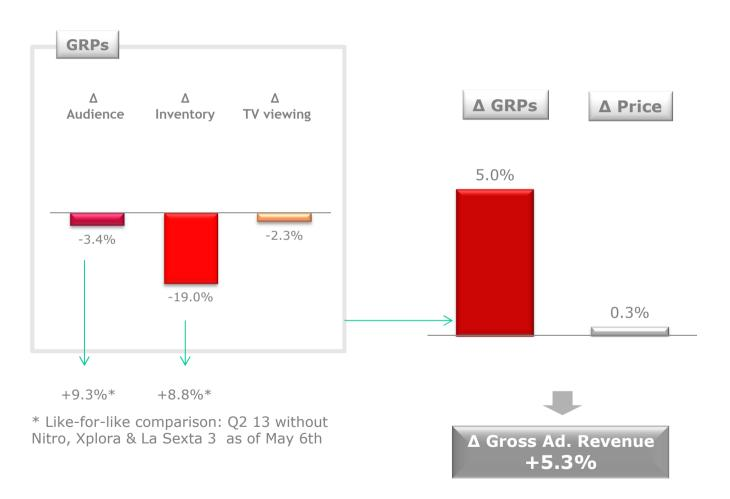


Back up



Atresmedia Television: Ad revenues breakdown in Q2 14

Q2 14 Key factors



Source: Atresmedia 's internal estimates

H1 14 Results



Atresmedia

Q2 14 Results in € mill: P&L

	02.14	02.12	VeV
	Q2 14	Q2 13	YoY
Net Revenues	246.2	225.8	+9.1%
OPEX	198.5	194.3	+2.2%
EBITDA	47.7	31.5	+51.6%
EBITDA Margin	19.4%	13.9%	
EBIT	43.7	27.1	+61.0%
EBIT Margin	17.7%	12.0%	
Net profit	34.5	28.1	+22.8%
Net profit Margin	14.0%	12.4%	

Source: Atresmedia's financial statements



Q2 14 Results in € mill: P&L

Q2 14	Q2 13	YoY
215.6	199.2	+8.2%
180.0	173.2	+3.9%
35.6 16.5%	26.0 13.0%	+37.1%
32.2 14.9%	22.4 11.3%	+43.5%
	215.6 180.0 35.6 16.5% 32.2	215.6 199.2 180.0 173.2 35.6 26.0 16.5% 13.0% 32.2 22.4

Source: Atresmedia `s financial statements

Q2 14 Results in € mill: P&L

	Q2 14	Q2 13	ΥοΥ
Net Revenues	24.1	22.6	+6.3%
OPEX	17.6	16.3	+7.7%
EBITDA EBITDA Margin	6.5 27.0%	6.3 27.9%	+2.7%
EBIT EBIT Margin	6.0 25.1%	5.6 24.8%	+7.5%

Source: Atresmedia's financial statements

Additional information

Investor Relations Department

Phone: +34 91 623 46 14 E-mail: ir@atresmedia.com Web: www.atresmediacorporacion.com

Legal Notice

The information contained in this presentation has not been independently verified and is, in any case, subject to negotiation, changes and modifications.

None of the Company, its shareholders or any of their respective affiliates shall be liable for the accuracy or completeness of the information or statements included in this presentation, and in no event may its content be construed as any type of explicit or implicit representation or warranty made by the Company, its shareholders or any other such person. Likewise, none of the Company, its shareholders or any of their respective affiliates shall be liable in any respect whatsoever (whether in negligence or otherwise) for any loss or damage that may arise from the use of this presentation or of any content therein or otherwise arising in connection with the information contained in this presentation. You may not copy or distribute this presentation to any person.

The Company does not undertake to publish any possible modifications or revisions of the information, data or statements contained herein should there be any change in the strategy or intentions of the Company, or occurrence of unforeseeable facts or events that affect the Company's strategy or intentions.

This presentation may contain forward-looking statements with respect to the business, investments, financial condition, results of operations, dividends, strategy, plans and objectives of the Company. By their nature, forward-looking statements involve risk and uncertainty because they reflect the Company's current expectations and assumptions as to future events and circumstances that may not prove accurate. A number of factors, including political, economic and regulatory developments in Spain and the European Union, could cause actual results and developments to differ materially from those expressed or implied in any forward-looking statements contained herein.

The information contained in this presentation does not constitute an offer or invitation to purchase or subscribe for any ordinary shares, and neither it nor any part of it shall form the basis of or be relied upon in connection with any contract or commitment whatsoever.