

# **Disclaimer**

This document and the Q&A session may contain forward-looking statements and information (hereinafter, the "Statements") relating to the Telefónica Group (hereinafter, the "Company" or "Telefónica") or otherwise. These Statements may include financial forecasts and estimates based on assumptions or statements regarding plans, objectives and expectations that make reference to different matters, such as the customer base and its evolution, growth of the different business lines and of the global business, market share, possible acquisitions, divestitures or other transactions, Company's results and other aspects related to the activity and situation of the Company.

The Statements can be identified, in certain cases, through the use of words such as "forecast", "expectation", "anticipation", "aspiration", "purpose", "belief" or similar expressions or variations of such expressions. These Statements reflect the current views of Telefónica with respect to future events, do not represent, by their own nature, any guarantee of future fulfilment, and are subject to risks and uncertainties that could cause the final developments and results to materially differ from those expressed or implied by such Statements. These risks and uncertainties include those identified in the documents containing more comprehensive information filed by Telefónica before the different supervisory authorities of the securities markets in which its shares are listed and, in particular, the Spanish National Securities Market Commission.

Except as required by applicable law, Telefónica does not assume any obligation to publicly update the Statements to adapt them to events or circumstances taking place after the date hereof, including changes in the Company's business, in its business development strategy or any other unexpected circumstance.

This document and the Q&A session may contain summarized, non-audited or non-GAAP financial information. The information contained herein and therein should therefore be considered as a whole and in conjunction with all the public information regarding the Company available, including, if any, other documents released by the Company that may contain more detailed information. Information related to Alternative Performance Measures (APM) used in this presentation are included in Appendix "Alternative performance measures", page 50 of the 2019 third quarter Interim Management Statement submitted to the Spanish National Securities Market Commission (CNMV). Moreover, recipients of this document are invited to read our condensed consolidated interim financial statements and consolidated interim management report for the six-month period ended June 30, 2019 submitted to the CNMV, in Note 2, page 15 of the .pdf filed.

Neither this document nor the Q&A session nor any of their contents constitute an offer to purchase, sale or exchange any security, a solicitation of any offer to purchase, sale or exchange any security, or a recommendation or advice regarding any security.

# Q3 19 Highlights

Mr. Ángel Vilá COO



# Q3 overview | Advancing on strategy execution

### Relevance



#### Larger footprint, technologically more advanced

UBB leaders in Europe & LatAm, 123m premises passed (54m own network, +11% y-o-y) #1 Virtualisation (~100m customers in "Full Stack", +6pp) and AI

### Better and more loyal customers

346m accesses: Mobile contract +6%, FTTx/Cable +11% Avg. Rev/Access +4.3%; churn -0.2 p.p.

# **Sustainability**



### **Growing sustainably**

#### **Growing profitably**

Revenue +3.4% organic; +1.7% reported / Service revenue +1.8% organic y-o-y
OIBDA +0.8% organic / FCF growth +40.3% to €4,150m in 9M / €0.47 Underlying EPS in 9M
On track to meet 2019 guidance

#### **Returns**



#### Simpler, more efficient

Switching off legacy (>400 COs closed in Spain) / Sharing networks (TIM, American Tower, Vodafone) Executing E2E Digital Transformation; 80% of 2019 targeted savings already achieved (>€340m)

#### **Enhanced financial flexibility**

10 Qs of Net Debt reduction, down EUR1.9bn in Q3 / Avg Net debt maturity >10yrs Continued focus on portfolio management to improve ROCE



# Accelerating strategic actions in Q3

#### **Further efficiencies**

Spain: Redundancy program 2019 (run rate of direct savings ~€210m from 2020; accretive in FCF since year 1)

**Digitalisation savings** (80% achieved in 9M)

Continued CO's switch off in Spain (157 in Q3; >400 in the past years; ~2k in 2021)

Legacy decommission across the Group

### **Portfolio management**

Accelerating the monetisation of mobile telco infrastructure

First monetisation step; transfer to Telxius of towers in SP, PER and CHI. BRA, GER, UK to follow

### New partners to enrich value proposition

Agreement with Prosegur (50/50 JV)

Growth opportunity in the residential/business security services market

Agreement with Atresmedia (50/50 JV)

Aiming to lead fiction series production in Spanish over the world

### Alternative models to accelerate fiber expansion in Brasil

Partnership American Tower; Franchising Terra

Less CapEx; reduced time to market



# **Key operating metrics**

+11%

FTTx/Cable 14.2m accesses

**67%** 

Penetration o/FBB +8 p.p. y-o-y

+16%

**LTE** 

129.8m accesses

**54%** 

LTE penetration
+10 p.p. y-o-y

4.3%

Avg. Rev./Access

Q3 y-o-y

-0.2 p.p.

Churn Q3 y-o-y

Better sequential trend -0.2 p.p. q-o-q





# **Key financial metrics**

		9M 19			Q3 19		
€ in millions	Reported	Reported	Organic	Reported	Reported	Organic	
	IFRS 16	у-о-у	у-о-у	IFRS 16	у-о-у	у-о-у	
Revenues	36,023	0.7%	3.6%	11,902	1.7%	3.4%	
OIBDA underlying	12,611			4.243			
OIBDA	11,450	(4.9%)	1.1%	2,748	(31.9%)	0.8%	€1.7Bn restructuring provision in Spain
OIBDA margin	31.8%	(1.9 p.p.)	(0.8 p.p.)	23.1%	(11.4 p.p.)	(0.8 p.p.)	provision in spain
OIBDA-CapEx (ex-spectrum)	6,259	(10.2%)	(1.5%)	918	(59.4%)	0.3%	
Net Income	1,344	(50.6%)		(443)	C.S.	1	
EPS (€)	0.22	(52.6%)		(0.10)	C.S.	•	Underlying EPS 9M €0.47
FCF	4,150	40.3%		1,394	(1.8%)	ı	
Net Financial Debt ex- leases	38,293	(8.1%)					



# Right on track for 2019 guidance | 9M in line with expectations

Operating 2019 guidance (organic)	Guidance 2019E	9M 19	
Revenues	Around +2%	3.6%	
OIBDA	Around +2%	1.1%	Expect solid Q4 OIBDA to deliver full-year guidance
CapEx/Sales ex-spectrum	Around 15%	14.4%	

2019 DIVIDEND	€0.4/SH. CASH
Interim Dec-19	€0.20/sh.
Final Jun-20	€0.20/sh.

Dividends to be paid in 2019 calendar yr. €0.40/sh.

Cash: 20/Jun/19 €0.20/sh.

Cash: 19/Dec/19 €0.20/sh.



# **Solid fundamentals**

Q4 18

(1.9%)



Q1 19

(1.7%)

Q2 19

(0.0%)

Q3 19

+1.7%

### Delivering consistent growth trends

- ✓ BB & SoC 55% of total revenues; +2 p.p. y-o-y
- √ Q3 Digital revenues +17.4% y-o-y
- ✓ Strong momentum in B2B (+3.7% y-o-y)

#### **OIBDA**

Q3 18

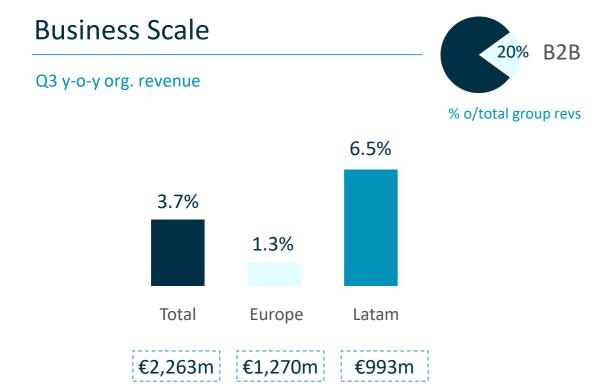
(8.3%)



- ✓ Improved OIBDA trends in key markets SP, GER and BRA; strong UK performance
  - SP: +1.8 p.p. q-o-q
  - BRA: +4.3 p.p. q-o-q
  - GER: +1.0 p.p. q-o-q
  - UK: +5.7% vs. Q3 18



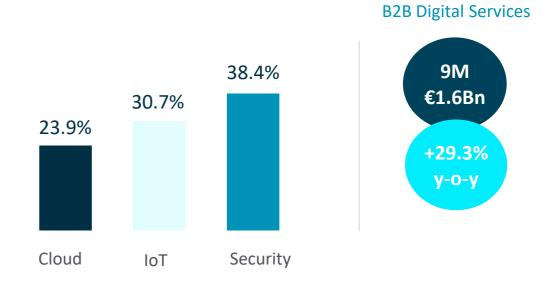
# **B2B** | Growth momentum



- ✓ Tailor-made solutions (own + global partners)
- ✓ Customer focus: IT for growth, efficiency and returns
- ✓ Relevant deals; improved CSI
- ✓ Low CapEx intensity

### Digitalisation opportunity

Q3 y-o-y org. revenue



**Top 3 reseller worldwide** 825k O365 licenses

Cloud

Leader in M2M services worldwide (Gartner)

IoT

#### **Security**

Global MSSP Player (GlobalData/Gartner/Forrester)
due to network, customer relationship and scale
11 SOCs & Telco Security Alliance

Room to grow even further in the ICT market



# **B2C** Data-centric value proposals

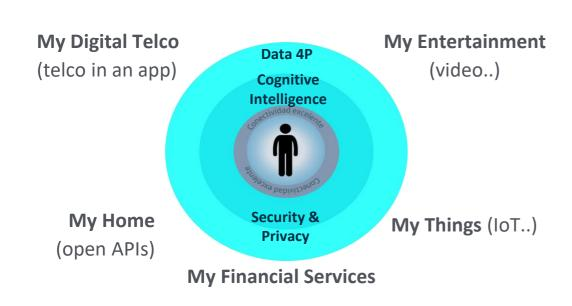
### Maximising monetisation

- Data and handset flexible offer (GER) (following UK)
- Unlimited data launch in UK (entry level >blended ARPU)
- Flexible data (roaming and data-sharing)

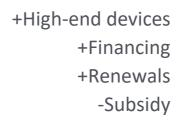




# Key digital spaces to play scale



## **Integrated Devices**





Q3 Handset renewals y-o-y

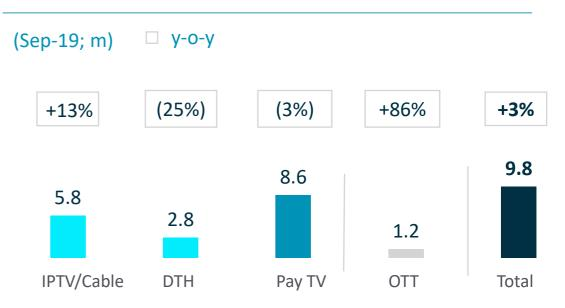
"Phoenix" Program 7 countries





+36%

### Video engagement





# Leading-edge technological platforms

# 1st Platform & 2nd Platform

**123m UBB** premises passed 54m own (+11% y-o-y)

**79% LTE Coverage** (95% Europe)

Better starting point for 5G

#1 FTTH position

# 1 Virtualisation

**67% Digitalised** processes

**33% Full Stack** customers migrated

**Network Sharing & Wholesale agreements** 



VDSL; Cable (24m homes passed)



5G



4G/2G

**Switching off Legacy** 



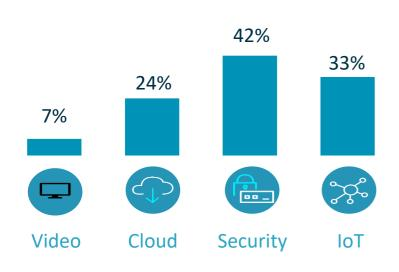
Copper decommission 2020-25




2G Single grid

# 3rd Platform

### Digital Services Q3 (y-o-y organic)





# 4th Platform

### New customer relationship



**Movistar Home** 

**8** Countries

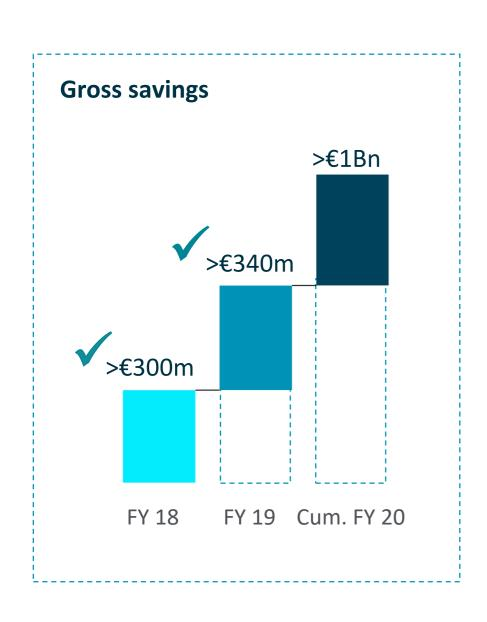
Home as a Computer

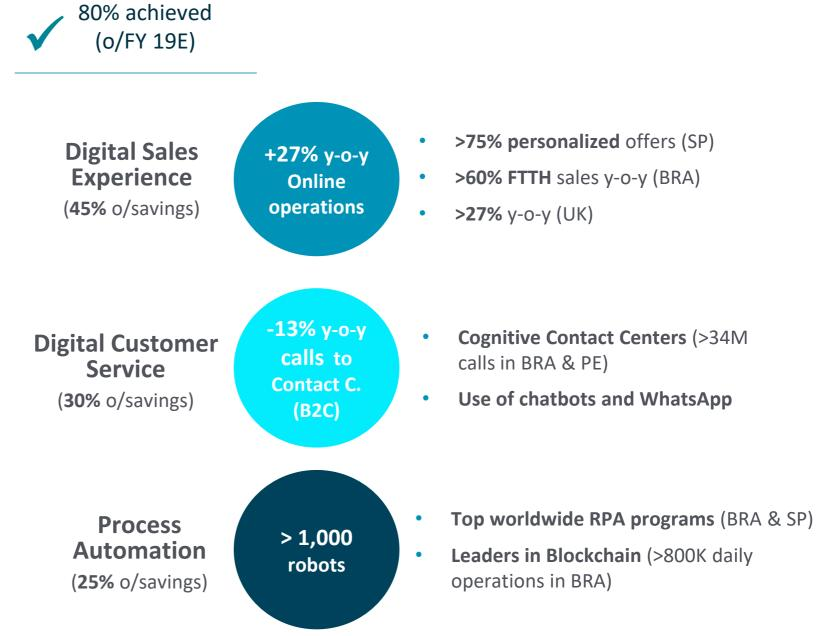
### Internal application

Network Planning /offering personalisation...



# **Digital Transformation at the core**







# Q3 19 Results

Ms. Laura Abasolo CFCO



# **Spain** | Solid value strategy

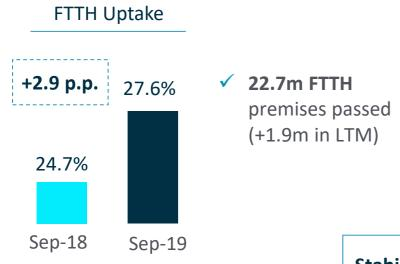
### Convergent accesses

Sep-19 y-o-y

# 7.4% 5.0% 4.8% Total TV Mobile UBB

- ✓ 22.9 million accesses (+5% y-o-y)
- √ 4.9 accesses/convergent customer (+0.1 y-o-y)
- **✓** Q3 churn 1.6%

### Superior networks; higher returns



## Convergent ARPU



- ✓ More services per bundle
- √ M4M in Q3
- ✓ More customers out of promo

# Stronger and more segmented offer

- ✓ Allowing to capture value in new tiers
- ✓ Digital Services; differentiation & revenue stream
  - Movistar Money, Movistar Car....
  - Security JV created in Q3


Stability and growth: Reinforcing leadership



# **Spain** | Strong improvement in Revenue and OIBDA trends

#### Revenue

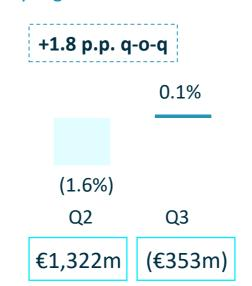
#### y-o-y organic



- **✓ B2C Revenue** (Q3: +0.2%)
  - Convergent accelerating (Q3: +5.4%; Q2: +2.9%)
- ✓ **B2B Revenue** (Q3: +0.4%)
- **✓ Wholesale & Other growth stable** (Q3: +4.1%)
  - FTTH and TV accelerating

#### **OIBDA**

#### y-o-y organic



- ✓ Revenue improvement
- ✓ Net content cost easing
- ✓ Increased commercial savings (E2ED)

New Redundancy program in place (Q3 19)

- ✓ Q3: €1,732m provision
  - ~€210m direct savings run-rate since 2020

Strong cash conversion

9M OIBDA-CapEx (organic): €2,566m

Further growth and efficiency ahead



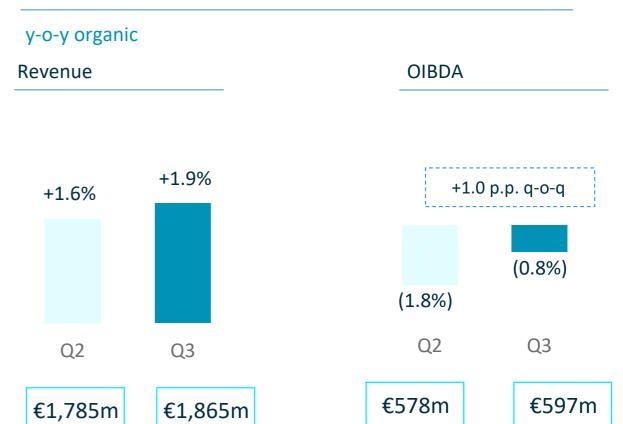
# **Germany | Robust commercial performance**

### +6% customer growth

#### Contract net adds



# Sequential top-line improvement (+0.3 p.p.)



- ✓ Strong net adds growth (own brand + partners)
- **✓ Q3 contract churn stable at low levels** (1.5%)
- √ +37% avg. data usage: 5.4GB (O₂ contract LTE)

- ✓ Accelerating MSR growth (Q3: +1.6%)
  - Good traction in retail
- ✓ Improved OIBDA trend
- ✓ CapEx (9M: +5.7%); enhanced customer experience

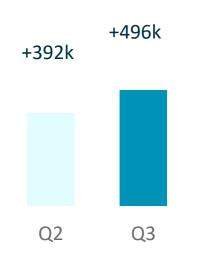


# **UK** | Continued strong financial and operational momentum

### Reiterated market leading position

#### Contract net adds

k (incl. M2M)

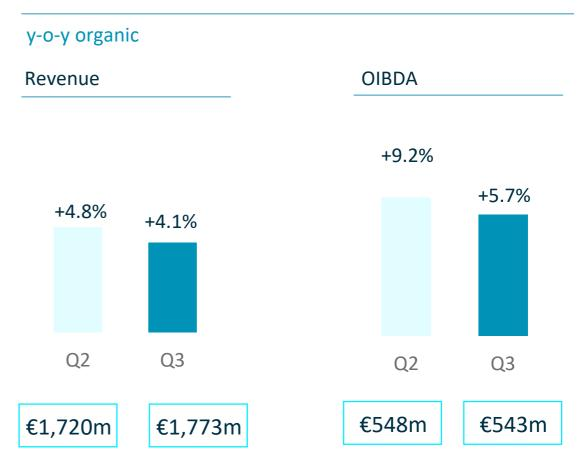


O<sub>2</sub> 5G Launch (17 Oct 2019) Unlimited Data, Custom Plans



- √ 6% customer growth
  - +9% contract own brand; +8% MVNO partners
- ✓ Q3 postpay churn at 1.0%

## Strong top and bottom line growth



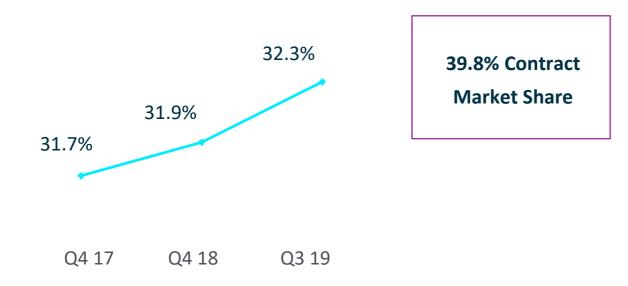
- ✓ Growing in contract, prepay, MVNO and handsets
- ✓ **CapEx** (9M: +6.1%)
  - Improving network and customer experience
- ✓ OIBDA-CapEx (9M: +6.2%)



# **Brazil | Gaining customers & growing ARPU**

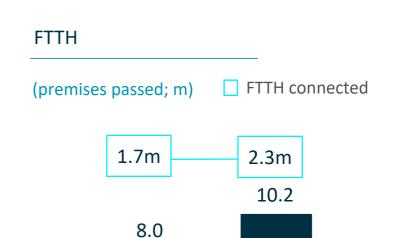
### Enhanced customer experience

#### **Total Mobile Market Share**



- ✓ M4M in entry plans (contract and prepaid)
  - +4.7% ARPU y-o-y with no churn impact
- √ 585k contract net adds (+1.9m in 9M)
- ✓ **Prepaid improving trend** (stable y-o-y top ups; 9M: -8%)

## Transforming fixed business



33 new cities passed in 9M19 (154 cities covered)

✓ Consistent sequential ARPU increase

Sep-18

• Q3 FBB: +12.0% y-o-y (9M:+14.0%)

Sep-19

- Q3 Pay TV: +3.9% y-o-y (9M: +4.1%)
- ✓ FTTH uptake increasing y-o-y despite deployment acceleration

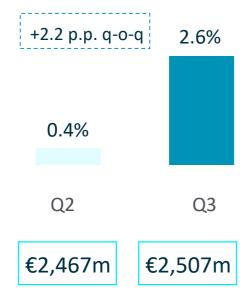


# Brazil | Largest revenue growth in 15Qs, record-level margins

### Accelerating revenue growth despite legacy

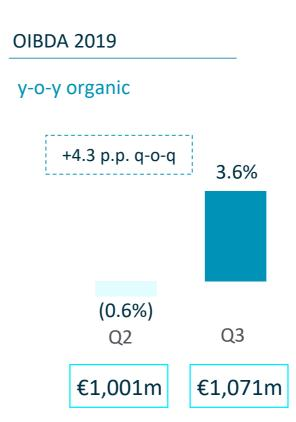
y-o-y organic

Revenue 2019



- ✓ Record revenue growth in 15 Qs
  - MSR Q3: +4.6%; Q2: +0.1%
- ✓ Fixed: -3.9% vs -2.8% in Q2
  - Affected by DTH discontinuity
  - FTTH +44.5% y-o-y; IPTV +26.1%

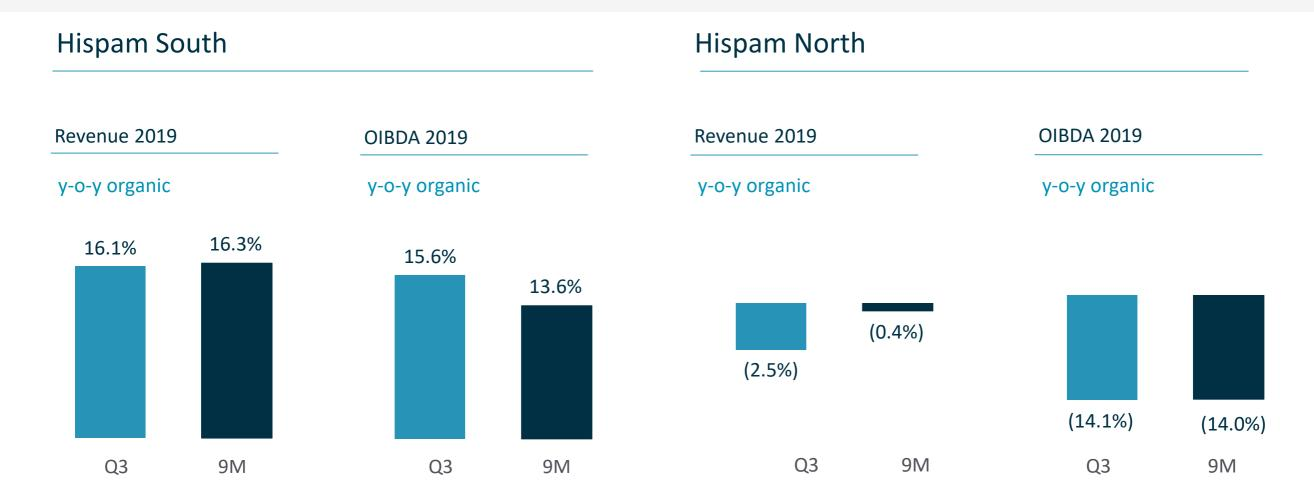
OIBDA margin expansion to 42.7% (+0.4 p.p.)



- Digitalisation/simplification driving cost control
- 20% CapEx/Revenues (+1 p.p. y-o-y)
- 9M FCF: +15% y-o-y (under Brazil reporting criteria)



# **Hispam** | Accelerating growth in value; contract and FTTx



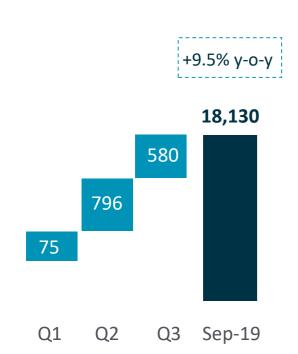
- ✓ Positive contract net adds in each country in Q3
  - 224k net adds (+365k in 9M)
  - 2.9m FTTx & cable accesses (+28% y-o-y)
- ✓ Stable financial trend despite macro, regulation and competition
- ✓ Peru: Back to growth in Revenue (+0.6%) after 2.5 yrs
- ✓ **Argentina:** Revenues +47.7% y-o-y
- ✓ Chile: FTTH revenues x2 y-o-y

- √ +2% contract accesses y-o-y
  - Record contract net adds in COL for the last 15 Qs
  - 4 Qs in a row with positive net adds in MEX
- **✓** OIBDA trend strongly affected by spectrum fee in MEX
- **✓ Mexico back to revenue growth** (Q3: +0.6%)



# Telxius | Accelerating tower expansion, increased cash visibility

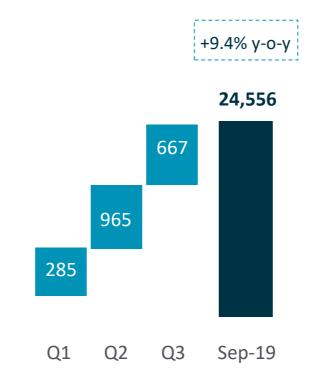




- 9M: 1,090 towers acquired (Q3: 432)
- 9M: 361 BTS towers (Q3: 148)

### **Tenants**

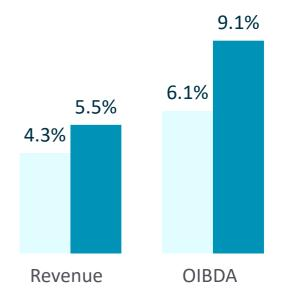




- 1.35x ratio
- 9M: +466 tenants (ex anchor tenant);
   +28% y-o-y

## Revenue / OIBDA





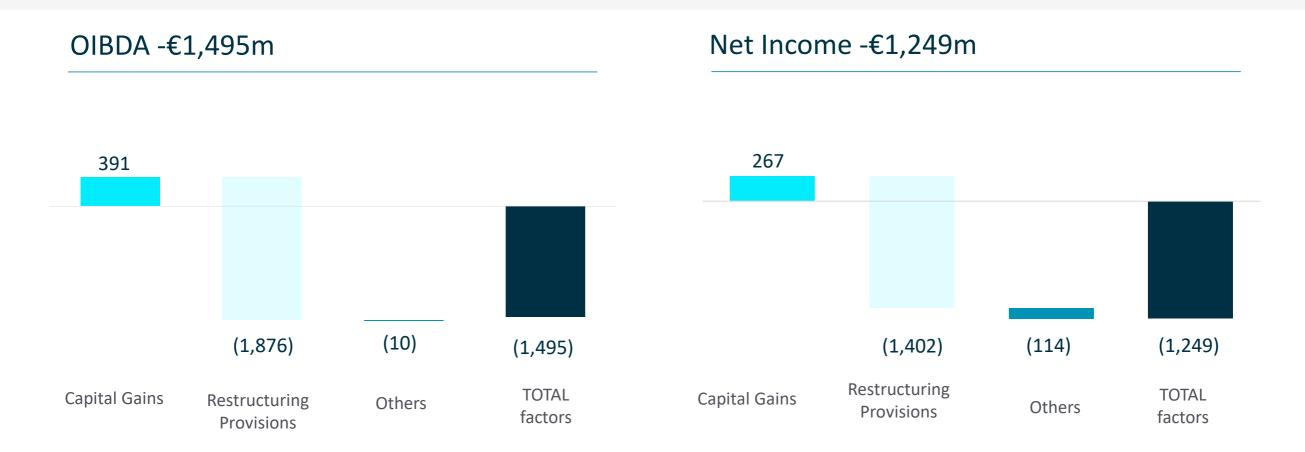
- Tower rev. Q3: +7.6% (9M: +8.8%)
- Cable rev. Q3: -27.5%; +7.5% ex one-time
   2018 capacity sale (9M: +1.2%)
- CapEx -56% y-o-y 9M (ex-tower acquisition)

9M OIBDA-CapEx; €204m; +62% y-o-y (ex-tower acq.)

Room for further organic and inorganic growth



# Q3 OIBDA & Net income | Non-recurrent factors



- ✓ Restructuring costs: enhancing profitability and FCF going forward
- OIBDA: -€1,876m mostly related to Spain (-€1,732m)
- ✓ Capital Gains
- Panamá: +€199m OIBDA
- 9 Data Centers: +€197m OIBDA



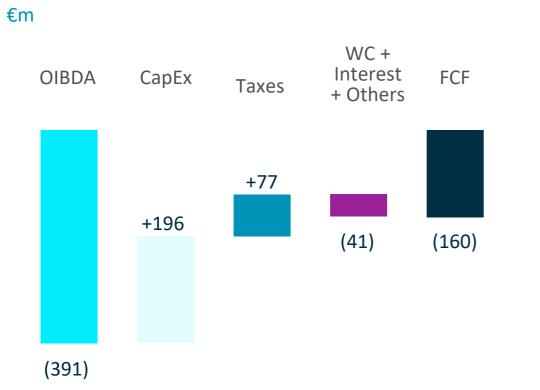
# **Currency headwinds minimised at FCF level**

### FX negative effect dragging Revs. & OIBDA

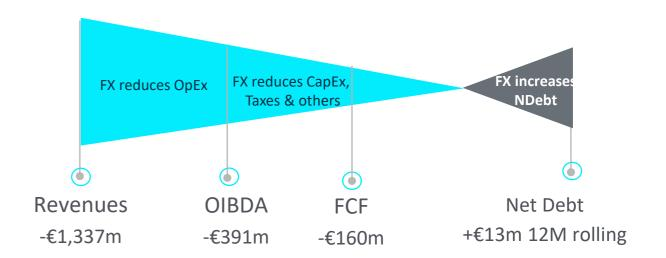
#### у-о-у

- ✓ Revenue (Q3: -2.0 p.p.; 9M: -3.7 p.p.)
- ✓ **OIBDA** (Q3: -1.5 p.p.; 9M: -3.2 p.p.)
- ✓ FX drag softened y-o-y
  - ✓ BRL easier comps in Q3

## 9M FX impact in FCF



## 9M FX impact





# Steady net debt reduction

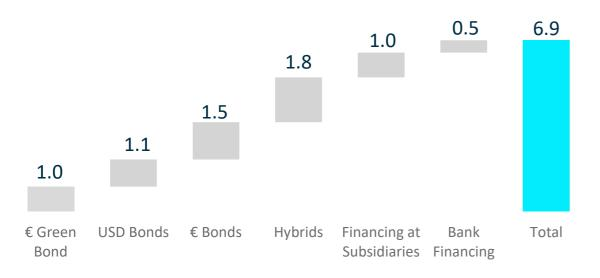
#### **Net Financial Debt** €m € billions -2,781 ND/OIBDA ND/OIBDA ND/OIBDA 2.49x 2.62x 2.46X (4,150)41,074 (0.7)(1,170)1,101 38,293 595 1,529 (686)37.6 Post-closing Sep-19 FCF **Hybrids** Shareholder Net financial FX & Dec-18 Pre-retirement Sep-19 including Postevents <u>.</u>..... remun. (incl. investments Others commitments closing events €45.6bn incl. hybrid coupons) IFRS-16 Leases 482 +40.3% (1,058)6,257 328 (707)у-о-у (1,152)4,150 OIBDA-CapEx Working Net interest Tax Dividend to Lease FCF ex-spectrum capital minorities, principal payment spectrum & others accrued payments



# Refinancing at historically low rates and longer tenors

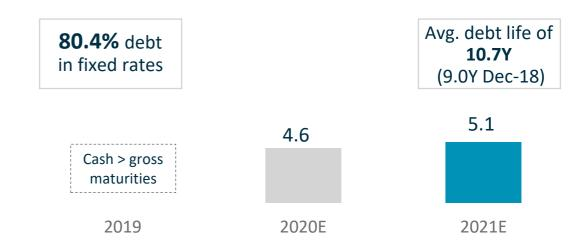
### Sources of long-term financing

## 2019 YTD | €bn

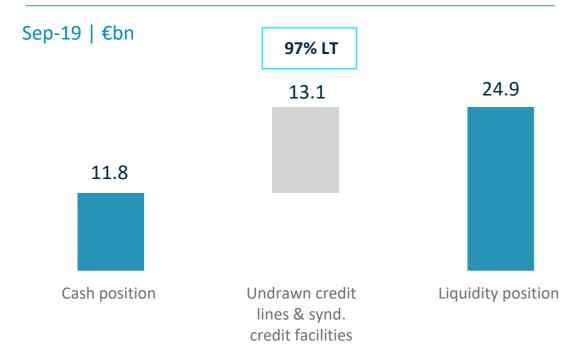


#### Net Debt maturities

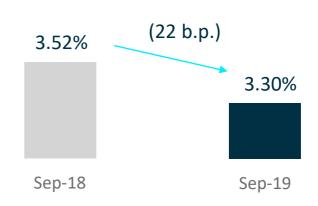
#### Sep-19 | €bn; not considering hybrid NC dates



### Liquidity position



### Interest payment costs





# Conclusion

Mr. Ángel Vilá COO



# **Q3 Summary**

Best-in class customer profile

Increasing customer lifetime value

Technological advantage

UBB/FFTH 123m; LTE cov. 79%

**Continued focus on digitalisation** 

Efficiencies and transforming customer relationship

Reliable & Solid growth

Revenue +3.4%; OIBDA +0.8% org. y-o-y

Net debt lowered for 10<sup>th</sup> Q in a row -€1.9Bn in Q3 to 38.3Bn€; strong FCF generation Reaffirmed 2019 guidance and dividend 9M aligned with internal expectations

**Progress on strategic decisions** 

Towers monetisation; Restructuring in Spain; New products partnerships...



# Telefonica













For further information: **Investor Relations** Tel. +34 91 482 87 00

ir@telefonica.com www.telefonica.com/investors FOLLOW US:









