

COMISIÓN NACIONAL DEL MERCADO DE VALORES

En cumplimiento de los deberes de información previstos en el artículo 82 de la Ley 24/1988, de 28 de julio, del Mercado de Valores, Axiare Patrimonio SOCIMI, S.A ("Axiare Patrimonio" o "La Compañía") pone en conocimiento de la Comisión Nacional del Mercado de Valores el siguiente

HECHO RELEVANTE

Axiare Patrimonio publica el material de presentación que dará soporte a la audio-conferencia de resultados del ejercicio anual 2016 para inversores, analistas y medios de comunicación, que tiene lugar hoy 27 de febrero a las 13:00 horas (CET).

Este documento de presentación se compartirá en tiempo real con los participantes a través del siguiente enlace:

Conference call Presentación resultados ejercicio anual 2016

Y podrá descargarse desde el Área de Inversores de la página web corporativa:

Presentación resultados ejercicio 2016

Les recordamos los números de teléfono de acceso a la audio-conferencia de hoy:

España: +34 917 900 862 Reino Unido: +44 (0) 203 009 24 54 EE.UU: +1 866 388 19 27

Madrid, a 27 de febrero de 2017,

D. Luis López de Herrera-Oria Consejero Delegado Axiare Patrimonio



Index

	Page
KEY HIGHLIGHTS	[3]
FINANCIAL RESULTS	[6]
OPERATIONAL HIGHLIGHTS & GROWTH DRIVERS	[12]
INVESTMENT ACTIVITY	[19]
CLOSING REMARKS	[22]
APPENDICES	[25]







KEY HIGHLIGHTS

- Solid 2016 financial performance and a talented team to continue deliver organic growth
- Another very active year in acquisitions, committed to our investment strategy, and with further opportunities under analysys
- Record year leasing ahead of ERVs, with strong visibility going into 2017
- Completed redevelopments successfully capturing tenant demand; solid 2017 redevelopment pipeline
- Pioneering on technology and sustainability across the portfolio



KEY **PORTFOLIO METRICS YTD**



GAV⁽¹⁾

EUR 1,489 million +23% on acq. price



75%



YIELDS(3)

5.9% on cost 4.6% EPRA NIY



FINANCING⁽¹⁾⁽⁴⁾

43% gross LTV 1.95% all-in cost



ANNUALISED GRI(2)

EUR 60.8 million +43% YoY



EPRA NAV⁽⁵⁾

€ 13.8, +17.6% YoY +45.4% since IPO

- (1) Based on latest appraisal as of December 2016 plus assets acquired during 2017 at acquisition value (Puerto de Somport, Cedro and Miguel Angel)
- (2) Based on annualised topped-up GRI as of December 2016 plus annualised GRI as of January / February 2017 from assets acquired during 2017 (Puerto de Somport, Cedro and Miguel Angel)
- (3) Based on latest appraisal plus assets acquired, and on annualised topped-up Rental Income plus assets acquired. Excludes Redevolpment projects (Avenida de la Vega, Manuel de Falla, Ramirez de Arellano, Don Ramon de la Cruz, Juan Ignacio Luca de Tena 14 and Avenida de Bruselas)
- (4) As of February 2017 post 2017 acquisitions (Puerto de Somport, Cedro and Miguel Angel) including a bridge loan signed in February 2017
- (5) As of December 2016









ca. 47% CBD



DELIVERING SUBSTANTIAL RETURNS

+17.6% NAV 12-MONTH ACCRETION THROUGH ACTIVE MANAGEMENT AND DISCIPLINED INVESTMENTS

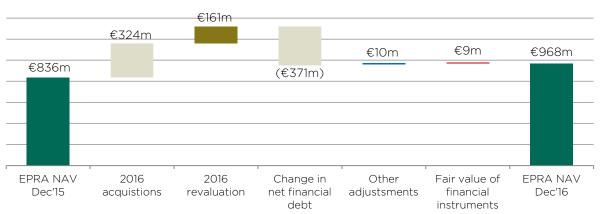
EPRA NAV PER SHARE

€11.7 Dec'15

+17.6% >

€13.8 Dec'16

12-MONTH CHANGE IN EPRA NAV







VALUATION UPDATE

INTENSE ACTIVE MANAGEMENT AND DISCIPLINED INVESTMENTS UNDERPINNING VALUATION UPLIFT

Valuation growth 23% on acquisition

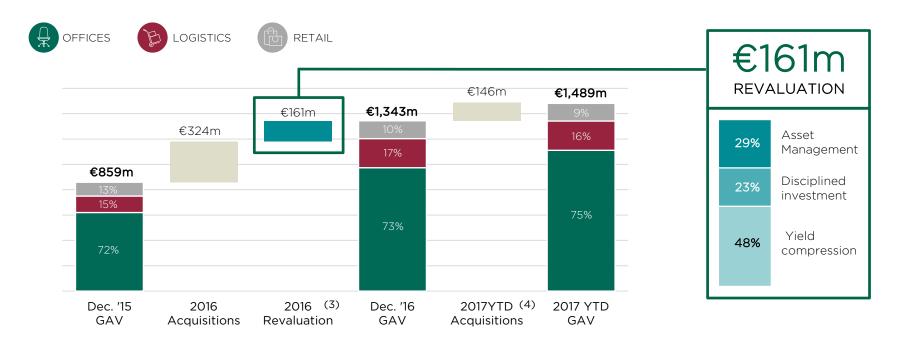
PRICE(1)

Valuation growth 14%

PORTFOLIO
12m LfL⁽²⁾

Valuation growth 19%

REDEVELOPMENTS
12m LfL⁽²⁾



(1) Valuation growth on acquisition price at 31/12/2016; (2) External independent appraisal determined by CBRE Valuation Advisory (RICS) at 31 Dec. 2016; (3) Includes 2016 Capex of €20.8m; (4) Acquisition valued according to CBRE as of 31/12/2016









CONSOLIDATED P&L ACCOUNT

SOLID FINANCIAL RESULTS ACROSS ALL METRICS

FY 2016 Analytical Income Statement (IFRS) and FFO

EUR m. (unless specified)	2016	2015	YoYChange
Gross Rental Income (GRI)	42.412	35.496	19.5%
Net Rental Income (NRI)	37.656	30.685	22.7%
Overheads	(6.209)	(4.775)	30.0%
Operating Income (EBITDA)	31.447	25.910	21.4%
Underlying Net Profit	24.035	22.542	6.6%
Change in fair value of assets	129.354	68.836	87.9%
Reported Net Profit	148.626	85.340	74.2%
EPRA Earnings ⁽¹⁾	24.036	22.707	5.9%
FFO ⁽¹⁾	24.093	22.609	6.6%
Reported EPS	2.09	1.52	37.6%

- Total GRI €42.4m, +19.5% over the same period the prior year. Annualised GRI as of December 2016 increased by +23% YoY
- NRI up to €37.7m (+22.7 YoY), while NRI margin reached an average of 88.8% for the year, driven primarily by operational improvements during the period
- Operating Income (EBITDA) reached €31.4m (+21.4 YoY), driven by higher gross rental income and improved NRI margin
- EPRA earnings⁽¹⁾ and FFO⁽¹⁾ for the period of €24m (€0.34 p.s.)
- Dividend of ca. € 0.30 payable in two instalments.

Dividend⁽²⁾















2016 accounts)

SOLID FINANCIAL POSITION TO FUND FUTURE GROWTH

APPROACHING TARGET FINANCIAL POSITION WITH EXCELLENT TERMS

EUR m.	PF 2017YTD	31/12/2016	30/09/2016
GAV	1,489.3	1,343.0	1,060.2
Gross Debt	645.8	528.3	387.5
Cash	131.0	145.4	267.1
Net Debt	514.5	382.9	120.3
Gross LTV	43%	39%	37%
Net LTV	35%	29%	11%
All-in cost ⁽¹⁾	1.95%	2.0%	2.3%
Weighted Avg. Maturity	7 years	7 years	8 years

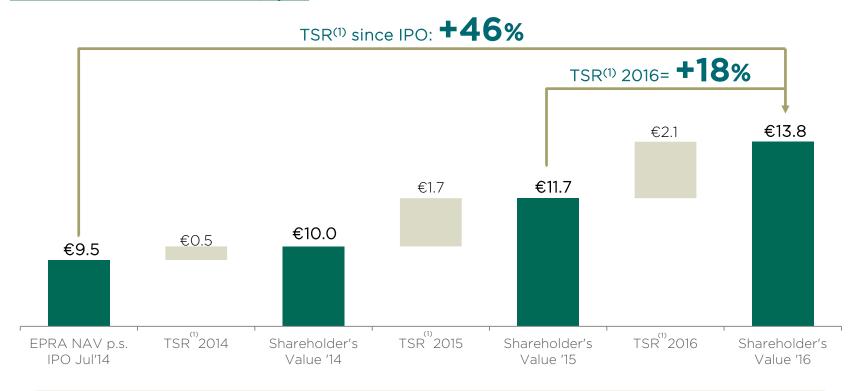




SHAREHOLDER RETURN

DELIVERING OUTSTANDING SHAREHOLDER VALUE SINCE IPO

TOTAL SHAREHOLDER RETURN (€ p.s.)



DIVIDEND POLICY

- ✓ aims for a covered and progressive dividend
- ✓ aims for a pay-out ratio of around 70% of EPRA Earnings

⁽¹⁾ Total Shareholder Return includes annual NAV growth plus distributed dividends of €0.04 p.s. in May 15 and €0.042 p.s. in June 16



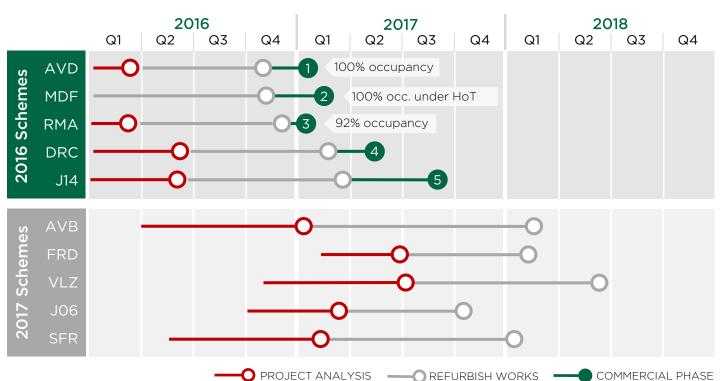






REDEVELOPMENT **PIPELINE**

CRYSTALIZING THE REVERSIONARY POTENTIAL OF OUR PORTFOLIO



Schemes completed in 2016 are being successfully leased, achieving rental growth. We expect similar results from the existing and future redevelopment pipeline

Avenida de la Vega



Acq. Price: €52.0m Capex: 220 €/sqm Total Investment⁽¹⁾ €58.0m

Manuel de Falla



Aca. Price: €31.0m Capex: 0 €/sqm Total investment(1) €31.4m

R. de Arellano



€16.5m Acq. Price: Capex: 480 €/sqm Total Investment(1) €20.1m

D. Ramón de la Cruz



Acq. Price: €32.7m Capex: 440 €/sqm Total investment(1) €37.8m

J.I. Luca de Tena 14



Acq. Price: €17.0m Capex: 440 €/sqm Total investment(1) €20.8m









OVERVIEW OF ACQUISITIONS

2016/2017YTD ACQUISITIONS OVERVIEW(1)



Name	J. Valcarcel 24
Date	26/01/16
Price	€13.0 m
Location	Madrid



Name	San Fernando
Date	15/06/16
Price	€43.0 m
Location	Madrid



Name	Luca de Tena 7
Date	23/12/16
Price	€35.0 m
Location	Madrid



Name	Viapark
Date	15/04/16
Price	€20.0 m
Location	Almería



Name	Sagasta 33
Date	17/11/16
Price	€41.8 m
Location	Madrid



Name	P. de Somport 8
Date	20/01/17
Price	€41.5 m
Location	Madrid



Name	P.Somport 10-18
Date	20/06/16
Price	€19.2 m ⁽³⁾
Location	Madrid



Name	LIM Portfolio
Date	25/11/16
Price	€14.2 m
Location	Madrid



Name	Cedro
Date	31/01/17
Price	€43.5 m
Location	Madrid

€462m⁽²⁾ Total Investment

83% OFFICES	
	13% LOGISTICS
	4% OTHERS



Name	Almagro 9
Date	02/12/16
Price	€124.0 m
Location	Madrid



Name	Miguel Angel
Date	24/02/17
Price	€53.4
Location	Madrid









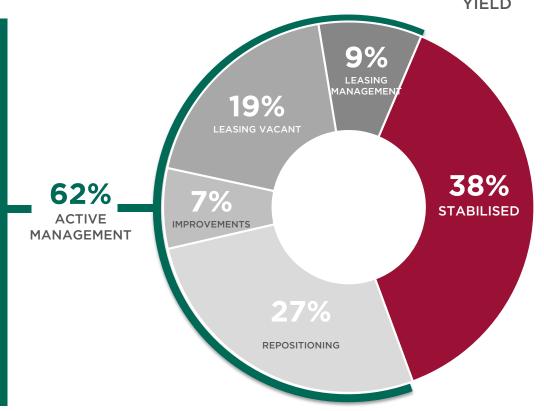
VALUE CREATION

HIGH a play through active asset management

7.8%

REVERSIONARY YIELD

LEASING MANAGEMENT 9% 135 GAV (€m) LEASING VACANT 19% 282 GAV (€m) **IMPROVEMENTS** 7% GAV (€m) 99 REPOSITIONING 27% GAV (€m) 406



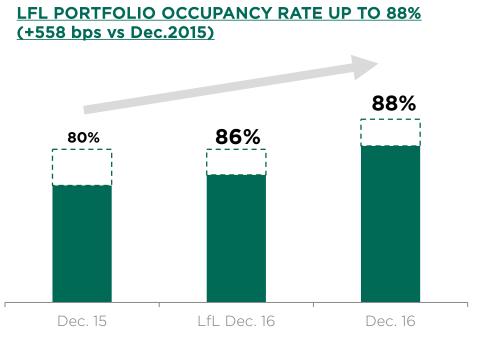




LEASING ACTIVITY

COMPETITIVELY POSITIONED TO OUTPERFORM THE LEASING MARKET

- 2016 record year on leasing activity
- LfL occupancy up +6pp YoY
- Strong visibility going into 2017 with repositioned office space already signed or in advanced negotiations



- 14 new leases signed in 2016 (53,481 sqm) +62% YoY, generating additional annual rent of €3.1 m (+210% YoY)
- Since period end, over 15,334 sqm of Office and Logistic space signed and over 80,000 sqm in advanced negotiations
- Solid prospects for 2017, with institutional demand increasingly focused on new and refurbished spaces

% above ERV⁽¹⁾ in new 2016 leases

+14%

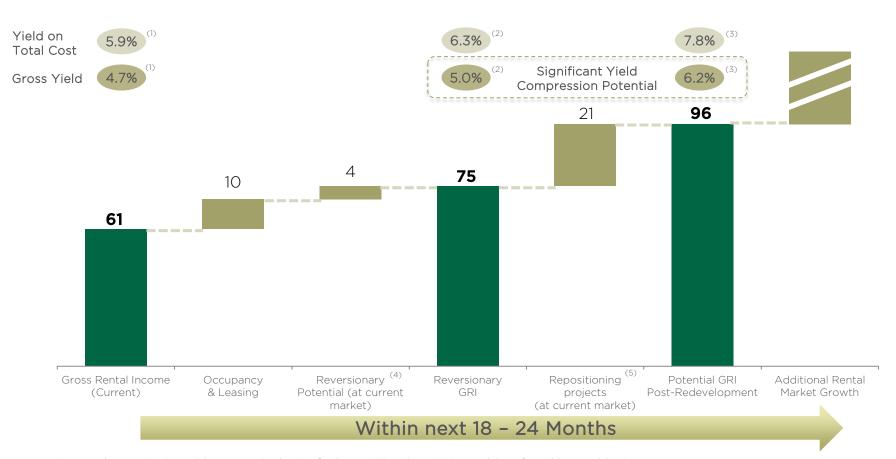






HIGHLY VISIBLE SUBSTANTIAL GRI GROWTH POTENTIAL

CURRENT PORTFOLIO - GROSS RENTAL INCOME EXPECTED EVOLUTION (AT CURRENT MARKET RENTS)



- (1) Based on passing GRI and CBRE June-16 valuation (for Gross Yield) and Acquisition Total Cost (for Yield on Total Cost)
- (2) GAV (for Gross Yield) and Acquisition Total Cost (for Yield on Total Cost) adjusted for Improvement Capex
- (3) GAV (for Gross Yield) and Acquisition Total Cost (for Yield on Total Cost) adjusted for Improvement and Repositioning Capex
- (4) Includes certain ERV increases due to Improvement Capex
- (5) Includes certain ERV increases due to Repositioning Capex. Repositioning projects are Francisco Delgado, Puerto Somport, Avenida Bruselas, Velazquez, Don Ramon de la Cruz, Juan Ignacio Luca de Tena 14 and Juan Ignacio Luca de Tena 6)







ACTIVE ASSET MANAGEMENT **SUSTAINABILITY & TECHNOLOGY**



SUSTAINABILITY

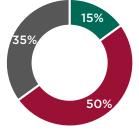
Entire portfolio currently registered under LEED/BREEAM certification programmes.

Certifications awarded to date



LEED/BREEAM certifications targets

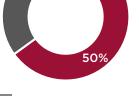
65% of the portfolio by end 2017



Certified

Certified end 2017

Certified 2018-2019





Axiare I+D+i launched in 2016 to pioneer technological advance in Spanish RE market

Initiatives include: mobile apps, advanced access systems, electric bicycles, eco parking spaces, green areas, 100% WiFi coverage, co-working



Axiare I+D+i first initiative launched in 2017:

Mobile app in Avenida de la Vega: easy access, reserve parking/sports facilities and meeting rooms, order and pay meals



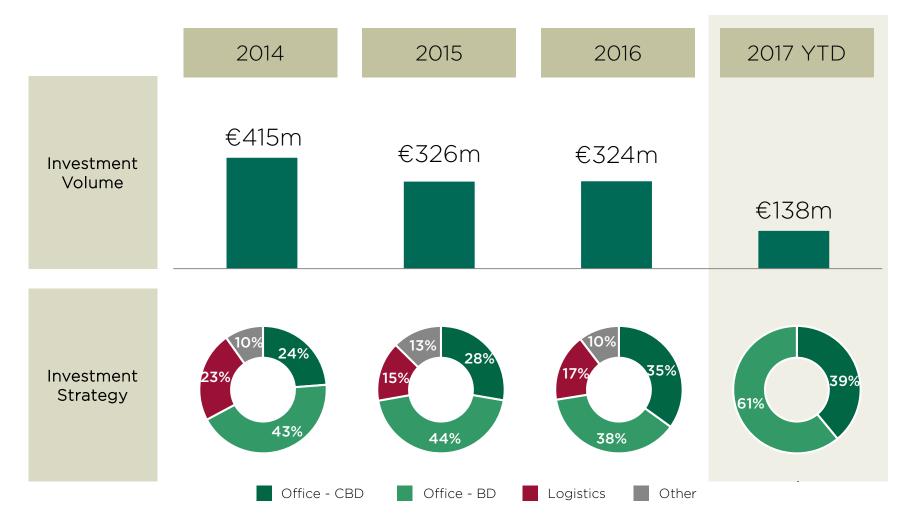






CONSISTENT INVESTMENT TRACK RECORD

SOLID TRACK RECORD WITH STEADY INVESTMENT PACE AND CONSISTENT STRATEGY

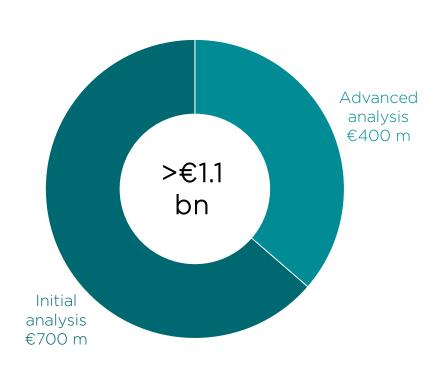






PIPELINE

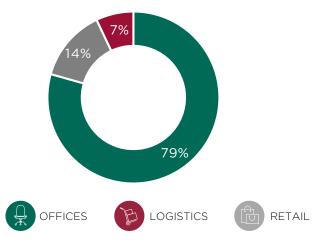
OPPORTUNITIES IN LINE WITH VALUE CREATION STRATEGY



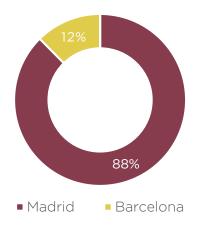
✓ Assets in line with Axiare's original investment plan

✓ Substantial upside potential through active asset management

Pipeline by Asset Class



Pipeline by Location





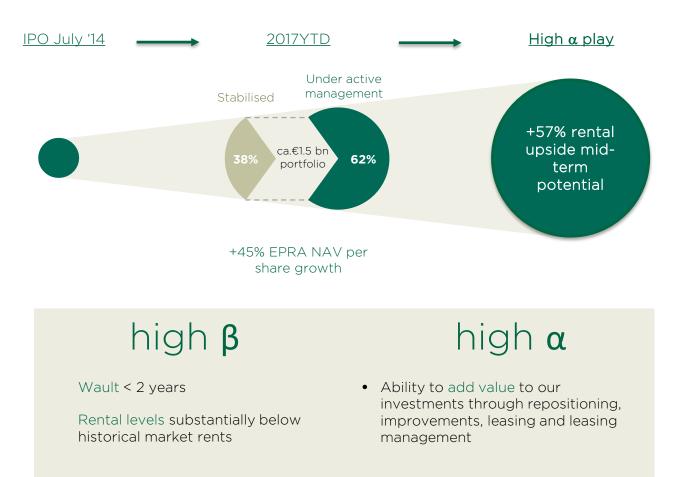




STRONG GROWTH DELIVERY

Balanced portfolio offering substantial reversionary potential through both high β (market recovery) and high α (active management)

Significant rent and NAV upside potential











PORTFOLIO IN DETAIL

	N°	ASSET	ACQUISITION DATE	GLA (sqm)	PARKING SPACES	NET ACQUISITION PRICE	GROSS ACQUISITION PRICE	MARKET	CAPITAL STRUCTURE		
				(UNITS)			VALUE ³ –	EQUITY	DEBT ⁽¹⁾	LTV	
	1	F. Delgado	28.jul.14	17,273	394		29.274	47.470	29.470	18.000	38%
	2	F. Santo	24.sep.14	3,254	42		16.810	27.500	15.500	12.000	44%
	3	Av Vega	24.sep.14	22,578	447		52.926	71.000	42.400	28.600	40%
	4	M. Falla	-	6,244	41		31.431	44.500	20.500	24.000	54%
	5	Diagonal	4.dec.14	15,351	251		54.433	67.000	37.850	29.150	44%
	6	Rib. Loira	4.dec.14	12,822	370		48.128	49.300	25.200	24.100	49%
	7	Cristalia 2&3	4.dec.14	17,338	418		54.272	60.550	31.400	29.150	48%
	8	Tucuman	30.mar.15	6,327	170		23.906	25.400	12.474	12.926	51%
	9	Luca de Tena 14	30.mar.15	7,872	185		17.303	20.830	9.980	10.850	52%
	10	Cristalia 5&6	22.may.15	17,587	381		50.199	61.100	33.600	27.500	45%
	11	Velazquez	15.jun.15	16,816	155		90.646	110.000	57.876	52.124	47%
	12	R.Arellano	21.jul.15	6,832	112		16.837	23.000	14.500	8.500	37%
	13	Av Bruselas	23.sep.15	14,547	364		28.082	38.000	23.600	14.400	38%
	14	Alcalá	23.sep.15	6,260	185		12.254	14.250	7.550	6.700	47%
	15	Luca de Tena 6	23.sep.15	4,560	190		9.701	10.600	6.100	4.500	42%
	16	D.Ramón Cruz	8.oct.15	9,339	93		33.633	44.000	23.000	21.000	48%
	17	P. Somport	23.dec.15	22,000	300		23.273	32.200	32.200	0.000	0%
	18	J Valcarcel 24	26.jan.16	5,652	90		13.235	14.500	7.500	7.000	48%
	19	Sagasta 33	17.nov.16	7,054	93		42.676	46.000	19.600	26.400	57%
	20	Almagro 9	02.dec.16	15,094	201		124.977	130.000	54.300	75.700	58%
	21	Luca de Tena 7	23.dec.16	10,147	260		35.630	36.000	36.000	0.000	0%
	22	Puerto de Somport 8	20.jan.17	9,280	370		42.301	45.200	45.200	0.000	0%
	23	Cedro	31.jan.17	17,032	381		43.874	43.500	20.081	23.419	54%
	24	Miguel Angel	31.jan.17	8,036	99		55.400	57.600	57.600	0.000	0%
		OFFICES		279,294	5,59			1,119.500	663.481	456.019	41%
	25	Cabanillas	29.jul.14	37,879		- 16.681	17.214	23.300	13.602	9.698	42%
	26	Miralcampo	30.jul.14	35,781		- 14.485	14.849	20.100	10.957	9.143	45%
	27	Dos Hermanas	30.jul.14	42,466		9.420	9.658	16.500	11.319	5.181	31%
	28	Rivas	24.sep.14	35,248		- 17.000	17.316	24.500	15.150	9.350	38%
	29	Valls	9.oct.14	26,026		- 4.500	4.591	9.500	4.547	4.953	52%
	30	Guadalix	9.oct.14	14,945		- 4.500	4.603	8.000	3.651	4.349	54%
	31	Camarma	9.oct.14	70,296		- 26.000	26.595	35.000	15.119	19.881	57%
	32	Constantí	30.jul.15	42,253		- 13.500	14.029	20.000	8.985	11.015	55%
	33	San Fernando	15.jun.16	73,464		- 43.000	43.530	57.200	57.200	0.000	0%
	34	Alcalá de Henares	25.nov.16	8,972		- 5.634	5.859	6.000	2.737	3.263	54%
	35	Azuqueca	25.nov.16	19,064		- 8.550 - 163 27 0	8.972	10.500	5.721	4.779	46%
	7.0	LOGISTICS	2414	406,394				230.600	148.988	81.612	35%
	36 37	Planetocio	24.sep.14	19,222 12,413	79			17.500	17.500	0.000	0%
	38	Bauhaus Hotel	4.dec.14 24.abr.15	10,447	35 21			34.400 15.500	19.550 8.500	14.850 7.000	43% 45%
	39			21,111	540					24.500	45%
	40	Las Mercedes Víapark	23.sep.15 15.apr.16	21,111 15,744	1,500			50.200 21.600	25.700 10.100	11.500	53%
	40	OTHER	15.dpr.lb	78,937	3,40			139.200	81.350	57.850	42%
		TOTAL PORTFOLIO		764,624	8,99	3 1,206.900	1,233.260	1,489.300	893.819	595.481	40%





2016 **ACQUISITIONS**

TOTAL 2016 INVESTMENT

€324m

CONTINUED DISCIPLINED AND PROFITABLE INVESTMENT APPROACH

JOSEFA VALCÁRCEL 24



Asset Class: Offices Location: Madrid €13m / €2,300 sqm Price: GLA: 5,652 sqm



Office building located in a well established office submarket.

Relative low capital value for surrounding área.

88% occupation by single multinational tenant.

Excellent visibility from A2 Highway.

P. SOMPORT



Asset Class: Offices Location: Madrid €19m⁽¹⁾ / €1,056 sqm Price: GLA: 18,000 sqm



Off market opportunity to purchase 22,000 sqm of office in Madrid.

Located in the heart of Las Tablas BD. considered as the extensión of Paseo de la Castellana.

> Acquired -32% below replacement cost(1).

VIAPARK



Asset Class: Retail Location: Almería €20m / €1,270 sam Price: GLA: 15,744 sqm



Retail warehouses strategically located between Almeria and Roquetas de Mar with catchment area of 0.4 million inhabitants.

100% occupation by four multinantional tenants with higly attractive returns.

> Acquired -16% below replacement cost(1).

S. FERNANDO DE HENARES



Asset Class: Logistics Location: Madrid €43m / €585 sqm Price: GLA: 73,464 sqm



Logistics warehouses (73,000 sgm) located in San Fernando de Henares -Madrid's first logistics ring.

Turnkey Project expected to be delivered in H2 2017 with LEED certification.

> Acquired -10% below replacement cost(1).



2016 **ACQUISITIONS (CONT'D)**

CONTINUED DISCIPLINED AND PROFITABLE INVESTMENT APPROACH

TOTAL 2016 INVESTMENT

€324m

SAGASTA 33



Acquisition Date Nov-16 Asset Class: Offices Location: Madrid Price: €42m / €5,925 sam GLA: 7,054 sam



McKinsey & Co headquarters in Madrid CBD

Acquired 25% below comparable transactions

90% let with substantial rental uplift in the short term

Excellent visibility and public transportation

LIM LOGISTICS



Acquisition Date Nov-16 Asset Class: Logistics Location: Madrid Price: €14m / €506 sam GLA: 28,036 sqm (two assets)



Located in Madrid's Henares Corridor (2nd ring) and Alcala de Henares (1st ring)

Both of them 100% let to single tenants

Substantial rental uplift in the short term

ALMAGRO 9



Acquisition Date Dec-16 Asset Class: Offices Location: Madrid Price: €124m / 8,215 sgm GLA: 15,094 sam



Trophy asset acquired in Madrid's Prime CBD

Acquired 24%-30% below comparable transactions

100% let to a multinational single tenant

Complex off-market opportunity to acquire 15,000 sam in Madrid's Prime CBD

LUCA DE TENA 7



Acquisition Date Dec-16 Asset Class: Offices Location: Madrid €35m / €2,310 sqm (1) Price: GLA: 10,147 sam



Off-market sale and lease back operation to acquire an office building in a well stablished sub-market

> 100% let with a 5 year compulsory term

Ca. 10,000 sgm of additional buildable area

Great visibility from the A2

2017 **ACQUISITIONS**

2017 YTD ACQUISITIONS OVERVIEW

TOTAL 2017 YTD INVESTMENT

€138m

PSA SOMPORT



Acquisition Date Jan-17 Asset Class: Offices Madrid Location: Price: €41.5m / €4,472 sam GLA: 9,280 sam



Off-market transaction

100% let with 10-year compulsory term and c. 8% NIY

Located in the heart of Las Tablas BD. considered as the extension of Paseo de la Castellana

CEDRO



Acquisition Date Jan-17 Offices Asset Class: Location: Madrid Price: €43.5m / €2,554 sam 17,032 sam GLA:



Institutional office building located in the Arroyo de la Vega sub-market

87% leased, primarily to a technological consultancy company

Relative low capital value for surrounding area, with significant rental upside potential in the short term

MIGUEL ANGEL



Acquisition Date Feb-17 Asset Class: Offices Location: Madrid €53.4m / €6,645 sqm (1) Price: GLA: 8,036 sqm



Office building located in the Prime CBD of Madrid

Complex transaction (4 different sellers) closed in less than 6 weeks

Significant reversionary potential through asset repositioning







CASE STUDY REPOSITIONING AND LEASING

MANUEL DE FALLA

INVESTMENT RATIONALE

- Freestanding low-rise office building in Madrid's Prime CBD
- 2. Full repositioning project completed, and delivered with LEED Gold certification end September 2016
- 3. Highly efficient building with high ceilings and spacious floor plates
- 4. In advanced negotiations to lease the entire building to a single tenant

Upon acquisition - Q4 2014



Works completed end September 2016 (Marketing started in Q4 2016)



Total investment: €31.0 million 4,956 €/sqm





CASE STUDY IMPROVEMENTS

AVENIDA DE LA VEGA

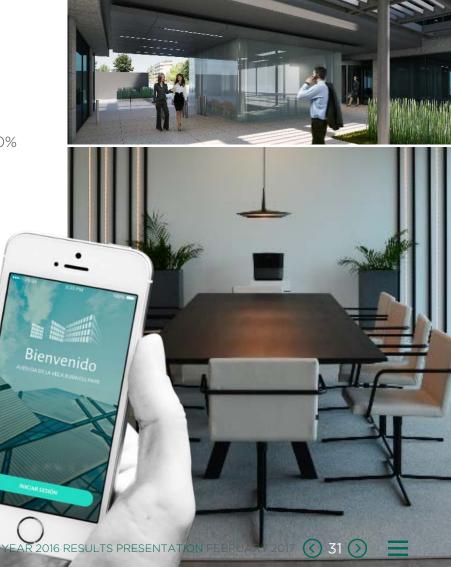
INVESTMENT RATIONALE

1. High quality business park with excellent visibility from A1 motorway

2. The refurbishment and implementation of technology has attracted interest and increased building's occupancy to 100%

3. Completed in Q4 2016 with LEED Gold certification

Renogotiations:	15,235 sqm (67% of GLA)				
New Leases:	4,667 sqm (21% of GLA)				
Asset occupation at acquisition:	74%				
Asset occupation upon works completion:	100%				
Additional & secured rent:	ca. EUR 3.5 million				





CASE STUDY REPOSITIONING

JUAN IGNACIO LUCA DE TENA 14

INVESTMENT RATIONALE

- 1. Freestanding office building opposite Banco Popular's new global HQ (due to complete simultaneously)
- 2. Refurbishment project underway, repositioning the building with LEED Gold certification
- 3. Façade replacement will change the building's entire image and design
- 4. To be leased to single tenant

PRIOR REDEVELOPMENT (June 2016)



POST REDEVELOPMENT (March 2017)



Acq price: 2,117 €/sqm



+ Capex: 436 €/sqm

Total inv.: 2,553 €/sqm





CASE STUDY REPOSITIONING

D. RAMÓN DE LA CRUZ

INVESTMENT RATIONALE

- 1. Reposition Project due to be delivered in Q1 2017 with LEED gold certification
- 2. 100% of office space advanced negotiations with a blue-chip companies
- 3. Large quality office building located in Madrid's CBD with free-hight of 3.5 meters in floorplates of over 2,000 sqm unusual features in the city centre

PRIOR REDEVELOPMENT (July 2016)



POST REDEVELOPMENT (March 2017)




Acq price: 3,545 €/sqm

+ Capex: 440 €/sqm

Total inv.: 3,985 €/sqm





CASE STUDY REPOSITIONING

AV. DE BRUSELAS

INVESTMENT RATIONALE

- 1. Highly visible large office building in A1 office market
- 2. Floor plates of over 2,000 sgm, ideal for corporate HQ
- 3. Major redevelopment project to repositioning the building with LEED Gold certification. Works started in December 2016
- 4. To be leased to single tenant, taking advantage of lack of large class A office buildings currently available

PRIOR REDEVELOPMENT (November 2016)



POST REDEVELOPMENT (Expected H1 2018)



Acq price: 1,890 €/sqm

+ Capex: 605 €/sqm

Total inv.: 2.495 €/sqm









DISCLAIMER

This document has been prepared by Axiare Patrimonio Socimi, S.A. (the "Company") for information purposes only and it is not a regulated information or information which has been subject to prior registration or control by the Spanish Securities Market Commission. This document neither is a prospectus nor implies a bid or recommendation for investment.

This document includes summarized audited and non-audited information. The financial and operational information, as well as the data on the acquisitions which have been carried out, included in the presentation, correspond to the internal recordings and accounting of the Company. Such information may have been subject to audit, limited review or any other control by an auditor or an independent third party. Therefore, this information may be modified or amended in the future.

The information contained herein has been obtained from sources that Axiare considers reliable, but Axiare does not represent or warrant that the information is complete or accurate, in particular with respect to data provided by third parties.

Neither the Company nor its legal advisors and representatives assure the completeness, impartiality or accuracy of the information or opinions included herein. In addition, they do not assume responsibilities of any kind, whether for misconduct or negligence, with regard to damages or loss that may derive from the use of this document or its contents. The internal analysis have not been subject to independent verification. This document may include forward-looking representations or statements on purposes, expectations or forecasts of the Company or its management up to the date of release of this document. Said forward-looking representations and statements or forecasts are mere value judgments of the Company and do not imply undertakings of future performance. Additionally, they are subject to risks, uncertainties and other factors, which were unknown or not taken into account by the time this document was produced and released and which may cause such actual results, performance or achievements, to be materially different from those expressed or implied by these forward-looking statements

Under no circumstances the Company undertakes to update or release the review of the information included herein or provide additional information. Neither the Company nor any of its legal advisors or representatives assume any kind of responsibility for any possible deviations that may suffer the forward-looking estimates, forecasts or projections used herein.

This document discloses neither all risks nor other material issues regarding the investment on the shares of the Company. The information included in

this presentation is subject to, and should be understood together with, all publicly available information. Any person acquiring shares of the Company shall do so on their own risk and judgment over the merits and suitability of the shares of the Company, after having received professional advisory or of any other kind that may be needed or appropriate but not only on the grounds of this presentation. By delivering this presentation, the Company is not providing any advisory, purchase or sale recommendation, or any other instrument of negotiation over the shares or any other securities or financial instrument of the Company. This document does not constitute an offer, bid or invitation to acquire or subscribe shares, in accordance with the provisions of article 30.bis of Law 24/1998, of July 28th, on the Securities Market, and/or the Royal Decree 1310/2005, of November 4th and their implementing regulations. Furthermore, this document does not imply any purchase or sale bid or offer for the exchange of securities or a request for the vote or authorization in any other jurisdiction. The delivery of this document within other jurisdictions may be forbidden. Consequently, recipients of this document or those persons receiving a copy thereof shall become responsible for being aware of, and comply with, such restrictions.

By accepting this document you are accepting the foregoing restrictions and warnings.

All the foregoing shall be taking into account with regard to those persons or entities which have to take decisions or issue opinions relating to the securities issued by the Company. All such persons or entities are invited to consult all public documents and information of the Company registered within the Spanish Securities Market Commission.

Neither the Company nor any of its advisors or representatives assumes any kind of responsibility for any damages or losses derived from any use of this document or its contents.







