

COMISIÓN NACIONAL DEL MERCADO DE VALORES


Madrid, 30 de octubre de 2015

Muy Sres. nuestros:

ACCIONA adjunta presentación en ingles que se seguirá en la multiconferencia de hoy a las 11:00AM. La presentación podrá ser seguida vía webcast a través de la Web de ACCIONA (www.acciona.es).

Atentamente,

Jorge Vega-Penichet López Secretario del Consejo de Administración



9 M 2015 JANUARY - SEPTEMBER

Disclaimer

This document has been prepared by ACCIONA, S.A. ("ACCIONA" or the "Company") exclusively for use during the presentation of financial results for the first 9 months of 2015 (9M 2015). Therefore it cannot be disclosed or made public by any person or entity with an aim other than the one expressed above, without the prior written consent of the Company.

The Company does not assume any liability for the content of this document if used for different purposes thereof.

The information and any opinions or statements made in this document have not been verified by independent third parties, nor audited; therefore no express or implied warranty is made as to the impartiality, accuracy, completeness or correctness of the information or the opinions or statements expressed herein.

Neither the Company, its subsidiaries or any entity within ACCIONA Group or subsidiaries, any of its advisors or representatives assume liability of any kind, whether for negligence or any other reason, for any damage or loss arising from any use of this document or its contents.

The information contained in this document on the price at which securities issued by ACCIONA have been bought or sold, or on the performance of those securities, cannot be used to predict the future performance of securities issued by ACCIONA.

Neither this document nor any part of it constitutes a contract, nor may it be used for incorporation into or construction of any contract or agreement.

IMPORTANT INFORMATION

This document does not constitute an offer or invitation to purchase or subscribe shares, in accordance with the provisions of the Spanish Securities Market Law (Law 24/1988, of July 28, as amended and restated from time to time), Royal Decree-Law 5/2005, of March 11, and/or Royal Decree 1310/2005, of November 4, and its implementing regulations.

In addition, this document does not constitute an offer of purchase, sale or exchange, nor a request for an offer of purchase, sale or exchange of securities, nor a request for any vote or approval in any other jurisdiction.

Particularly, this document does not constitute an offer to purchase, sell or exchange or the solicitation of an offer to purchase, sell or exchange any securities.

FORWARD-LOOKING STATEMENTS

This document contains forward-looking information and statements about ACCIONA, including financial projections and estimates and their underlying assumptions, statements regarding plans, objectives and expectations with respect to future operations, capital expenditures, synergies, products and services, and statements regarding future performance. Forward-looking statements are statements that are not historical facts and are generally identified by the words "expects", "anticipates", "believes", "intends", "estimates" and similar expressions.

Although ACCIONA believes that the expectations reflected in such forward-looking statements are reasonable, investors and holders of ACCIONA shares are cautioned that forward-looking information and statements are subject to various risks and uncertainties, many of which are difficult to predict and generally beyond the control of ACCIONA, that could cause actual results and developments to differ materially from those expressed in, or implied or projected by, the forward-looking information and statements. These risks and uncertainties include those discussed or identified in the documents sent by ACCIONA to the Comisión Nacional del Mercado de Valores, which are accessible to the public.

Forward-looking statements are not guarantees of future performance. They have not been reviewed by the auditors of ACCIONA. You are cautioned not to place undue reliance on the forward-looking statements, which speak only as of the date they were made. All subsequent oral or written forward-looking statements attributable to ACCIONA or any of its members, directors, employees or any persons acting on its behalf are expressly qualified in their entirety by the cautionary statement above. All forward-looking statements included herein are based on information available to ACCIONA, on the date hereof. Except as required by applicable law, ACCIONA does not undertake any obligation to publicly update or revise any forward-looking statements, whether as a result of new information, future events or otherwise.

9M 2015 (acciona #ACCIONAresults



Table of contents

- 1. 9M 2015 key highlights
- 2. Group financial information
- 3. Energy
- 4. Infrastructure
- 5. Other activities
- 6. Closing remarks

Appendix

9M 2015 key figures

	(€m)	% Chg.	
Revenues	4,946	4.6%	
EBITDA	883	14.4%	
EBIT	501	17.9%	
Ordinary EBT	248	69.5%	
Ordinary capex	128	-60.0%	
NFD (vs Dec 14)	5,367	1.4%	

AWP - Nordex transaction

Acciona Windpower ("AWP") and Nordex ("Nx") combine to create a new industry leader, European-based, with a strong global footprint and a sustainable market position

Combined volume of ~2.8GW in 2015E

Clear ambition to be amongst the five largest global WTG manufacturers

High degree of complementarity: geographical, technological and customer base

The enlarged business will be backed by ACCIONA as its strategic shareholder and as a major long-term client

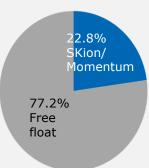
Nordex and AWP





- German listed company with ~€2.4bn¹ market cap
- Headquartered in Hamburg
- Production operations centralized in Rostock (Germany): WTG assembly and blade production
- ~80%² of order intake in EMEA
- Product range → Wind turbines between 2.4MW & 3.3MW covering all wind classes
- ~3,000 employees





SKion/Momentum : holding companies of Quandt family

- Spanish company 100% subsidiary of ACCIONA
- Four turbine assembly plants in Spain, USA and Brazil and a **new plant under construction** in India. **Blade manufacturing** plant in Spain
- 94%³ of order intake in Americas
- Most competitive COE in 3.0MW WTG segment, for all wind classes
- ~1,400 employees
- AWP launched its **first prototype** in **2000**. As of today, it has installed and has orders totaling 6.7**GW**



¹ As of 29th October 2015

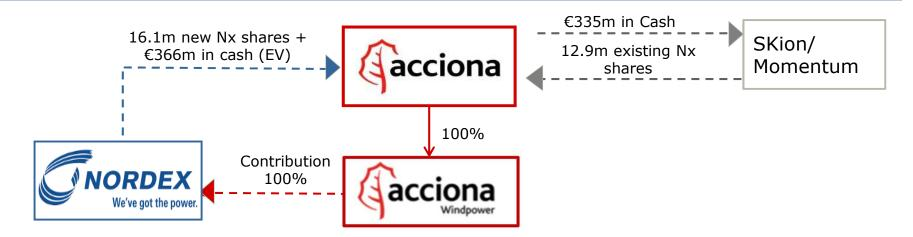
² As of 2014

³ As of 2015E

AWP and Nordex transaction

AWP and Nordex combine to create a new industry leader, European-based, with a strong global footprint and a sustainable market position

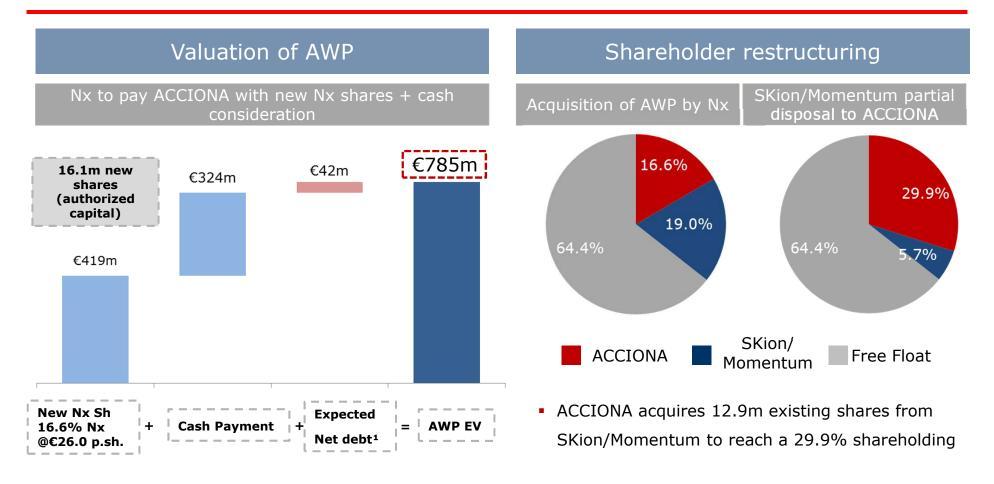
Transaction structure



- ACCIONA contributes AWP to Nx
- Nx remains listed in Frankfurt Stock Exchange
- AWP is contributed for a total EV of €785m in exchange for 16.1m new Nx shares (16.6% stake) + €366m cash consideration
- Simultaneously, ACCIONA will acquire 12.9m existing Nx shares from SKion/Momentum for €335m in cash, increasing its stake in the company to 29.9%
- SKion/Momentum will retain a 5.7% stake in Nx

acciona 9M 2015

AWP and Nordex transaction



EV: €785m / Equity value: €743m

Expected capital gain²: €675m

015 Gacciona

¹ Net debt and other adjustment estimates as of 31.12.2015. 2Expected capital gain assuming financial debt & other adjustments of €42m

Transaction rationale

The combination of AWP and Nx creates value and reduces future market risk

Strategic shareholder

Nx backed by ACCIONA, with a vision for sustainable, long-term value creation and a proven capability to develop greenfield projects

Leadership

AWP and Nx con



AWP and Nx combined to become top 5 onshore WTG

Value creation 3

Synergies worth ~€95m p.a. from 2019E driving profitability

Complementarity

Compelling fit with respect to scale, geography and product platforms

Transaction remarks

The combination of AWP and Nx creates value and reduces future market risk

Compelling fit with respect to scale, geography and product platforms

Strong **synergies** from 2019E (>€95m)

The combined entity will be backed by **ACCIONA** as its **strategic** shareholder

Corporate governance and MB/SB composition ensures continuity of Nx leveraging on ACCIONA as its new anchor shareholder

Pioneers in the consolidation of the WTG industry

Group: Capex by division

Capex breakdown By division

(€m)	Capex				
	Jan-Sep 14	Jan-Sep15			
Energy	265	78			
Infrastructure	68	44			
Construction	51	21			
Water	7	15			
Service	10	9			
Other Activities	-13	5			
Net ordinary capex	320	128			
Extraordinary divestments	-110	-51			
Total net capex	210	77			

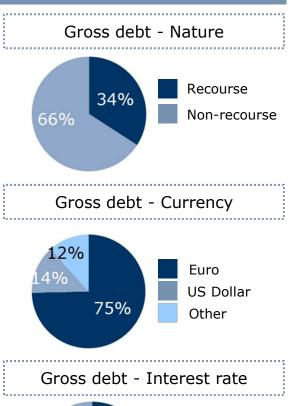
Key highlights

- Ordinary capex down 60% vs 9M 2014 levels
- Energy captures most of the investment effort (61%):
 - Residual capex related to the completion of the 138MW Gouda windfarm in South Africa
 - Installation of 30MW windfarm in Poland
 - Construction of 247MW PV plant to be initiated in Q4
- Capex of the construction division mainly related to concessions: Toowoomba (Australia) and Ruta 160 (Chile)

Group: Debt breakdown by division and nature

Group debt breakdown

	31-Dec-14		30	0-Sep-15		
(€m)	Net debt	Recourse debt	Non- recourse debt	Gross debt	Cash + C. Equiv.	Net debt
Energy	4,653	1,266	4,044	5,310	-883	4,426
Infrastructure	252	504	498	1,002	-628	373
Construction	119	407	372	779	-489	290
Water	111	50	119	169	-122	46
Services	23	47	7	55	-17	37
Other businesses	145	29	152	181	-112	69
Corporate	243	632	0	632	-134	498
Total	5,294	2,431	4,694	7,125	-1,758	5,367
Average cost of debt	5.6%					5.5%



9M 2015 net debt 1.4% higher than as of FY 2014

Fixed

Variable

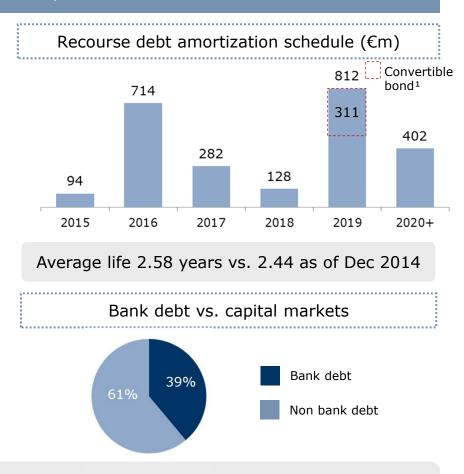
73%

27%

Group: Recourse debt & liquidity

Recourse debt: €2,431m

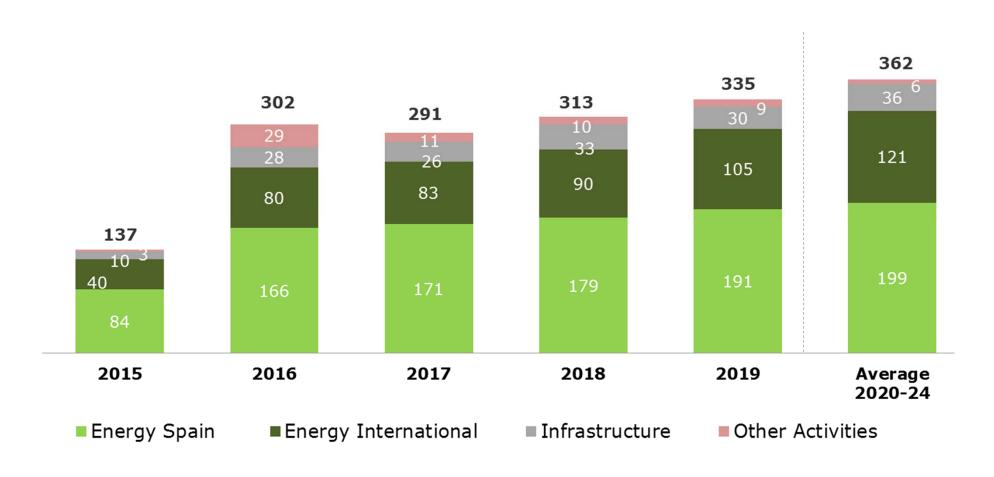
Recourse debt (€m)	30-Sep-15
Bank debt	947
Commercial paper programme	346
Bonds	292
Convertible bond	311
Other (ECAs, Supranationals)	535
Capital markets	1,484
Recourse debt	2,431
Liquidity (€m)	30-Sep-15
Cash	1,758
Available committed credit lines	1,879
Total liquidity	3,637



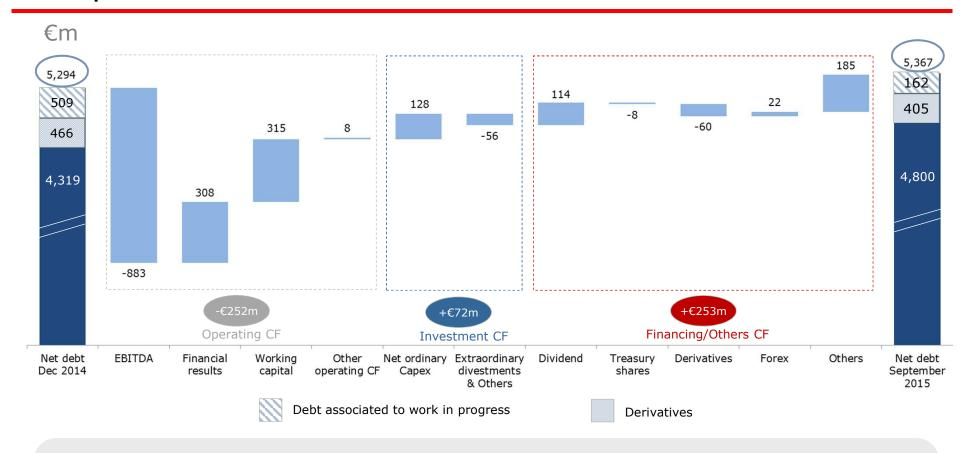
Cash + undrawn corporate credit lines of €3.6bn

Group: Non-recourse debt amortization schedule

Principal repayment schedule 2015-2024 (€m)



Group: Net debt evolution



ACCIONA Real Estate → Debt refinancing and capitalization increased consolidated debt Increase in WC driven by reimbursement of Spanish previous regulatory framework feed in tariff On track to continue to improve leverage ratios by year-end

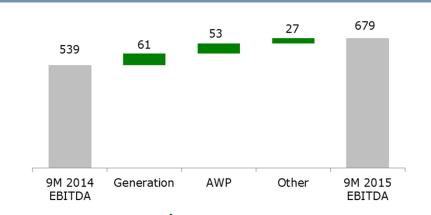
9M 2015

Energy: Key figures

Key figures

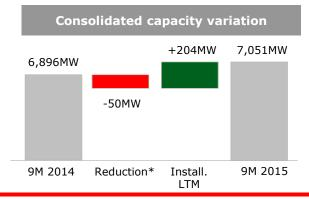
(Million Euro)	Jan-Sep 14	Jan-Sep15	Chg.	Chg. (%)
Revenues	1,526	2,097	571	37.4%
EBITDA	539	679	141	26.1%
Margin (%)	35.3%	32.4%		

EBITDA evolution (€m)



Capacity

Consolidated installed capacity exceeds
 7GW following the installations of 204MW in LTM



Production

Consolidated production slightly above vs 9M 2014 → new capacity and higher solar load factor compensated lower hydraulicity

Consolidated TWh	Jan-Sep15	Chg. (%)
Wind Spain	5.53	4.3%
Wind International	4.86	5.5%
Hydro	1.79	-24.0%
Solar and other	0.936	19.9%
TOTAL	13.11	0.5%

Industrial & Develop.

Net improvement of €81m relative to
 9M 2014, boosted by AWP turnaround

EBITDA (€m)	Jan-Sep15	Chg. (€m)
Windpower	68	+53
D&C¹	-1	+25
TOTAL	68	+81

¹ Development and Construction

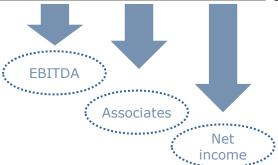
^{*} Includes a reduction of 9MW of cogeneration and the disposal of 41MW of hydro

Energy: Installed capacity and under construction

Installed MW + Under construction MW @ 9M 2015

MAN		Installed MW			
MW	Total	l Consolidated Eq accounted Net		Net	Consolidated
Wind Spain	4,743	3,466	619	4,074	5
Wind international	2,465	2,225	48	1,462	0
Conventional Hydro	640	640	0	640	0
Hydro special regime	248	248	0	248	0
Solar Thermoelectric	314	314	0	262	0
Biomass	61	61	0	59	0
Solar PV	143	97	30	55	0
TOTAL	8,614	7,051	697	6,801	5

- Construction of 247MW El Romero Solar PV plant in Chile to start in Q4
- Expected to be operational in 2H 2017 with a total estimated capex of \$343m



Energy: ACCIONA Windpower

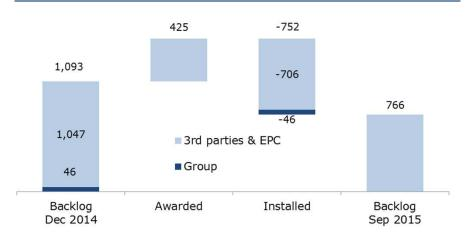
Key figures

(Million Euro)	Jan-Sep 14	Jan-Sep15	Chg.	Chg. (%)
Revenues	467	762	294	63.0%
EBITDA	15	68	53	n.m.
Margin (%)	3.2%	8.9%		

Key highlights

- Revenues increase more than 1.6x vs 9M 2014
- EBITDA improves +€53m
- AWP installs 752MW in 9M 2015 vs 528MW in 9M 2014
 - 100% international
 - 93% 3MW turbine
 - 94% for third party clients
 - 6% for ACCIONA group

Backlog evolution (MW)



425MW awarded in 9M 2015

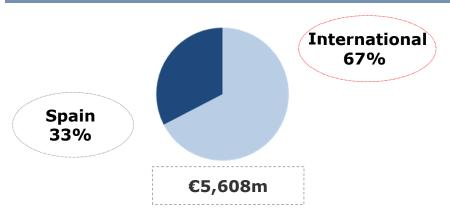
- → 100% for third party clients
 - → 100% 3MW turbine

Construction: Key figures and backlog

Key figures

(Million Euro)	Jan-Sep 14	Jan-Sep15	Chg.	Chg. (%)
Revenues	1,884	1,620	-263	-14.0%
EBITDA	88	68	-20	-22.5%
Margin (%)	4.7%	4.2%		

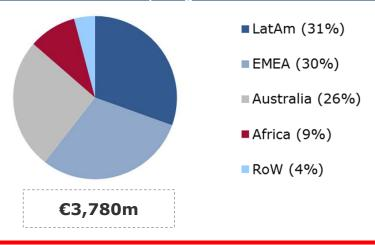
Construction backlog 9M 2015



Key highlights

- EBITDA decreased vs 9M 2014
- Concessions: Revenues & EBITDA up 5% and 23% respectively vs 9M 2014
- ACCIONA's consortium awarded design, construction, financing and operation & maintenance of 41km bypass highway in the city of Toowoomba (Australia) → total project value AU\$4.2bn (50% share)
- Post Q3 ACCIONA awarded the 2nd phase of Line 1 of the Quito Metro. → total project value €1.4bn (50% share)

International backlog 9M 2015 By region



Infrastructure: Concessions





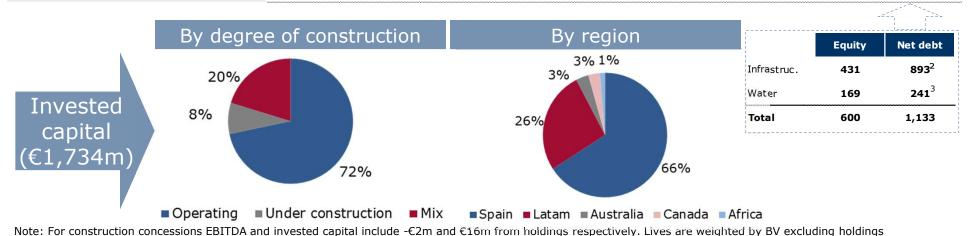








	Road	Rail	Canal	Port	Hospital	Water	TOTAL
# of concessions	13	2	1	1	6	54	77
Proportional EBITDA 9M 2015 (€m)	55	2	3	0	19	55	133
Consolidated EBITDA 9M 2015 (€m)	28	0	0	0	11	16	52
Average life (yrs)	33	35	30	30	28	n.m.	n.m.
Average consumed life (yrs)	9	6	9	10	7	n.m.	n.m.
Invested capital¹ (€m)	898	46	62	17	284	410	1,734



¹ Invested capital: Capital contributed by banks, shareholders and others finance providers

² Debt figure includes net debt from concessions accounted by the equity method (€571m)



³ Debt figure includes net debt from water concessions accounted by the equity method (€151m)

Water and Service

Water: key figures

(Million Euro)	Jan-Sep 14	Jan-Sep15	Chg.	Chg. (%)
Revenues	329	300	-29	-8.9%
EBITDA	20	23	3	16.0%
Margin (%)	6.1%	7.7%		

Service: key figures

(Million Euro)	Jan-Sep 14	Jan-Sep15	Chg.	Chg. (%)
Revenues	523	541	19	3.6%
EBITDA	21	22	1	3.4%
Margin (%)	4.1%	4.1%		

Key highlights

- EBITDA up 16.0% to €23m
- Water backlog stands at €9.7bn: D&C: €0.6bn; O&M: €9.1bn
- Q3: awarded the construction and commissioning of a new water purification plant in Bucaramanga (Colombia)→ project budget \$14m
- Post Q3: awarded the end-to-end management of the water system in Divinopolis (Brazil) → 26-year concession → project budget ~BRL420m (~€97m)

Key highlights

- ACCIONA Service includes: facility services, airport handling, waste management, logistic services and other
- Revenues up 3.6% to €541m boosted by higher volumes at facility services
- EBITDA up 3.4% vs 9M 2014

9M 2015 (acciona 21

Other activities

Other activities: key figures

(Million Euro)	Jan-Sep 14	Jan-Sep15	Chg.	Chg. (%)
Revenues	547	472	-74	-13.6%
EBITDA	102	89	-13	-12.9%
Margin (%)	18.7%	18.9%		

Other activities: EBITDA breakdown

(Million Euro)	Jan-Sep 14	Jan-Sep15	Chg.	Chg. (%)
Trasmediterranea	30	38	9	29.3%
Real Estate	4	3	-1	-16.7%
Bestinver	71	48	-23	-32.0%
Corp. & other	-2	0	1	n.m
EBITDA	102	89	-13	-12.9%

Key highlights

Trasmediterranea:

- Trasmediterranea's revenues up 1.4% to €335m
- EBITDA increases by €9m mainly due to higher volumes, lower fuel cost in the period and improvement in fleet efficiency

Bestinver:

- AUM stood at €4,963m as of September 2015
- Bestinver reported EBITDA of €48m on lower AUM

Closing remarks

Strong 9M 2015 results ...

- ✓ Group revenues €4,946m (+5%)
 - ✓ Group EBITDA €883m (+14%)
 - ✓ Group EBT €248m (+19%)

... on the back of a strong performance of the Energy business

✓ Revenues €2,097m (+37%) and EBITDA €679m (+26%)

... based on growth of international generation + significant improvement of AWP

Net **Financial Debt** €5,367m up 1.4% vs. Dec 2014

On track to deliver improvement in leverage ratios

AWP and **Nordex** combine to create a new industry leader

9M 2015 (acciona 23

Appendix

Energy: Capacity under the accounting equity method


Detail of capacity accounted under the equity method

	9M 2015 (proportional figures)				
30-Sep-15	MW	GWh	EBITDA	NFD	Average COD
Wind Spain	619	1,069	46	225	2005
Wind International	48	90	4	11	2005
Australia	32	61	2	7	2005
Hungary	12	19	1	4	2006
USA	4	9	0	0	2003
Solar PV	30	50	18	90	2008
Total equity accounted	697	1,209	68	326	2006

Energy: Wind drivers by country

Wind prices (€/MWh) and Load factors (%)

		9M 2015		9M 20:	9M 2014	
		Av. price (€/MWh)	LF (%)	Av. price (€/MWh)	LF (%)	Av. price (€/MWh)
	Spain Average	65.4	25.0%	54.0	24.5%	21.3%
	Spain - Regulated	75.1		64.2		
	Spain - Not regulated	44.9		32.9		
*	Canada	57.5	28.6%	53.4	30.8%	7.7%
	USA	49.2	34.1%	44.9	39.2%	9.6%
•	India	53.5	30.4%	47.4	33.8%	12.9%
*	Mexico	65.1	45.5%	52.3	40.8%	24.4%
	Costa Rica	84.9	76.0%	n.m.	n.m.	n.m.
*	Australia	71.6	36.3%	69.3	35.0%	3.3%
#==	Greece	84.5	24.4%	87.8	28.5%	-3.8%
	Poland	92.3	25.4%	95.2	22.8%	-3.0%
	Croatia	104.4	30.4%	103.6	29.5%	0.8%
(*)	Portugal	105.6	27.5%	106.1	29.6%	-0.5%
	Hungary	111.4	25.2%	110.7	22.7%	0.6%
	Italy	144.4	16.9%	147.8	17.2%	-2.3%
*	Chile	94.1	24.6%	n.m.	n.m.	n.m.



9 M 2015 JANUARY - SEPTEMBER