

2017 RESULTS PRESENTATION February, 27th 2018



Legal Notice



This presentation is the exclusive property of INMOBILIARIA DEL SUR. S.A. (INSUR). Its total or partial reproduction is strictly prohibited and it is covered by current law. Offenders will legally prosecuted both in Spain and abroad. The use. copy. reproduction or sale of this publication may only be undertaken with the explicit authorization in writing by INSUR. This document has been drawn-up by INSUR. exclusively for use in the presentation of results of the Grupo Consolidado Inmobiliaria del Sur S.A. corresponding to the 2017 Results.

This document is purely informative and does not constitute an acquisition. exchange or sales offer. nor an invitation to form a purchase offer on securities issued by the Company. Except for financial information included in this document (which has been taken from the 2017 Consolidated Accounts of Inmobiliaria del Sur S.A. audited by Deloitte). the document contains statements on intentions. expectations and future prospects. All declarations. except those based on past data. are future declarations. including those regarding our financial position. business strategy. management plans and objectives for future operations. These intentions. prospects or forecasts are subject. as such. to risks and uncertainties, which may determine that what actually occurs does not correspond to them. These risks include the evolution and competition of the real estate sector, preferences and expenditure and investment trends of consumers and their access to credit, economic, financing and legal conditions, plus others. The risks and uncertainties that could possibly affect information provided, are difficult to predict. The information included in this document has not been checked or revised by INSUR auditors. The Company assumes no obligation to revise or publicly update these declarations, in the event of changes or unforeseen events, that may affect them. The Company provides information on them and other factors that may affect future declarations, the business and financial results of INSUR Group, in the documents presented before the Spanish National Stock Exchange Commission. Anyone interested is invited to consult these documents.

INSUR. its subsidiaries or other companies of the group or companies in which INSUR has an interest. will not be held responsible. regardless of whether negligence of any other circumstance is involved. for damage or loss that may arise from the improper use of this document or its contents.

Index



I. EXECUTIVE SUMMARY
II. REAL ESTATE DEVELOPMENT ACTIVITY
III. REAL ESTATE DEVELOPMENT ACTIVITY – RIO 55 MADRID BUSINESS PARK
IV. RENTAL ACTIVITY
V. CONSTRUCTION AND PROJECT MANAGEMENT
VI. DEBT, GAV, NAV & LTV
VII. SHARE PRICE EVOLUTION
VIII. MACRO ENVIRONMENT

Executive Summary. Key aspects



+77.6% **REAL ESTATE DEVELOPMENT ACTIVITY BOOST**

Pre-sales increase



RENTAL ACTIVITY **DECREASE IN VACATE RATIO**

24% vs 33% (Dec 16)

84.6M€ **REVENUES**

+47.5%

12.1M€

ADJUSTED EBITDA

+0.1%

11.0M€

OPERATING PROFIT

+0.2%

4.2M€

NET PROFIT

+6.7%

25.6 M€

CONSTRUCTION ACTIVITY

+371.8%

REVENUES

2.5 M€

PROJECT MANAGEMENT **ACTIVITY REVENUES**

+71.8%

177.6 M€

NET FINANCIAL DEBT

-6.3%

M€ = Million €



Executive Summary. 2017 Results

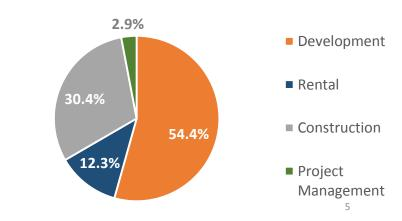


M€	2017	2016	Variation
Revenues	84.6	57.3	+47.5%
Real Estate Development	46.0	40.0	+15.2%
Rental	10.4	10.5	-0.7%
Construction	25.6	5.4	+371.8%
Project Management	2.5	1.4	+71.8%
EBITDA	13.6	14.5	-5.9%
ADJUSTED EBITDA	12.1	12.0	+0.1%
OPERATING PROFIT	11.0	11.0	+0.2%
PBT	5.7	5.2	+9.7%
NET PROFIT	4.2	3.9	+6.7%
PRE-SALES (Real Estate			
Development)	135.4	76.2	+77.6%
OCCUPANCY RATE (Rental)	76%	67%	



- Net profit affected by the strong investment in growth of the development activity - personnel expenses (+21.3%) and other operating costs (+29,2%) - and the higher contribution of construction, with smaller margin
- Excellent presales evolution
- Occupancy rate improves

Revenues by business line



Executive Summary. 2017 highlights



- ✓ Good progress in the strategic plan fulfillment:
 - ✓ **Strong boost in the real estate development** activity: 1,963 houses under development, of which 797 are already under construction
 - ✓ Rental diversification: Río 55 Madrid Business Park
 - ✓ Financial sources diversification: debt issuance program (MARF)
 with a maximum outstanding balance of 20 M€
 - ✓ **Recovery of the occupancy rate**: 76% as of December 2017
- ✓ Corporate restructuring of the development activity by transfering to Insur Promoción Integral S.L.U the assets and subsidiaries which develop this activity
- ✓ In 2017, in order to provide more liquidity to the stock, the Company **sold treasury stock** corresponding to the 5.89% of the share capital. At December 2017, the Company holds treasury stock corresponding to the 0.78% of the capital

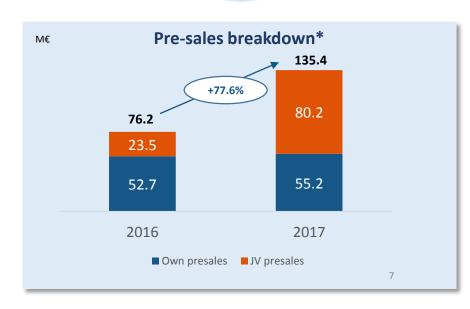
Real Estate Development Activity boost shown in presales figure







- Real Estate development keeps growing at a faster pace
- Total accumulated presales at the end of 2017 amount to 135.4 M€, a 77.6% higher than in 2016
- 203 units were delivered in 2017 versus 147 houses delivered in 2016
- The Group currently has 1,963 houses under development of which 797 are under construction and 468 are already sold



^{*}It includes JVs development pre-sales as they are managed by Grupo Insur

Real Estate Development Ongoing developments and land portfolio





Ongoing Developments

1.963 ongoing units

- 132 housing units completed of which 101 are pending to be sold and 31 to be delivered.
- 28 ongoing developments (15 in West Andalucía, 9 in Málaga and Costa del Sol and 4 in Madrid) totaling 1,670 units:
 - 381 housing units underway directly by Insur with a development potential of 47,540 sqm.
 - 1,289 housing units underway through JVs (with Insur holding a 50% share), with a development potential of 188,770 sqm.
- 161 housing units under management and construction (delegated development) for Altamira Real Estate that will be delivered within the next months.
- Development of a Business Park in Madrid Rio covering 28,159 sqm above ground level (2 office buildings each covering approximately 14,000 sqm).

В

Land Portfolio

2,652 units

- Lots acquired in the period 2014-2017:
 - 95,000 sqm of buildable plots for residential use, 880 units
 - 30,000 sgm of buildable plots for hotel use.
 - 26,000 sqm of buildable plots for tertiary use.
 - Long-term purchase options on 12 plots with a building potential of 208,148 sqm (1,772 housing units).

Ongoing Developments



Land Portfolio

TOTAL OF 4,615 UNITS

Real Estate Development Own projects



Figures as of January 2018

PROJECTS UNDER CONSTRUCTION

Development	Location	Building potential	No. of homes	Volume of sales (M€)	Planned delivery	Units sold
Jardines de Arco Norte 3*	Dos Hermanas (Sevilla)	3,140	27	5.1	2018	20
Edificio Galileo*	Mairena del Aljarafe (Sevilla)	5,390	42	8.1	2018	29
La Reserva - El Rompido*	Cartaya (Huelva)	6,582	66	14.8	2018	41
Moscatelares*	San Sebastián de los Reyes (Madrid)	5,847	38	15.9	2018/19	36
Plaza del Teatro*	Málaga	7,032	57	28.6	2019	29
Jardines de Santa Ana III*	Dos Hermanas (Sevilla)	4,862	35	8.2	2019	7
Conde de Zamora*	Córdoba	10,296	81	20.6	2019	18
		43,149	346	101.3		180 (48.92%)

PROJECTS UNDER DEVELOPMENT

	Development		Location	Building potential	No. of homes	Volume of sales (M€)	Planned delivery
1	Altos del Retiro 2nd phase	Málaga		4,391	35	7	2019
				4,391	35	7	

TOTAL	47,540	381	108.3	180 (48.92%)

^{*} On marketing stage

Real Estate Development Projects in JV



* On marketing stage Figures as of January 2018

JVS PROJECTS UNDER CONSTRUCTION

Development	Location	Building potential	No. of homes	Volume of sales (M€)	Planned delivery	Units sold
Selecta Rodas *	Dos Hermanas (Sevilla)	7,560	54	12.3	2018	51
Alminar II*	Marbella (Málaga)	8,074	44	21.5	2018	23
Pineda Parque 1st phase*	Sevilla	17,767	102	36.3	2018/19	38
Selecta Arquímedes*	Dos Hermanas (Sevilla)	13,201	116	20.8	2018/19	54
Boadilla Garden*	Boadilla del Monte (Madrid)	13,868	74	36.1	2019-2020	50
Selecta Atenas*	Dos Hermanas (Sevilla)	8,560	61	14.8	2019	16
		69,030	451	142		232

PROJECTS STARTING CONSTRUCTION IN 2018

Development	Location	Building potential	No. of homes	Volume of sales (M€)	Planned delivery	Units sold
Elements Phase I*	Marbella (Málaga)	6,656	53	18.0	2019/20	14
Selecta Conil*	Conil de la Frontera (Cádiz)	8,131	73	17.0	2019/20	30
Selecta Olimpia	Dos Hermanas (Sevilla)	3,934	20	6.1	2020	
Selecta Hermes	Dos Hermanas (Sevilla)	13,761	116	21.4	2021/22	
Boadilla Essences I	Boadilla del Monte (Madrid)	6,480	32	17.6	2019/20	
Boadilla Essences II	Boadilla del Monte (Madrid)	3,240	16	8.8	2019/20	
Elements Fase II	Marbella (Málaga)	8,118	66	21.1	2019/20	
QuintEssence I	Marbella (Málaga)	10,282	45	13.6	2019/20	
		60,602	421	124		44

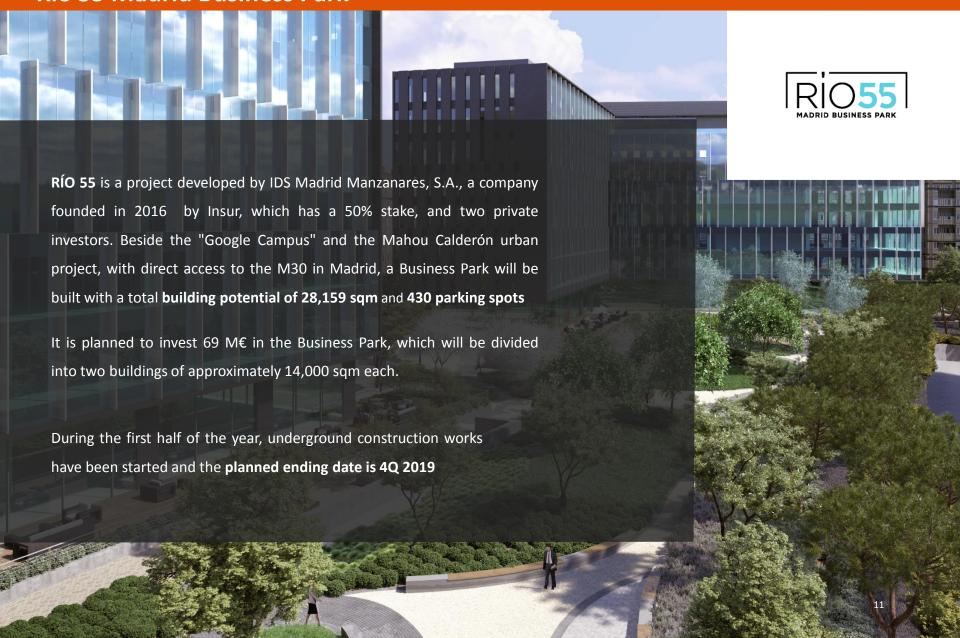
PROJECTS UNDER DEVELOPMENT

Development	Location	Building potential	No. of homes	Volume of sales (M€)	Planned delivery
Pineda Parque 2nd phase	Sevilla	8,249	68	24.7	2020
BA-3	Dos Hermanas (Sevilla)	10,499	93	16.5	2020/21
BA-2	Dos Hermanas (Sevilla)	12,032	108	19.7	2022/23
Elements Fase III	Marbella (Málaga)	4,324	34	9.4	2020
QuintEssence II	Marbella (Málaga)	11,791	53	14.7	2020/21
QuintEssence III	Marbella (Málaga)	12,243	61	15.7	2021
		59,138	417	101	

TOTAL JVS PROJECTS 188,770 1,289	TOTAL JVS PROJECTS	188,770 1,	289 366.1
----------------------------------	--------------------	------------	-----------

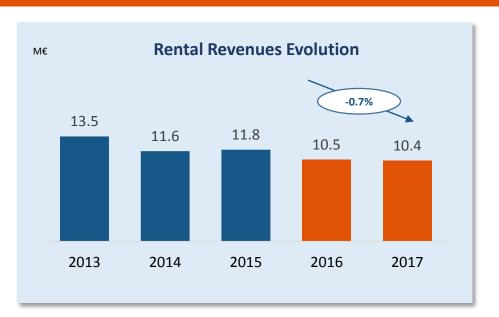
Development-Rental activity Río 55 Madrid Business Park

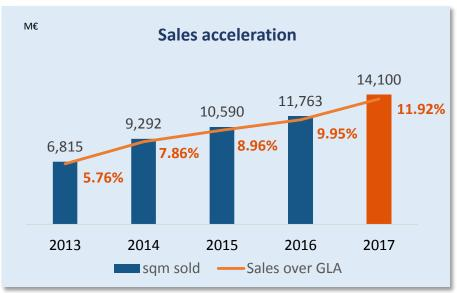




Rental activity Occupancy rate recovery







GAV of the assets aimed both at rental and own use amounts to 297,2M€ (CBRE valuation at 31/12/17). These assets present 161,3M€ of unrealized capital gains

118,240 sqm office and commercial premises portfolio and more than 2,500 parking spots

- The efforts made within the rental activity are becoming to bear fruit. The **occupancy rate has increase** to **76%** in 2017 from **67%** in December 2016
- Remarkable sales boost: 14,100 sqm commercialized within 2017
- Despite these progresses, the **revenue figure** is still lower than the one of 2016, mainly because the Junta de Andalucía vacated 12,080 sqm in May 2016, and also, due to the lead time in the accrual of the new rents while the spaces are adapted

12

Construction and Project Management



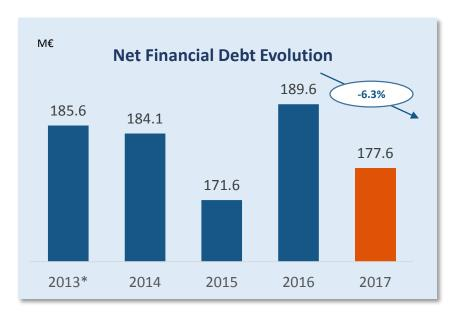
25.6 M€ CONSTRUCTION REVENUES Increase of 371.8%

2.5 M€ PROJECT MANAGEMENT REVENUES Increase of 71.8%

Main projects managed currently		
IDS MADRID MANZANARES S.A. Partners: Private investors (50%)	 Insur Madrid Río – Business Park (28,159 sqm divided between 2 buildings) 	UNDER CONSTRUCTION
DESARROLLOS METROPOLITANOS DEL SUR S.L. Partner: ANIDA (Grupo BBVA): 50%	 Selecta Entrenúcleos (Sevilla), 2,337 homes Alminar II (Marbella), 44 homes Selecta Conil (Conil de la Frontera), 73 homes 	 UNDER CONSTRUCTION (272 HOMES): Alminar II: 44 homes Selecta Rodas: 54 homes Selecta Arquímedes: 116 homes Selecta Atenas: 58 homes MARKETING STAGE (73 HOMES): Selecta Conil: 73 homes
IDS RESIDENCIAL LOS MONTEROS S.A. Partners: Private investors (50%)	Los Monteros (Marbella)312 homes	MARKETING STAGE: ■ Elements I: 53 homes WORKS STARTING IN 2018
IDS PALMERA RESIDENCIAL S.A. Partners: Private investors (50%)	Pineda Parque (Sevilla)170 homes	UNDER CONSTRUCTION: ■ 1st phase: 102 homes
IDS BOADILLA GARDEN RESIDENCIAL S.A. Partners: Private investors (50%)	 Boadilla Garden (Boadilla del Monte, Madrid), 74 homes Boadilla Essences (Boadilla del Monte, Madrid), 48 homes 	 UNDER CONSTRUCTION: Boadilla Garden: 74 homes PROJECT STAGE: Boadilla Essences I: 32 homes Boadilla Essences II: 16 homes
Delegated Development from Altamira Real Estate	Residencial Santa Bárbara (Sevilla)161 homes	TO BE DELIVERED

Net Financial Debt





^{*} Hacienda la Cartuja & Innovación en Desarrollos Urbanos del Sur (currently Insur Promoción Integral) reclassified their net financial debt by equity method in order to make it comparable to 2014,2015 and 2016

In order to diversify its financial sources, the Group issued a debt program (MARF) on July 2017 with a maximum outstanding balance of 20 M€. The issues of the program done within the year have been placed at 3 and 6 months and with interest rates of 1.25% and 1.5% respectively

Financial Debt Evolution

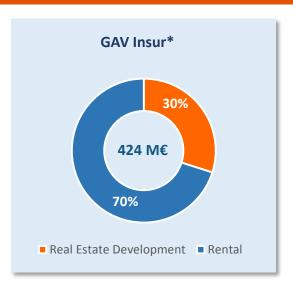
	2017	2016	Var %
Long term Financial Debt	167.0 M€	183.5 M€	-9.0%
Short term Financial Debt	33.8 M€	20.9 M€	+61.7%
Total Financial Debt	200.7 M€	204.4 M€	-1.8%




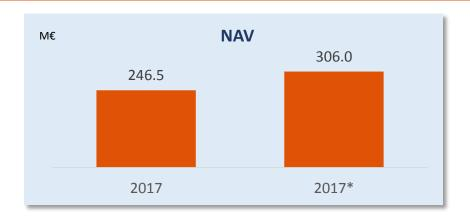
GAV, NAV & LTV



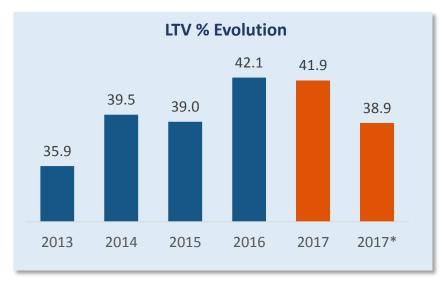
* At December 2017 CBRE valuation according to RICS standard







* Adding 77.1 M€ to the GAV from subsidiaries which consolidate by equity method and 17.6 M of their associated net financial debt



* Adding 77.1 M€ to the GAV from subsidiaries which consolidate by equity method and 17.6 M€ of their associated net financial debt

Share Price evolution



Share Price evolution 01/01/17 to 31/12/17

In 2017 the share Price grew by 29%, closing at 10.19 €/share which implies a market cap of 172,943,121€ at 31st December 2017



Dec 17	Market Cap	NAV	Discount vs NAV	Adjusted NAV *	Discount vs adjusted NAV
	172.9 M€	246.5 M€	29.8%	306.0 M€	43.5%

Macro environment



Last year statistics confirm that the recovery of the real estate cycle in Spain is a reality



Housing prices keep increasing, BBVA Research estimates that 2017 will close with a 2.5% increase



Mortgage volumes have increased by 14.7% in the ten first months of the year compared to the same period of the previous year



Housing purchases grew by 14.6% in 2017



Development activity is recovering. BBVA Research estimates that the number of approvals of new construction will grow by 24% in 2017



The **consumer confidence** index is hitting its 15 years high



The **number of homes** is growing faster than the population

READY TO GROW WITH PROFITABILITY

