

Juan Lladó CEO

Nine Month 2007 Results Presentation

8th of November 2007



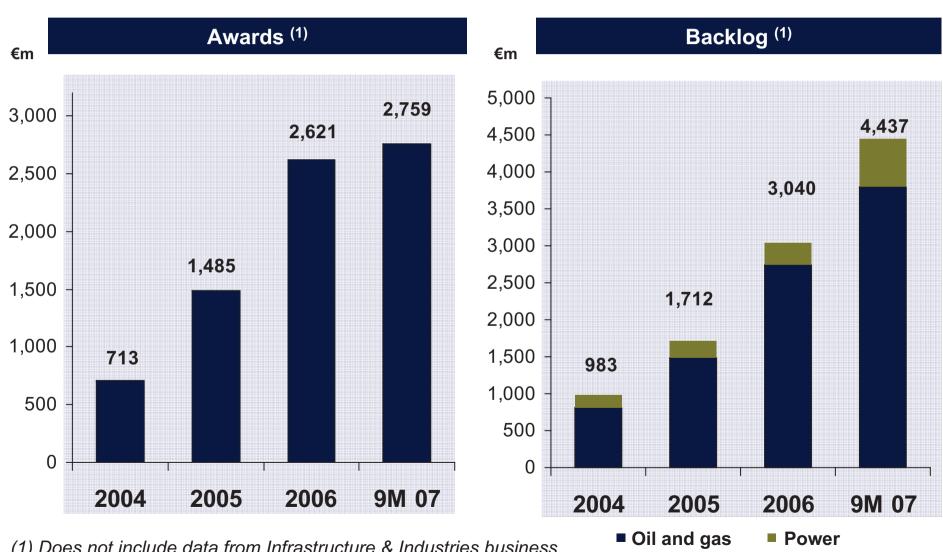
### > BACKLOG

- > MAIN RECENT AWARDS
  - > SPOTLIGHT ON REGASIFICATION
- > HUMAN RESOURCES
- > 9M 2007 RESULTS



## **DELIVERY: Execution of Current Backlog**

#### **New record figure for Backlog**



# 9M 2007 Backlog by project



	Project	Country	Client	End
Refining and Petrochemical	Sines*	Portugal	Galp	2011
	Borouge Project*	United Arabs Emirates	ADNOC/ Borealis	2010
	Hydrocraker -Cartagena*	Spain	Repsol	2010
	Phenolics Plant- Kayan*	Saudi Arabia	Sabic	2009
	Refining Units	Chile	Enap	2009
	Dung Quat	Vietnam	Petrovietnam	2009
	Coker	Chile	Enap	2008
	Refining Units	Mexico	Pemex	2008
	HDS—Bio Bio	Chile	Enap	2008
	Nitric Acid Plant	Chile	Enaex	2008
	Rabigh	Saudi Arabia	Saudi Aramco	2008
	Hydrocraker - Huelva	Spain	Cepsa	2008
	Guanxi Refinery	China	PetroChina	2007
	Polymer Plant	Spain	General Electric	2007
	Kirikkale	Turkey	Tüpras	2007

<sup>\*</sup> Projects on an "open book" basis

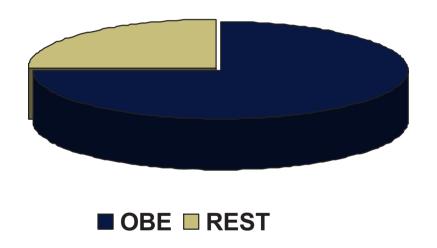




	Project	Country	Client	End
Upstream and Gas	Saih Rawl (compression)	Oman	PDO	2009
	Medgaz	Algeria	Medgaz	2009
	RKF	Algeria	Cepsa/Sonatrach	2008
	TFT	Algeria	Total/Repsol/Sonatrach	2008
	Hawiyah	Saudi Arabia	Saudi Aramco	2008
	Ju'aymah	Saudi Arabia	Saudi Aramco	2008
	Telemetry	Kuwait	кос	2008
	GC-28	Kuwait	кос	2008
Power	Extremadura	Spain	Green Fuel	2010
	San Adrian de Besós	Spain	Endesa	2010
	Puerto de Barcelona	Spain	Gas Natural	2010
	Granadilla II	Spain	Endesa	2010
	Montoir de Bretagne	France	Gaz de France	2010
	Saih Rawl (power)	Oman	PDO	2009
	Escatron I & II	Spain	Global 3	2008
	As Pontes	Spain	Endesa	2008
	Cuenca	Spain	-	2007
	Barranco de Tirajana	Spain	Endesa	2007



## 9M 2007 Backlog: € 4,437 M



- ➤ More than 90% of backlog awarded in 2006/07
- > Approx. 75% awarded on OBE basis















> BACKLOG

## > MAIN RECENT AWARDS

- > SPOTLIGHT ON REGASIFICATION
- > HUMAN RESOURCES
- > 9M 2007 RESULTS

#### **MAIN RECENT AWARDS**



### Sines Refinery Expansion in Portugal





#### **Highlights**

- Expansion of the Sines Refinery to increase conversion capacity and diesel production:
  - new Hydrocracking unit, a Steam Reformer, other auxiliary new units and the revamping of existing processes such as Topping unit, Vacuum Destilation, Visbreaker and FCC.
- ➤ Convertible lump sum contract: 16-22 months to convert. Total project: 42 months
- Galp Energía is the main oil company in Portugal and Sines is the largest refinery of the country.

#### MAIN RECENT AWARDS



### Khabarovsk Refinery









#### Highlights

- New project that will increase the production of low sulphur diesel and kerosene up to 1.5 million tonnes per year:
  - New Hydrocraking unit, Hydrotreating, Hydrogen production, Amine Regeneration, Sour Water Stripping and Sulphur Recovery together with utility and auxiliary systems.
- Completion date: beginning of 2011
- > OC Alliance is a vertically integrated oil company (production, refining and distribution of hydrocarbons) and one of the leaders in the petroleum products market of Russia's Far East.

#### MAIN RECENT AWARDS



### LNG Regasification Terminal in Mejillones (chile)





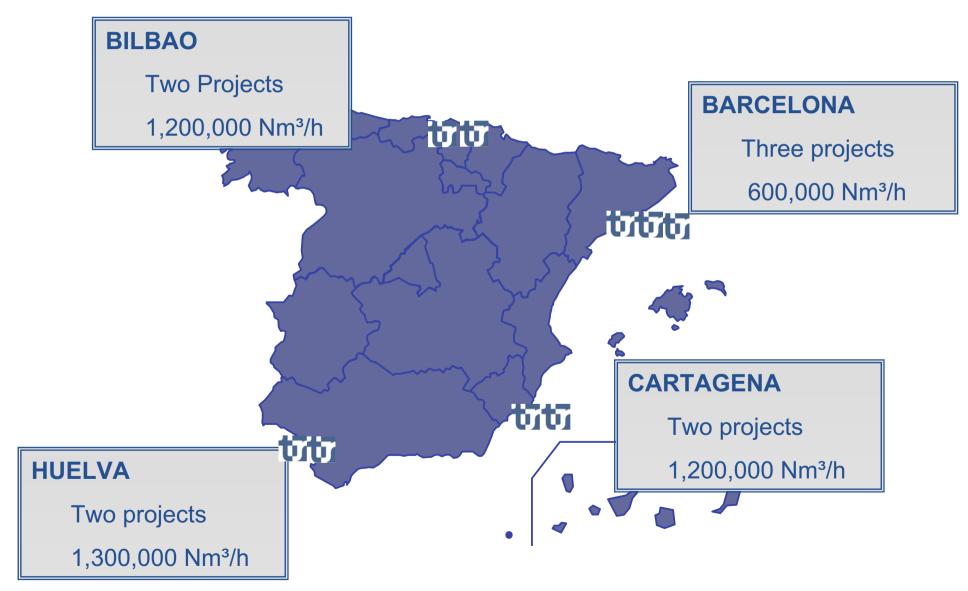


#### **Highlights**

- ➤ New regasification terminal with capacity of 235.000 Nm3/h .The plant will provide natural gas for electric generation to be used mostly in the mining sector.
- In order to reduce execution time, the plant will temporarily work with floating storage units
- Completion date: end of 2009
- ➤ The FEED and Estimation Contract of this project was awarded to TR in February 2007
- > Codelco is the world largest copper producer

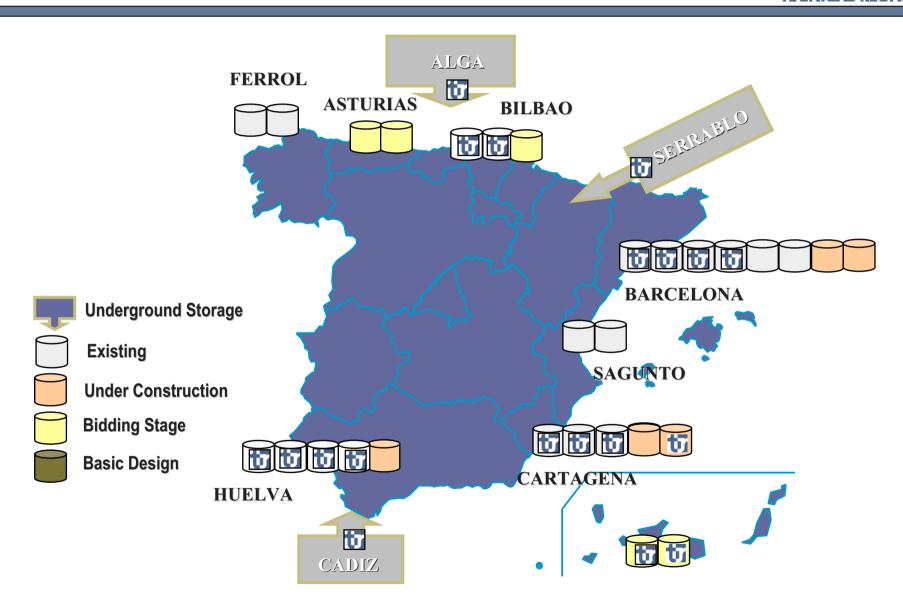
### **REGASIFICATION: 9 regasification projects in Spain**





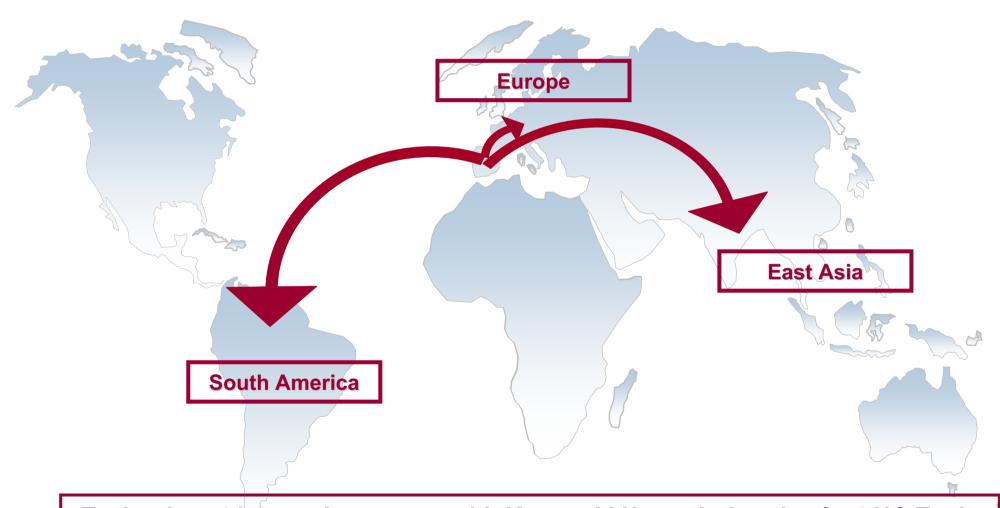
# REGASIFICATION: 70% of Spanish Tank Storage built by TR





### **REGASIFICATION: Commercial Strategy**





Technology Licence Agreement with Kawasaki Heavy Industries for LNG Tanks worldwide



- > BACKLOG
- > MAIN RECENT AWARDS
  - > SPOTLIGHT ON REGASIFICATION
- > HUMAN RESOURCES
- > 9M 2007 RESULTS



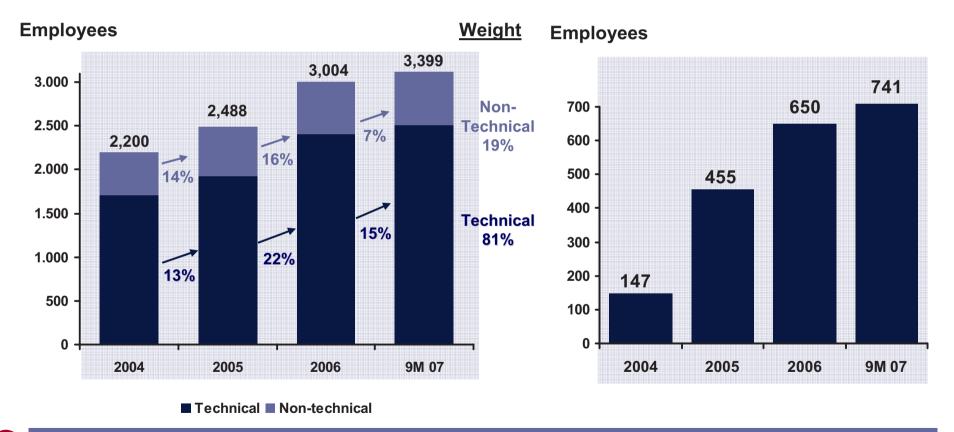


1

#### **Headquarters Spain**

2

### **TR Engineering Satellites**



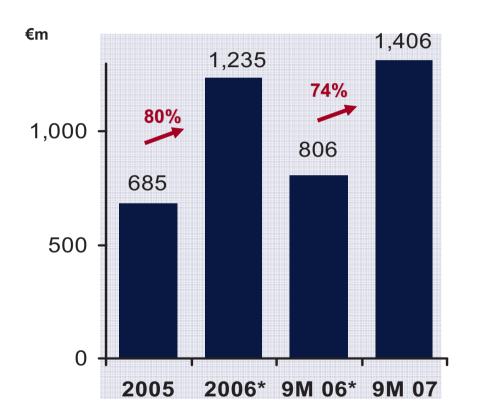


- > BACKLOG
- > MAIN RECENT AWARDS
  - > SPOTLIGHT ON REGASIFICATION
- > HUMAN RESOURCES
- > 9M 2007 RESULTS

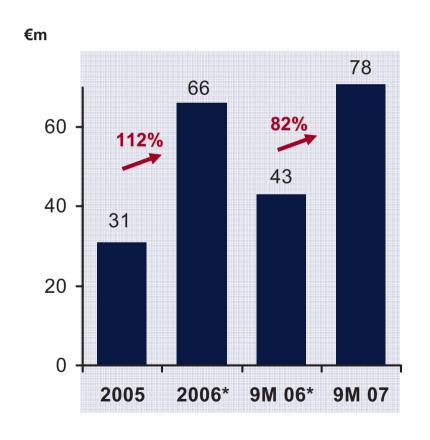
### **SALES and EBITDA GROWTH**



### SALES



### **EBITDA**



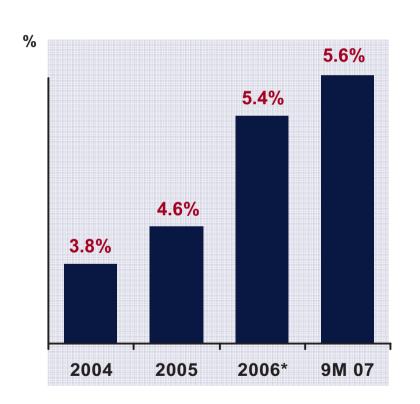
<sup>\*</sup>Adjusted figures

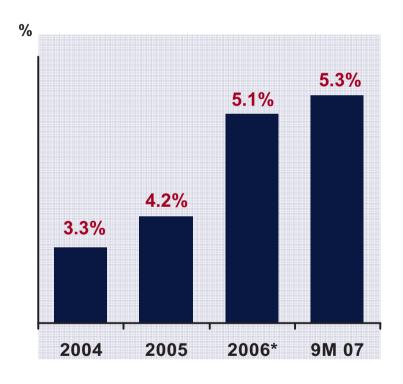




### **EBITDA MARGIN**

### **EBIT MARGIN**





<sup>\*</sup>Adjusted figures

### **FINANCIAL RESULTS**





million	9M 07	9M 06*	Var.	2006*
Revenues	1,405.8	806.3	74.3%	1,234.5
EBITDA	78.3	42.9	82.5%	66.6
Margin	5.6%	5.3%		5.4%
EBIT	75.0	40.9	83.4%	62.7
Margin	5.3%	5.1%		5.1%
Net Financial Results	4.8	3.7		5.2
Profit before Taxes	79.8	44.6	79.1%	68.4
Taxes	-3.3	-0.7		-2.9
Net Income	76.6	43.9	74.4%	65.4

<sup>\*</sup> Adjusted figures (sale of real state asset and IPO costs)

### **NET CASH POSITION AND DIVIDENDS POLICY**



- ➤ Net cash position at September 30<sup>th</sup>, 2007: € 256 million
- > 2006 Dividends: € 0.64 per share (€ 35.8 million, 50% payout)















#### **Disclaimer**



This document has been prepared by Tecnicas Reunidas S.A. (the Company) solely for use at presentations held in connection with the announcement of the Company's results for the nine months of 2007.

This document contains forward-looking statements of the Company and/or its management. These forward-looking statements—such as statements relating to the Company's or management's intent belief or current expectations of the future growth in the Company's business and capital expenditure in the oil and gas industry in general—are subject to risks and variables that are beyond the Company's control and that could materially and adversely affect the outcome and financial effects of the facts expressed—implied or projected herein.

The Company is under no obligation to update or keep current the information contained in this presentation including any looking forward-statements or to correct any inaccuracies that may later become apparent.

No representation or warranty express or implied is made as to and no reliance should be placed on the fairness accuracy completeness or correctness of the information or opinions contained herein. None of the Company or any of its affiliates advisors or representatives shall have any liability whatsoever for any loss arising from any use of this document or its contents or otherwise arising in connection with this document.

This document is only provided for information purposes and does not constitute — nor may it be interpreted as — an offer to sell or exchange or acquire — or solicitation for offers to purchase any share in the Company. Any decision to buy or invest in shares in relation to a specific issue must be made on the basis of the information contained in the relevant prospectus filed by the Company in relation to such specific issue.