

#### COMISIÓN NACIONAL DEL MERCADO DE VALORES

C/ Edison, nº 4 28006 – Madrid

Madrid, November 15, 2018

**QUABIT INMOBILIARIA, S.A.** ("**Quabit**" or the "**Company**"), in compliance with what is established in article 228 of the restated text of the Spanish Stock Market Law (*Ley del Mercado de Valores*) enacted by Royal Legislative Decree 4/2015, of October 23, makes public the following:

#### RELEVANT EVENT

Quabit communicates that the company results corresponding to the period of nine months ending on 30 September 2018 have been published.

A presentation of the company results is attached.

Sincerely,

Miguel Ángel Melero Bowen Secretary of the Board of Directors



#### DISCLAIMER



This Presentation neither constitutes nor is part of any sale or subscription offer, or invitation to purchase or subscribe, or sale offer solicitation or subscription, of the shares of Quabit Inmobiliaria, S.A. ("Quabit"). This Presentation, as well as the information included herein, neither constitutes nor is part of (i) any agreement or commitment to purchase or subscribe shares in accordance with the Spanish Securities Market Law (Ley del Mercado de Valores) and applicable regulations or (ii) an offer to purchase, sell or exchange shares or a request of any type of voting rights in the US or any other jurisdiction. The term "Presentation" shall comprise this document and any part or content of this document; any oral presentation, questions and answers session and any written or audio material treated or distributed during any meeting related to the Presentation.

The Presentation and the information included herein shall not be reproduced, used, distributed or published, in whole or in part, whatsoever, except for the information extracted from the Presentation and used for the drafting of analyst reports in accordance with the applicable regulations. Failure to comply with this obligation may result in an infringement of the applicable regulations regarding the securities market, and its infringement may lead to civil, administrative or criminal liabilities.

In addition to the information relating to historical events, this Presentation may include future prospects on the sales and results of Quabit and on other matters such as industry, business strategy, objectives and expectations related to market position, future transactions, margins, profitability, capital investments, own resources, and other operational and financial information. Prospects include statements regarding plans, objectives, gioals, strategies, future events or performance, and underlying assumptions and other statements that are not statements about historical events. The words "foresee", "expect", "anticipate", "consider", "may", and any other similar expressions may identified based on the context in which they are made. Future prospects are based on a number of hypothesis and assumptions regarding the current and future business strategy of Quabit, as well as the environment in which Quabit expects to operate in the future. Future prospects include and involve known and unknown risks, uncertainties and other material factors, which may affect the current results and performance of Quabit or the industry. Therefore, the result and actual performance of Quabit may be materially different from those expressed or implied in such prospects. None of the future projections, expectations or prospects included in this Presentation shall be considered as a forecast or promise. Nor it should be understood that future prospects imply any statement, promise or guarantee about the correction or completeness of the results or the assumptions or hypotheses on which the future prospects, expectations, estimates or forecasts are based or, in the case of assumptions, of their inclusion in the Presentation. A number of factors may cause the result, profitability or performance of Quabit to be materially different from any future results, profits or performances included expressly or implicitly in any of the future prospects referred above. In case of materialization of one or more of such risks or uncertaintie

Analysts, securities agents and investors, current and future, shall operate based on their own criteria regarding the suitability and adequacy of the values in connection with the achievement of their particular objectives, having taken into consideration what is stated in this disclaimer and the public available information, and having received all the professional, legal, or any other type of advice, necessary or convenient in these circumstances, without having relied solely on the information included in the Presentation. The disclosure of this Presentation does not constitute advice or recommendation from Quabit to buy, sell or operate with its shares. Analysts, securities agents and investors should bear in mind that estimates, prospects and forecasts do not guarantee the profitability, performance, result, price, margins, exchange rates and other facts related to Quabit that are subject to risks, uncertainties or other variables that are not under the control of Quabit, so the future results and actual performance could be materially different from what is forecasted, projected and estimated.

The information included in this Presentation, which is not intended to be exhaustive, has not been verified by an independent third party and will not be updated. The information in the Presentation, including future prospects, refers to the date of this document or to such others as expressly indicated in the Presentation and does not imply any guarantee in relation to future results. Quabit expressly waives any obligation or commitment to disclose any update or revision of the information, including financial details and future prospects. In this regard, Quabit shall not distribute to the public any revision that may affect the information included in the Presentation that results from any changes in expectations, facts, conditions or circumstances on which future prospects or any other change on which future prospects or any other change occurred on or after the date of the Presentation.

The details related to the industry, market and competitive position of Quabit and have not been independently verified. In addition, the Presentation may include information related to other companies that operate in the same sector and industry. This information derives from public sources and Quabit does not grant any representation or guarantee, expressly or implicitly, nor assumes any liability for the accuracy, integrity or verification of such details.

Certain financial and statistical information included in the Presentation is subject to rounding adjustments. Therefore, any discrepancy between the result and the sum of the amounts reflected is due to such rounding. Some of the financial and operating management indicators included in this Presentation have not been subject to financial audit or verification by an independent third party. In addition, certain figures of the Presentation, which neither have been subject to financial audit, are proforma figures.

Quabit and its employees, executives, directors, advisors, representatives, agents or affiliates do not assume any liability (due to fault or negligence, direct or indirect, contractual) for the damages and losses that may arise from the use of this Presentation or its content, or that, in any case, are related to this Presentation.

The information included in this Presentation does not constitute legal, accounting, regulatory, tax, financial or any other type of advice. The information has not been prepared taking into consideration the investment, legal, accounting, regulatory, fiscal or financial objectives of the recipients of the information, nor regarding particular needs, circumstances or situations. The recipients are the only ones responsible for forming their own criteria, elections and investment decisions and for reaching their own opinions and conclusions regarding these matters and the market, as well as carrying out an independent evaluation of the information. The recipients are the only responsible for seeking independent professional advice in relation to the information included in the Presentation and any performance based on the information. No person assumes any liability for the information or for the actions or decisions carried out by any receiver or any of its directors, officers, employees, agents or associates based on the information.

Neither this Presentation nor any part thereof has contractual nature, and shall not be used to be a part or constitute an agreement of any kind.

Upon receiving or attending to the Presentation, the recipient declares his conformity and, therefore, his submission to the restrictions referred in the previous paragraphs, as well as to any other that may be applicable.



- 1 Highlights
- 2 Residential Development
- 3 Land Bank
- 4 Financial Statements & Debt
- 5 GAV & NAV Valuation
- 6 Closing Remarks
- 7 Appendix: residential development projects

**SPEAKERS** 







**Rubén Bernat** CFO

#### 1 HIGHLIGHTS



# **Setting the grounds for Growth**

- Financial Strength (Equity+29%, LTV -10pp)
  - 63 €M monetary Capital Increase (overdemand of 1.8x, valuation of 1.8€/share)
  - 6.3 €M non monetary Capital Increase (in exchange of land, valuation of 2€/share)
  - Financial market confidence, business partners and high status institutional investors
- Land Bank strong investments (~180 €M<sup>(1)</sup> disciplined acquisitions since 01/01/2017, 32 €M in 9M 2018, ~20% cost of land as % of sale price in high demand areas, deliveries until 2021 coverage >90%)
- Launch of Residential Rental Business

#### **Delivering Business Plan Targets**

- 3,724 home units under development (46% 2018-22 Business Plan)
- 1,061 home units under construction & delivery (13% 2018-22 Business Plan)
- Launching new developments (1,173 home units in 9M 2018, 15% 2018-22 Business Plan)
- Commercial strength (673 home units in 9M 2018, +258% vs. 9M 2017)

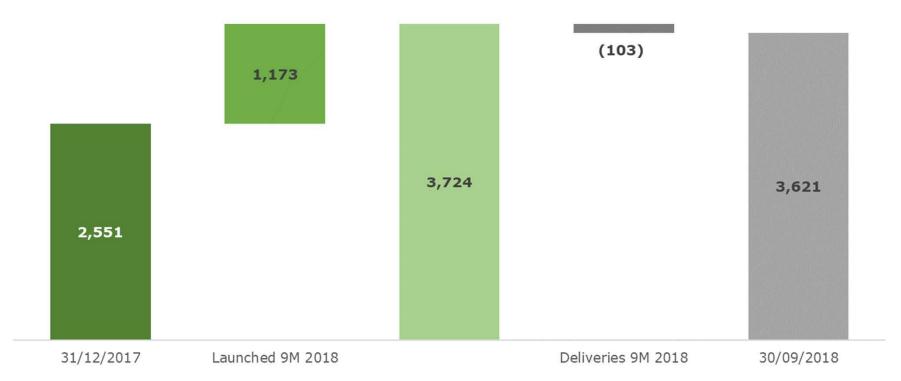
#### **Management Commitment**

 Management Incentive Plan approved (2.8% current share capital, conditioned to EBITDA & Total Shareholder Return targets fulfillment)



# 3,724 homes under development (46% Business Plan 2018-2022)



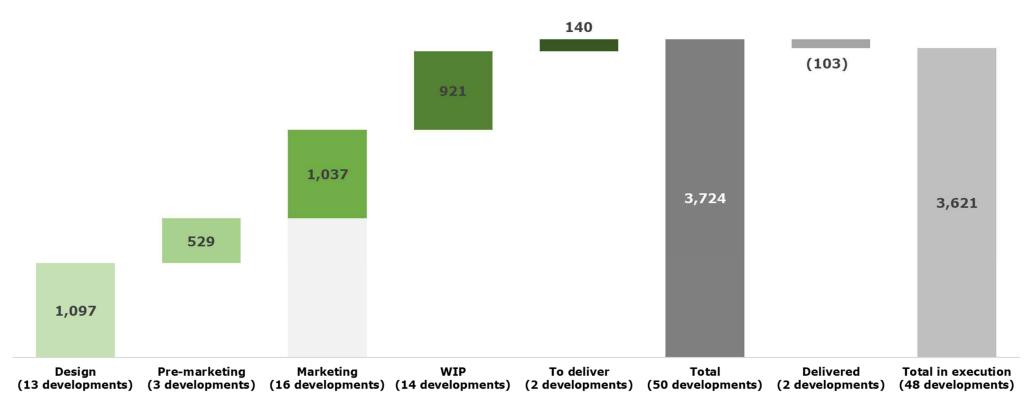


- Turnover 774 €M est. (43% 2018-22 Business Plan)
  - ∼1,200 new developments launched in 9M 2018



# > 1,000 home units WIP or delivery<sup>(1)</sup>

Homes units under development(1) by stage



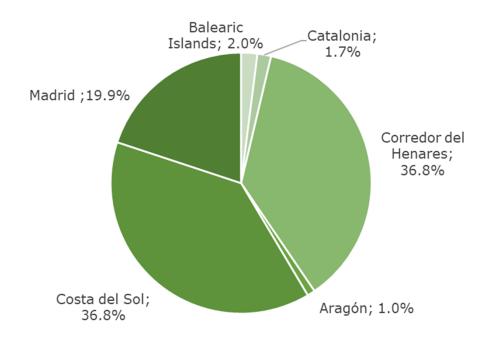
- Turnover 230 €M est. (13% 2018-22 Business Plan)
- Start of deliveries in line with Business Plan targets

(1) Does not include the old finished stock (13 units at 31/12/2017 of which 9 have been presold and 6 already delivered)



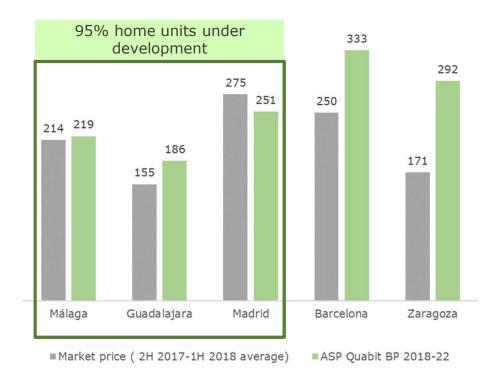
# Diversified portfolio in high demand areas

#### Geographic Breakdown (3,724 home units under development)



# Homes for middle class (high population %)

#### Average Sale Price in line with the reference markets (€ thousands)

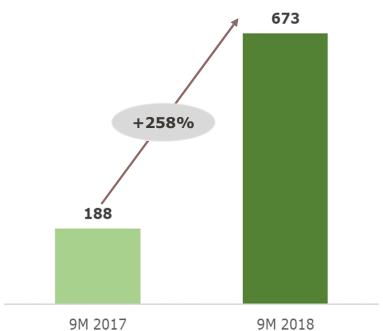


Source: Ministry of Development. Average new home transactions.



# Commercial Strength<sup>(1)</sup>: 9M 2018 pre-sales +258% vs. 9M 2017





# 2018 Pre-sales Book<sup>(1)</sup> (€M)



- Pre-sales: 673 units in 9M 2018 with an estimated turnover of 140 €M
- Pre-sales book at 30/09/2018 (1,037 units) with an estimated turnover of 223 €M

<sup>(1)</sup> Includes pre-sales of 9 house units from old finished stock (13 house units at 31/12/2017, of which 6 are already delivered). Old finished stock is not included in 2018-22 Business Plan

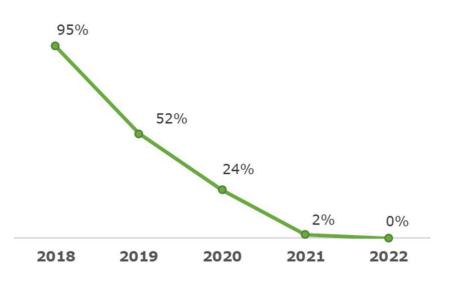


# Meeting deliveries targets

# Deliveries Coverage

# 2,835 1,754 911 472 420 2018 2019 2020 2021 Deliveries Target Homes delivered or with reserve or contract

% Deliveries Coverage

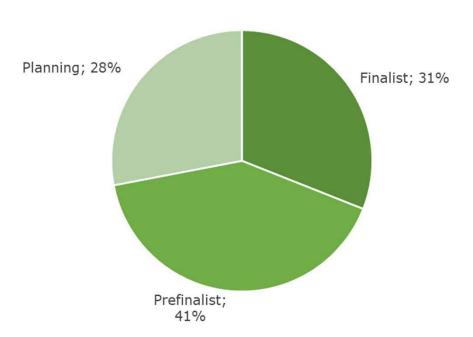


- 103 units already delivered: Aguas Vivas I (97 units) & Las Cañas (6 units). Pending deliveries (>100) will be delivered during 4Q
- Pre-sales Book covers 95% 2018 target, 52% 2019 target and 24% 2020 target
- 3Q 2018 Strong Growth in 2020 pre-sales (+8pp)
- 2019 sales pace attached to deliveries schedule (90% to be delivered during 4Q)



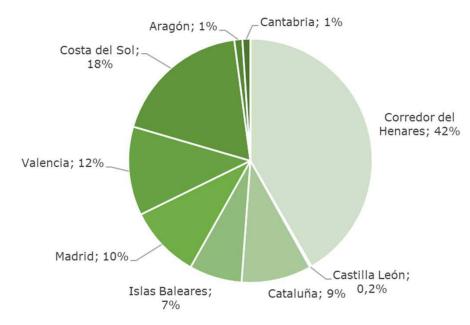
#### Diversified Land Bank<sup>(1)</sup>

Land Bank Status Total 981,068 sqmb



- Land Bank for 8,800 home units
- >70% Land Bank Finalist & Prefinalist

#### Land Bank Geographic Breakdown Total 981,068 sqmb

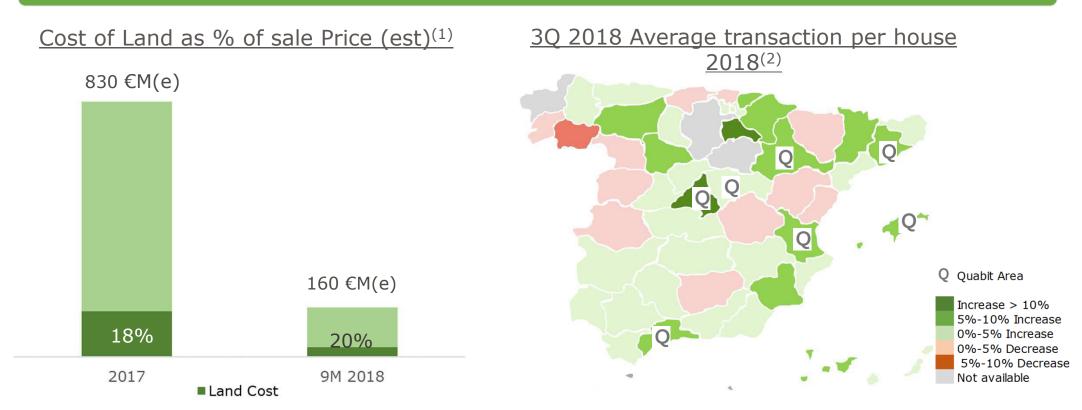


- Quabit owns 5.4 millions sqm of strategic land in high interest locations for its future development
- Total buildability under management 1,105 miles de m<sup>2</sup>t:
  - Land Bank: 981,068 m<sup>2</sup>t
  - WIP and deliveries: 124,912 m<sup>2</sup>t

(1) Includes 62,934 sqmb of land mortgaged as security for Quabit & 55,671 sqmb of sale private contracts pending notarized public deed



# ~20% Cost of Land (as % of sale price) in high demand & upward price areas



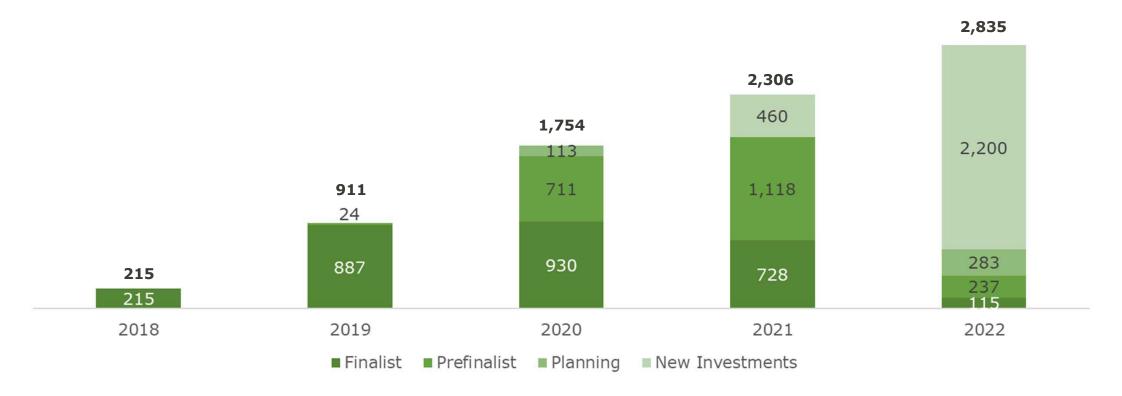
- Minimize Capital Invested and increase Capital Turnover
- Reduce financial risk
- Minimize margin reduction of Land financing costs
- (1) Includes closed transactions with notarized public deed and private contracts pending notarized public deed
- (2) Source: TINSA. 3Q 2018 Interannual Average Price Evolution new & second hand homes

11



# Expected deliveries until 2021 Land Coverage >90%

Home units delivery forecast according to current land status



Land investments needs for 2021 y 2022 on track



# P&L in line with expectations

€ thousands	9M 2018	9M 2017	Change
Turnover	15,227	2,992	409%
EBITDA	229	(3,742)	106%
Financial Results	(4,067)	(2,573)	(58%)
Profit before Tax	(3,988)	(7,647)	48%
Net Profit	1,057	(7,647)	114%
Attributable to the Parent Company	1,108	(7,644)	114%
Attributable to Minority Interests	(51)	(3)	(1,600%)

- Turnover increase due to deliveries (109<sup>(1)</sup> home units in 9M 2018)
- Positive EBITDA due to debt release (16.5 €M)
- Positive Net Profit due to tax credit recognition (5 €M)

9M 2018 Results

<sup>(1)</sup> Includes 6 home units from the old finished stock



# Equity strength to boost growth

€ thousands	30/09/2018	31/12/2017	Change
Non-Current Assets	86,277	81,139	6%
Current Assets	525,715	447,160	18%
Inventories	432,461	349,063	24%
Others	93,254	98,097	(5%)
Total Assets	611,992	528,299	16%
Total Equity	291,683	226,456	29%
Attributable to the Parent Company	287,673	223,213	29%
Attributable to Minority Interests	4,010	3,243	24%
Non-Current Liabilities	25,103	27,497	(9%)
Bank debt	11,593	15,472	(25%)
Others	13,510	12,025	12%
Current Liabilities	295,206	274,346	8%
Bank debt	244,370	239,456	2%
Others	50,836	34,890	46%
Total Liabilities & Equity	611,992	528,299	16%

#### **Inventories**:

 Increase due to Land investment effort & WIP

#### **Equity:**

 Grows mainly due to capital increases

#### Non-Current Bank debt:

 Decrease due to early repayment of corporate debt and the application of debt discounts related to these payments

9M 2018 Results

# 4 CASH FLOW STATEMENT



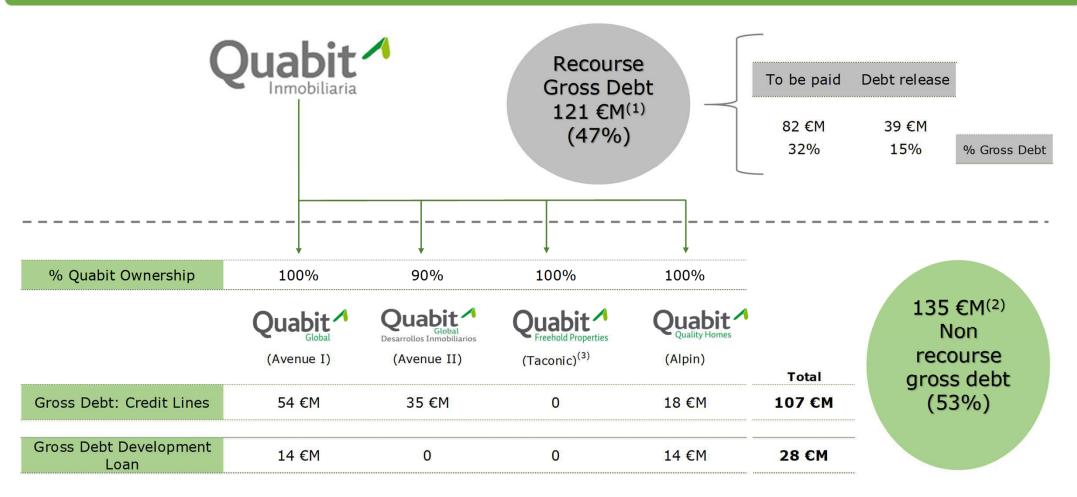
# Land Bank and WIP Investment Effort

€ millions	30/09/2018	30/09/2017	Change
Net Cash Flow from operating activities	(64.3)	(55.2)	(17%)
Inventories	(94.7)	(46.0)	(106%)
Other cash flow	30.4	(9.2)	430%
Net Cash Flow from investing activities	(9.6)	(0.2)	(4,700%)
Net Cash Flow from financing activities	69.2	55.1	26%
Increase/Decrease Cash & Equivalents	(4.7)	(0.3)	(1,467%)

- Negative net cash flow from operating activities due to investment effort (land purchases & WIP)
- Net cash flow from investment activities correspond to liquid assets investments
- Positive net cash flow from financing activities mainly due to capital increases



# Recourse debt pending payments: just 32% of total gross debt



Excluding debt release, recourse debt stands at 82 €M (32% total gross debt)

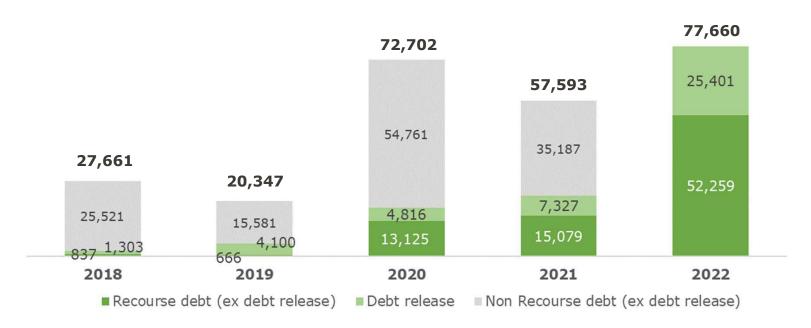
(1) 0% interest rate if payment calendar is fulfilled SAREB (115 €M) and Bankia & Cajamar (2 M€) (2) Includes 4 €M debt release (3) Taconic credit line disposals started last October (8 €M)

16



#### Debt maturities in line with Business Plan Cash Flows

#### Gross debt maturities (€ thousands)



- 47% consolidated gross debt (256 €M) is non-recourse debt & just 32% implies a payment obligation
- No relevant maturities until 2020
- 43 €M debt release to be applied with very high visibility in amount and timing

(1) Includes 39 €M recourse debt reléase y 4 €M non-recourse debt release



# Quabit debt cost for a standard<sup>(1)</sup> real estate development is 7-8%

Real estate development project Investment	Financial Structure	Interest rate	Average life of debt	
	Equity 30-40%			
Land Investment (20-25%)	Debt 60-70%	12-16 <mark>%</mark>	25-35 months	
	Equity 15-25%			External Financing
Development, commercialization and costruction Investment (75-80%)	Debt (development loan) 65-70%	2.25%-3.5%	5-10 months	Cost 7-8%
	Guarantees 10-15%	1.5-2.0%	18-24 months	

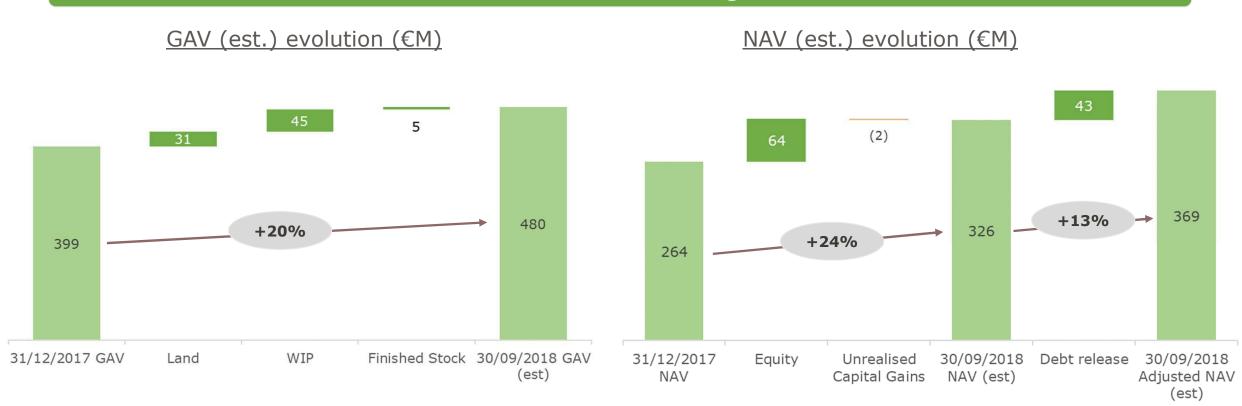
18

<sup>(1)</sup> Includes real estate development projects which land has been financed with the current credit lines ("Avenue I y II" & Taconic)

# 5 VALUATION (GAV & NAV estimates at 30/09/2018)



# 20% GAV & 24% NAV growth



- GAV growth mainly due to land new investments and WIP
- NAV growth mainly due to capital increase
- Quabit stock is trading at material discount vs. NAV (0.79x) & Adjusted NAV (0.70x)

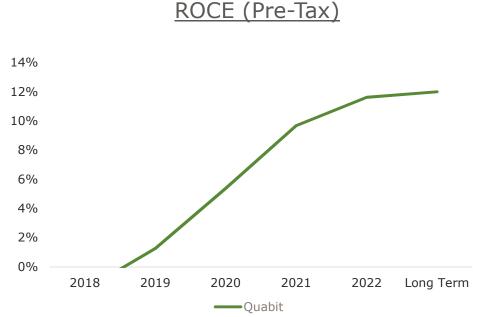
(1) Discount considering stock Price of 1.73€/share (14/11/2018 market close)

# 5 VALUATION (Capital Turnover & ROCE)



# High capital turnover & attractive post-tax ROCE





- Quabit`s Business Plan fulfillment leads to achieve the best capital turnover among stock-listed peers due to middle class housing (~220 thousand €/house) and disciplined land purchases (repercussion around 20%) strategy
- Accumulated withholding tax (195 €M) should allow to maintain a post-tax ROCE around 12%

## 6 FINAL REMARKS



- Financial strength to boost growth (43 €M pending debt release):
  - Institutional and retail investors confidence
  - Business partners confidence
  - Financial resources to fulfill Business Plan growth
- Delivering 2018-22 Business Plan targets:
  - 46% 2018-22 Business Plan home units under development
  - 13% 2018-22 Business Plan home units under construction & delivery
  - Land bank strong investments (deliveries until 2021 coverage >90%)
- Launch of Residential Rental Business
- Committed Management and side with shareholders: CEO is the largest shareholder & Incentive Plan conditioned to EBITDA and total shareholder return targets fulfillment



# APPENDIX

Residential Development Projects



**ON DELIVERY** Quabit Aguas Vivas 1. Guadalajara 116 Home units



ON DELIVERY Quabit Las Cañas, Guadalajara 24 Home units



WIP Quabit Las Lomas, Madrid 12 Home units



**WIP**Quabit Casares Golf 1 y 2. Málaga
87 Home units



WIP Quabit Sant Feliu. Barcelona 63 Home units



WIP Quabit Style 1. Guadalajara 64 Home units



WIP Quabit Aguas Vivas 2. Guadalajara 196 Home units



WIP Quabit Parque Residencial. Guadalajara 76 Home units



WIP Quabit Torrejón V.P. 1. Madrid 51 Home units



WIP Quabit La Peñuela 1. Madrid 11 Home units



**WIP** Quabit Riverside. Málaga 75 Home units



WIP Quabit Torrejón V.P. 2. Madrid 45 Home units



WIP Quabit Altair. Málaga 32 Home units



WIP Quabit Hacienda de la Torre. Málaga 110 Home units



**WIP** Quabit Los Pedregales 1. Málaga 63 Home units





WIP Quabit Collection. Zaragoza 36 Home units



ON COMMERCIALIZATION
Quabit El Cañaveral 1 y 2. Madrid
102 Home units



ON COMMERCIALIZATION Quabit Las Quintas 1 y 2. Madrid 34 Home units



ON COMMERCIALIZATION Quabit Los Caprichos. Guadalajara 24 Home units



ON COMMERCIALIZATION Quabit XXI. Guadalajara 86 Home units



ON COMMERCIALIZATION El Lagar de Quabit. Málaga 79 Home units



ON COMMERCIALIZATION Quabit Hadar. Málaga 62 Home units



ON COMMERCIALIZATION
Quabit Alcor. Málaga
30 Home units



ON COMMERCIALIZATION Quabit Torres del Mayorazgo, Madrid 135 Home units



ON COMMERCIALIZATION
Quabit Style 2. Guadalajara
38 Home units



ON COMMERCIALIZATION Quabit San Agustín. Madrid 98 Home units



ON COMMERCIALIZATION Quabit Los Pedregales. 2. Málaga 58 Home units



ON COMMERCIALIZATION Quabit Eugenio Gross, Málaga 35 Home units



ON COMMERCIALIZATION
Quabit Tavira. Guadalajara
88 Home units



ON COMMERCIALIZATION Quabit La Peñuela 2, Madrid 24 Home units



ON COMMERCIALIZATION
Quabit San Agustin Chalets. Madrid
15 Home units



ON DESIGN Quabit Royal Casares, Málaga 49 Home units



ON DESIGN Quabit Bonaire, Guadalajara 157 Home units



ON DESIGN Quabit Nova, Málaga 68 Home units



ON DESIGN Vista by Quabit. Málaga 248 Home units





ON DESIGN Nature Son Parc by Quabit, Menorca 75 Home units





# THANK YOU



c/ Poeta Joan Maragall, 1 - pl. 16 Madrid 28020. Spain Tel. +34 91 436 48 98

Web: www.grupoquabit.com
The News of Quabit: www.quabit.es