Argentina

Key Operating Data Monthly Report - March 2011



1,500 1.444 1,400 1,414 1,405 1,300 1,200 1,200 1,100 1,000 1,359 1,292 1,291 1,275 1,279 1,218 1,179 1,171 1,177 1,147 1,140 1,122 2011 900 2010 800 jan feb mar apr may jun jul aug sep oct nov dec Net Win €/ Day jul aug oct dec jan feb may jun sep nov mar 255.4 2011 263.9 254.2 2010 207.3 219.0 225.0 219.2 240.3 245.5 256.1 240.8 245.4 235.0 237.9 258.4 2011 YTD 263.9 259.8 257.9 2010 YTD 207.3 217.6 230.6 231.9 233.5 233.6 236.2 212.9 217.1 222.2 226.1 234.0 # of Machine Seats feb mar may jun jul aug sep oct nov dec jan apr 2011 5,045 5,053 5,053 2010 4.675 4,716 4,726 4,734 4,796 4,829 4,981 5,042 5,043 5,043 4,726 5,043

Mexico



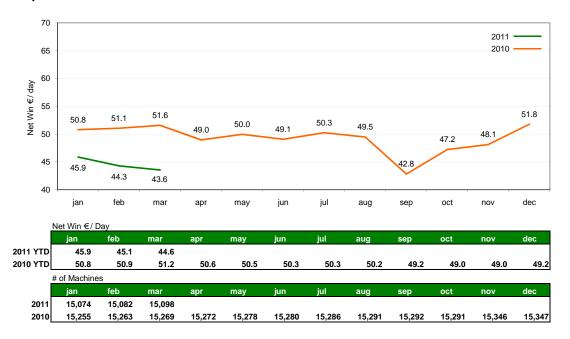
	jan	feb	mar	apr	may	jun	jul	aug	sep	oct	nov	dec
2011	53.7	51.1	50.1									
2010	49.4	51.0	51.9	55.1	56.8	56.6	54.3	54.3	51.5	49.1	50.0	53.6
2011 YTD	53.7	52.4	51.6									
2010 YTD	49.4	50.1	50.8	53.1	52.5	53.3	53.8	53.8	53.6	53.1	52.8	52.9
# of Machine Seats												
	jan	feb	mar	apr	may	jun	jul	aug	sep	oct	nov	dec
2011	19,557	19,601	19,367									
2010	17,242	17,396	17,600	17,827	18,224	18,292	18,244	18,441	18,953	19,061	19,007	19,299

As a result of the Caliente Agreements signed on July 16, 2010 data shown for the Caliente part of our Mexican operationes corresponds only to the halls included in these new agreements.

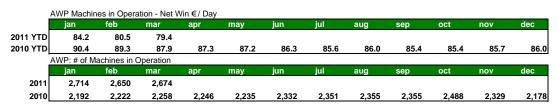


Spain AWP


Italy



300 270.5 NW per day AWP Op. 263.2 2011 --- NW per day VLT Op. 247 9 2010 -250 201.7 Net Win €/ day 120 131.0 126.5 90.4 88.6 89.7 88.1 86.9 88.2 100 85.6 85.4 85.6 82.0 81.6 81.1 84.2 76.6 77.4 50 jan feb mar apr may jun jul aug sep oct nov dec



Includes AWPs placed primarily in non-specialized locations (i.e. bars) as well as in bingo halls. 2011 figures include Future Games (acquired December 2010).



Includes VLTs placed at premises (i.e. bingo and machine halls) owned by Codere as well as those belonging to third parties.



About Codere:

Codere is a leading gaming company engaged in the management of machines, bingo halls, casinos, racetracks and betting locations in Spain, Latin America and Italy.

Codere S.A. Avda. de Bruselas, 26 28118 Alcobendas (Madrid), Spain

Investor Relations +34 91 354 28 19 investor@codere.com www.codere.com

This document does not constitute or form part of, and should not be construed as, any offer or invitation to subscribe for, underwrite or otherwise acquire, any securities of Codere SA or any of its affiliates nor should it or any part of it form the basis of, or be relied on it connection with, any contract to purchase ant securities of Codere SA or any of its affiliates or any commitment whatsoever.

Data included in this report is preliminary and subject to change. While every attempt is made to ensure thereport is complete and accurate, final figures will be contained in the corresponding quarterly reports.