

Disclaimer



This presentation has been prepared by Saeta Yield, S.A. (the "Company") and comprises the slides for a presentation concerning the H1 2015 financial results of the Company, which have not been audited and, consequently, the financials figures are subject to change.

This document does not constitute or form part of, and should not be construed as, an offer or invitation to acquire or subscribe, or a recommendation regarding, any securities of the Company nor should it or any part of it form the basis of or be relied on in connection with any purchase of securities of the Company according to the Spanish Securities Market Act ("Ley 24/1988, de 28 de julio, del Mercado de Valores"), the Royal Decree 5/2005 ("Real Decreto-Ley 5/2005, de 11 de marzo") and/or the Royal Decree 1310/2005 ("Real Decreto 1310/2005, de 4 de noviembre") and its implementing regulations.

In addition, this document does not constitute or form part of, and should not be construed as, an offer or invitation to acquire or subscribe, or a recommendation regarding, any securities of the Company nor should it or any part of it form the basis of or be relied on in connection with any purchase of securities of the Company in any other jurisdiction.

Nothing in this document shall be deemed to be binding against, or to create any obligations or commitment on the Company.

The information contained in this presentation does not purport to be comprehensive. None the Company, or their respective directors, officers, employees, advisers or agents accepts any responsibility or liability whatsoever for/or makes any representation or warranty, express or implied, as to the truth, fullness, accuracy or completeness of the information in this presentation (or whether any information has been omitted from the presentation) or any other information relating to the Company, its subsidiaries or associated companies, whether written, oral or in a visual or electronic form, and howsoever transmitted or made available or for any loss howsoever arising from any use of this presentation or its contents or otherwise arising in connection therewith.

The information in this presentation includes forward-looking statements, which are based on current expectations and projections about future events. These forward-looking statements, as well as those included in any other information discussed at the presentation to which this document relates, are inherently uncertain and are subject to risks and assumptions about the Company and its subsidiaries and investments, including, among other things, the development of its business, trends in its operating industry, and future capital expenditures and acquisitions, that could cause actual results to differ materially from forecasted financial information. In light of these risks, uncertainties and assumptions, the events in the forward-looking statements may not occur. No representation or warranty is made that any forward-looking statement will come to pass. No one undertakes to publicly update or revise any such forward-looking statement. Accordingly, there can be no assurance that the forecasted financial information is indicative of the future performance or that actual results will not differ materially from those presented in the forecasted financial information.

Certain financial and statistical information contained in this document is subject to rounding adjustments. Accordingly, any discrepancies between the totals and the sums of the amounts listed are due to rounding.

The information and opinions contained in this presentation are provided as at the date of the presentation and are subject to change. In giving this presentation none the Company or any of its respective directors, officers, employees, agents, affiliates or advisers, undertakes any obligation to amend, correct or update this presentation or to provide the recipient with access to any additional information that may arise in connection with it.

By attending the presentation to which the information contained herein relates and/or by accepting this presentation you will be taken to have represented, warranted and undertaken that you are you have read and agree to comply with the contents of this disclaimer.

Our business environment keeps improving



Spanish economy bouncing back vigorously

- LTM **GDP** growth of **3.1%**⁽¹⁾
- Country **risk perception stable despite Greek crisis**: Spanish 10 yr bond @ 1.96% (vs. 2.52% on Jul14). Spread vs. Bund @ +125 bps (vs. 136 bps on Jul14)

Sustainability of the regulation in Spain

- New regulation is working: surplus expected in 2015 (€350m above the budget in May).
- **Demand is growing** after 3 years decreasing. 2015 YTD adjusted demand growth is $+1.2\%^{(3)}$

Reasonable wholesale market prices

H1 2015 @ **€47.2** per MWh (vs. €32.7 in H1 2014)

Financing conditions improving

- **Euribor at minimum levels**: 0.05% for the 6 months contract
- ECB liquidity injection still in place

Saeta Yield successfully executing its business plan



Good operational and financial performance

- **Excellent operations**: output above budget
- Strong revenues, helped by market prices
- Costs under control
- Robust cash flow generation

Solid position to start growing

- High liquidity: €213m (including the RCF)
- Low leverage: 5.0x ND-to-EBITDA thanks to IPO restructuring and good performance
- **Excellent sponsors:** JV between GIP⁽¹⁾ and ACS to develop renewable assets. RoFO over the future assets developed
- First acquisition expected in H2 2015
- In the process of **financing Casablanca & Valcaire**



Income statement (€m)	H1 2014	H1 2015	Abs. Diff.
Revenue	101.9	112.7	10.8
Operating expenses	(33.5)	(33.6)	
EBITDA	68.4	79.2	10.8
Depreciation and amortization	(39.9)	(39.0)	
EBIT	28.4	40.2	11.6
Financial income	0.5	0.3	
Ordinary financial expense	(29.5)	(22.1)	
Extraordinary financial expense ⁽¹⁾	0.0	(29.1)	
Profit before tax	(0.4)	(10.7)	(10.3)
Income tax	(0.9)	3.8	
Profit attributable to the parent	(1.3)	(6.8)	(5.5)
-	_		_
Recurrent profit ⁽²⁾	(1.3)	14.2	15.5

Saeta Yield's recurrent financial results are much better than last year's mainly by the higher revenues due to significant low market prices in 2014

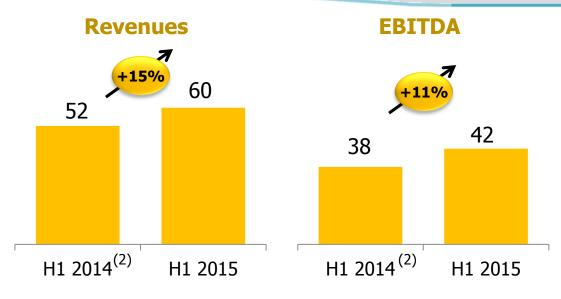
EBITDA improvement due to excellent plants operation, reasonable market and good control of expenses





Output: 228 GWh (vs. 183 GWh in H1 2014)

PRC⁽¹⁾**: 111.4%** (vs. 108.3% in H1 2014)

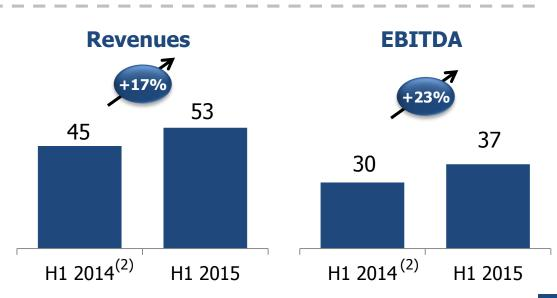




Output: 568 GWh (vs. 653 GWh in H1 2014)

Availability: 98.0%

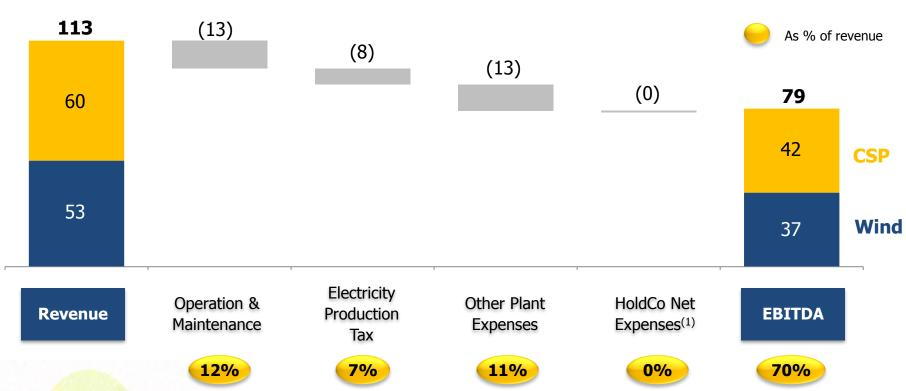
(vs. 98.7% in H1 2014)



Saeta Yield generated €79m of EBITDA in H1 2015





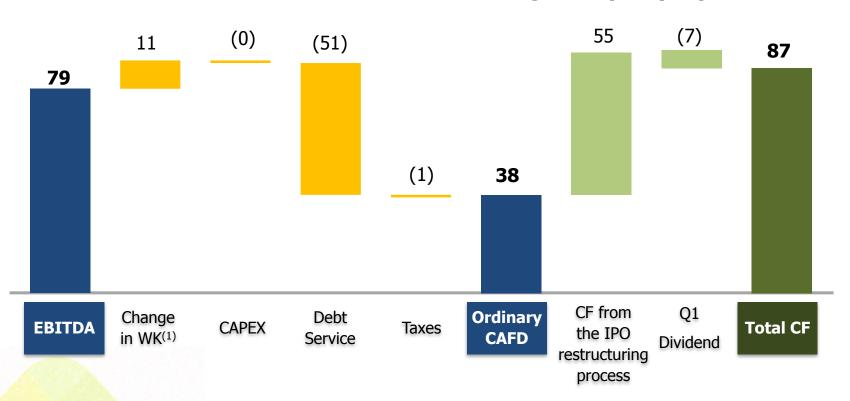


Diversified revenue & EBITDA by technology EBITDA slightly above forecast

Saeta Yield generated €38m of ordinary CAFD in H1 2015



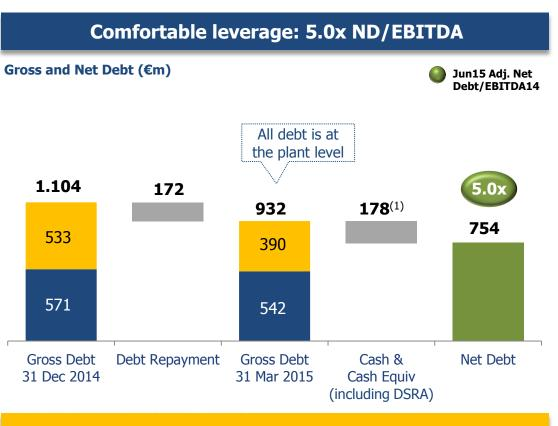
H1 2015 EBITDA to cash-flows bridge analysis (€m)

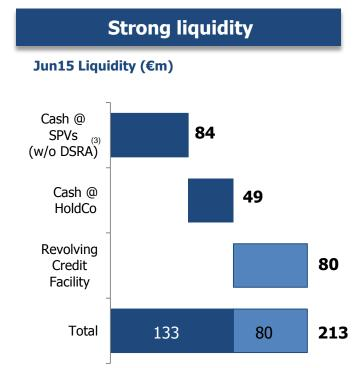


Saeta Yield distributed its first quarterly dividend of €7m on May 29

Strong financial position and comfortable leverage







Cost of debt have gone from 4.9% to 4.0%

3yr unsecured RCF contracted

Saeta Yield has significant liquidity and leverage potential to fund accretive acquisitions

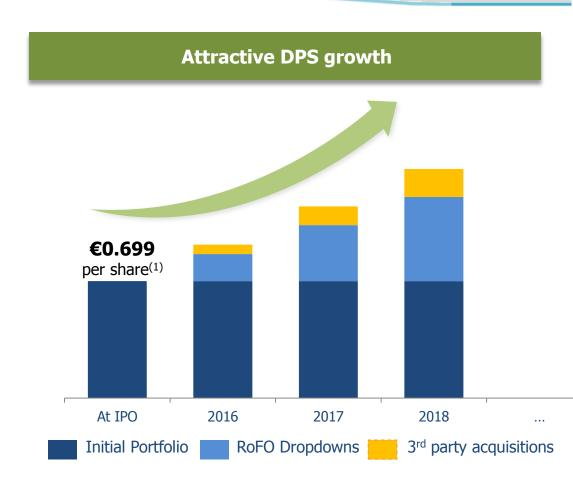
⁽¹⁾ Cash and cash equivalents and Other non-current financial assets add €178m as of Jun15 (of which €45m are under the DSRA).

Saeta Yield will combine a high dividend yield with an attractive DPS growth



Multiple funding sources

- Liquidity & Nondistributed CAFD
- Asset refinancing:
 Casablanca & Valcaire
- 3 Debt capacity at HoldCo
- 4 Equity Issuance



Strong and flexible financial position to make accretive acquisitions of additional operating assets, that will crystalize in an attractive DPS growth

Second dividend to be paid on August 28, 2015



	Total Dividend	Dividend per share ⁽¹⁾	
Minimum annual dividend intended for 2015 & 2016 ⁽²⁾	€57.0m	€0.699	Dividend Yield @ 7.6% ⁽³⁾ (0.699 / 9.24)
		Annua	al to quarterly: by 4
Quarterly dividend to be paid on August 28, 2015	€14.3m	€0.1747	

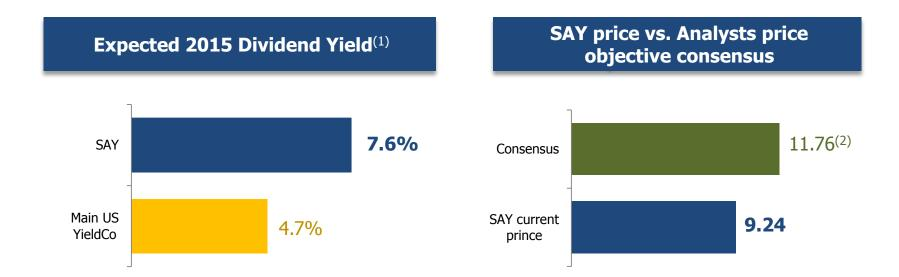
⁽¹⁾ Number of shares outstanding: 81,576,928.

According to the IPO Prospectus filed on the CNMV on January 30: "Saeta Yield intends to distribute c. €57m per year during 2015 (on a pro-rata basis) and 2016 on the basis of cash flow generation and existing liquidity in each year".

⁾ Considering the closing price of €9.24 per share on Wednesday July 29.

Saeta Yield is trading with a significant discount to peers and analyst consensus





Current stock price provides an attractive yield: 7.6%

⁽¹⁾ Based on an stock price of €9.24 per share and an anual dividend of €57m. Peers Yields based on a market information. Companies considered: ABY, NEP, PEGI, NYLD and TERP



Saeta Yield: A total return company

H1 2015 results confirm robustness of the portfolio

Firm execution of the business plan

Financial strength to fund future accretive growth

Dividend

based on stable CAFD



DPS Growth

based on having a unique platform of growth



Appendixes:

- A H1 2015 financials
- **B** 2015 and 2016 forecast
- **C** Saeta Yield Overview





Income Statement (€m)	H1 2014	H1 2015	Abs. Diff.
Revenue	101.9	112.7	10.8
Staff costs	(0.2)	(0.7)	(0.5)
Other operating expenses	(33.3)	(32.9)	0.4
EBITDA	68.4	79.2	10.8
Depreciation and amortization charge	(39.9)	(39.0)	0.9
EBIT	28.4	40.2	11.6
Financial income	0.5	0.3	(0.2)
Financial expense	(29.5)	(51.2)	(21.7)
Profit before tax	(0.4)	(10.7)	(10.3)
Income tax	(0.9)	3.8	4.7
Profit attributable to the parent	(1.3)	(6.8)	(5.5)

H1 2015 Consolidated Balance Sheet: Assets



Consolidated Balance Sheet (€m)	31.Dec.14	31.Mar.15	30.Jun.15
Non-current assets	1,494.0	1,478.5	1,451.4
Intangible assets	0.2	0.2	0.2
Tangible assets	1,409.6	1,390.6	1,371.1
Non-current financial assets with Group companies			
and related parties	1.5	1.5	1.4
Non-current financial assets	7.1	7.1	7.1
Deferred tax assets	75.7	79.1	71.7
Current assets	244.7	232.7	239.8
Inventories	0.7	0.6	0.6
Trade and other receivables	60.1	53.1	61.0
Other current financial assets with Group			
companies and related parties	83.6	0.0	0.0
Other current financial assets	54.4	54.9	45.4
Cash and cash equivalents	45.9	124.2	132.9
TOTAL ASSETS	1,738.8	1,711.2	1,691.2

Cash and cash equivalents: €132.9 (€48.6m is @HoldCo + €84.2m @Plants)

H1 2015 Consolidated Balance Sheet: Equity and Liabilities



Consolidated Balance Sheet (€m)	31.Dec.14	31.Mar.15	30.Jun.15
Equity	355.6	559.9	573.3
Share capital	61.6	81.6	81.6
Share premium	551.5	731.6	724.9
Reserves	(163.2)	(126.6)	(127.8)
Profit for the period of the Parent	35.4	(35.3)	(6.8)
Adjustments for changes in value – Hedging	(129.5)	(91.3)	(98.5)
Non-current liabilities	1,224.7	1,035.4	996.7
Non-current Project finance	1,038.9	889.4	875.6
Other financial liabilities in Group companies and			
related parties	0.5	0.6	0.0
Derivative financial instruments	144.5	106.9	83.6
Deferred tax liabilities	40.7	38.5	37.5
Current liabilities	158.4	115.9	121.2
Current Project finance	64.9	69.2	56.4
Derivative financial instruments	28.6	15.9	21.4
Other financial liabilities with Group companies and			
related parties	15.4	0.0	0.0
Trade and other payables	49.5	30.8	43.4
TOTAL EQUITY AND LIABILITIES	1,738.8	1,711.2	1,691.2

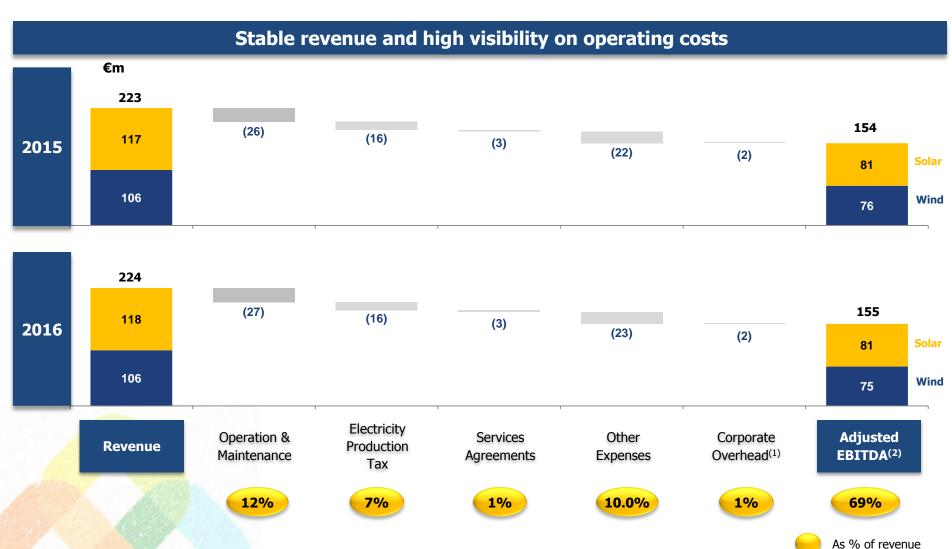


	H1
Consolidated Cash Flow Statement (€m)	2015
A) CASH FLOW FROM OPERATING ACTIVITIES	41.6
1. Profit/(Loss) before tax	(10.7)
2. Adjustments for	89.8
 a) Depreciation and amortization charge 	38.9
b) Impairment and gains	0.0
c) Finance income	(0.3)
d) Financial costs	51.2
3. Changes in working capital	(12.3)
a) Inventories	0.1
b) Trade and other receivables	6.0
c) Trade and other payables	(14.7)
d) Other current assets and current liabilities	(3.7)
4. Other cash flows from operating activities	(25.3)
a) Interest paid	(24.1)
b) Income tax paid proceeds	(1.2)
B) CASH FLOW FROM INVESTING ACTIVITIES	8.7
5. Acquisitions	(0.4)
6. Disposals	9.1
C) CASH FLOW FROM FINANCING ACTIVITIES	36.6
7. Equity instruments proceeds	200.1
8. Liability instruments proceeds	66.8
9. Liability instruments payments	(223.6)
10. Dividend payment	(6.7)
D) INCREASE IN CASH OR CASH EQUIVALENTS	86.9
Cash or cash equivalents at the beginning of the period	45.9
Cash or cash equivalents at the end of the period	132.9

Saeta Yield expects to generate c. €155m adjusted EBITDA







Note: Capacity refers to Gross Capacity

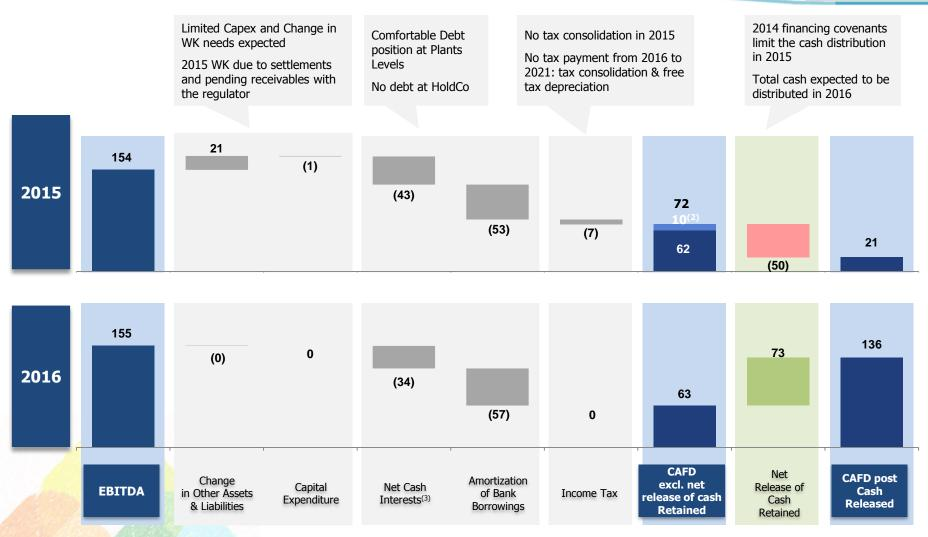
⁽¹⁾ Wind: Installed capacity of 538.5MW. Maximum administrative authorization of 533.2MW; Solar Thermal: Installed capacity and maximum administrative authorization of 149.8MW

⁽²⁾ Estimated cash available for distribution after investing and funding activities excluding net release of cash retained. Forecasts of financial information are based on current assumptions, are inherently uncertain and are subject to significant business and economic risks and uncertainties. The forecasts shown here are forward-looking statements and actual results may differ materially. Forecast assumes a pool price for 2016 of €49.8MWh, in line with the regulation case

Saeta Yield expects to generate c. €63m of recurrent CAFD⁽¹⁾







Note: Forecasts are based on assumptions described in section 1, including a pool price for 2015 of €49.5/MWh and for 2016 of €49.8MWh, in line with the regulation case

⁽¹⁾ Foreca<mark>sts of financial i</mark>nformation are based on current assumptions, are inherently uncertain and are subject to significant business and economic risks and uncertainties. The forecasts shown here are forward-looking statements and actual results may differ materially

⁽²⁾ Includes: €21m related to change in other assets and liabilities; -€1m related to Capex; -€7 related to taxes and -€4m of interests of Al-Andalus pending from 2014

Net cash interests calculated as "Cash interests paid" (€45m and €38m expected in 2015 and 2016, respectively) minus "Interests received" (€2m and €3m expected in 2015 and 2016, respectively)

Robust initial portfolio providing c. €57m dividend per year



Robust Initial Portfolio (689 MW)

Wind Solar Thermal





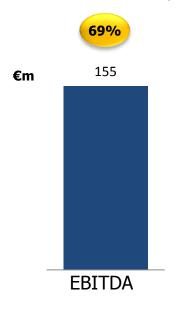
539 MW⁽¹⁾
16 wind farms

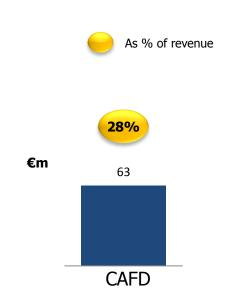
150 MW⁽¹⁾
3 CSP plants

- ✓ Long-life assets: 21 years remaining life
- Fully operational with good performance
- Regulated remuneration
- ✓ Euro denominated

Stable & predictable EBITDA and recurrent CAFD(2)

- Regulated revenues
- LT O&M contracts in place
- No CAPEX needs⁽³⁾
- No taxes from 2016 to 2021





Stable cash flows

€57m dividend in 2015 and 2016 (2) and 90% pay-out ratio onwards

Note: Capacity refers to Gross Capacity

- (1) Wind: Installed capacity of 538.5MW. Maximum administrative authorization of 533.2MW; Solar Thermal: Installed capacity and maximum administrative authorization of 149.8MW
- (2) Estimated cash available for distribution after investing and funding activities excluding net release of cash retained. Forecasts of financial information are based on current assumptions, are inherently uncertain and are subject to significant business and economic risks and uncertainties. The forecasts shown here are forward-looking statements and actual results may differ materially. Forecast assumes a pool price for 2016 of €49.8MWh, in line with the regulation case
- (3) There is a €1m of capex is pending in 2015. No more CAPEX is expected in the future as full service O&M contracts are in place.

Platform to benefit from accretive growth opportunities. The RoFO Agreement provides a floor in the growth profile

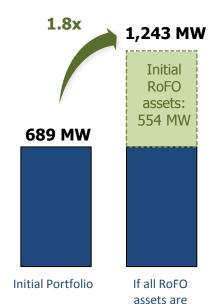


Saeta will benefit from ACS/GIP partnership and the RoFO Agreement

Right of First Offer Agreement:

- Initial portfolio to be offered before Dec17
- RoFO for all future energy infrastructure assets developed by ACS SI or DevCo with no geographic limitation

Initial RoFO Assets (554 MW)⁽¹⁾ USD EUR 102MW 124MW⁽²⁾ 150MW Call option 129MW 49MW



acquired⁽¹⁾

3rd Party Acquisitions

- Additional lever of growth
- Focused on our main markets: Europe & LatAm
- Significant and highly visible market potential
- Sellers already approaching Saeta.
 Specific opportunities under analysis

Clear Investment Criteria

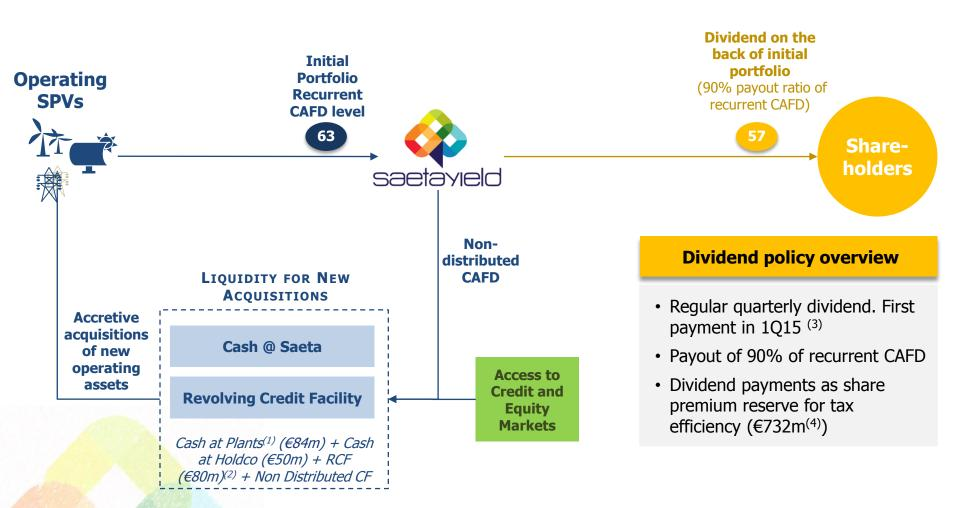
- √ Value Accretive acquisitions: positive DPS
- ✓ **Assets providing safe and secure cash flows:** in operation, long term revenue schemes, Investment grade off-takers or regulation in safe jurisdictions and strong currencies

⁽¹⁾ ACS currently owns a 51% stake in the two wind farms in Peru totalling 129MW, a 75% in the Portuguese wind farm totalling 124MW and a 100% stake in the solar thermal plants in Spain, in the wind farm in Mexico, in the wind farm in Uruguay and in the transmission lines asset in Peru

⁽²⁾ Lestenergia is in the process of carrying out a repowering to increase its capacity by 20MW

Saeta Yield business model: Total return company distributing a growing dividend





⁽¹⁾ Cash as of October 2014, adjusted by pre IPO restructuring and excluding debt service reserve account (€53m)

⁽²⁾ RCF is targeted to meet the company's liquidity needs due to seasonality impact. It could potentially be used as a bridge financing for acquisitions

⁽³⁾ First dividend will include the pro-rata for the days in Q1 2015 since transaction

⁽⁴⁾ Share premium once adjusted to reflect to the Equity Contribution concurrent with the Initial Offering