ZARDOYA OTIS, S.A. Lorea García Jáuregui Secretaria del Consejo de Administración

ZARDOYA OTIS, S.A. Golfo de Salónica, 73 28033 Madrid - España Teléfono 91 343 51 00 www.otis.com

Comisión Nacional del Mercado de Valores Dirección General de Mercados Edison, 4 28006 MADRID

Madrid, 28 de Enero de 2021

Acompañando esta carta, adjuntamos la siguiente información en inglés:

- Notes to the Interim Financial Statements for the 2nd Semester of 2020
- Quarterly Report for 2nd Semester 2020

NOTA: la citada información en inglés ha sido traducida por la propia entidad, bajo su exclusiva responsabilidad y no tiene la consideración de oficial

Atentamente, Lorea García Jáuregui

ZARDOYA OTIS S.A. AND SUBSIDIARIES

NOTES TO THE INTERIM FINANCIAL STATEMENTS FOR THE SECOND SEMESTER OF 2020

ZARDOYA OTIS S.A. AND SUBSIDIARIES NOTES TO THE INTERIM FINANCIAL STATEMENTS FOR THE SECOND SEMESTER OF 2020

1. Accounting policies

The accounting policies and consolidation processes applied in these interim financial statements are the same as those used when preparing the consolidated annual financial statements for the annual period ended November 30, 2019. The Group's consolidated financial statements as of November 30, 2020 have been prepared in accordance with the International Financial Reporting Standards (IFRS) endorsed by the European Union and in force at said date. The condensed consolidated interim financial statements for the six-month period ended May 31, 2020 set out the standards that entered into force in 2019 and have been adopted by the Group.

In relation to IFRS 9 *Financial Instruments*, it addresses the classification, measurement and derecognition of financial assets and liabilities, introduces new hedge accounting rules and a new financial asset impairment model.

The Group has reviewed and validated that the new guideline has no significant impact on the classification and measurement of its financial assets for the following reasons:

- The Group does not currently hold any debt instruments classified as available for sale.
- Equity investments currently held at fair value through profit and loss will continue to be measured on the same basis under IFRS 9.
- Debt instruments currently classified as held-to-maturity and measured at amortized cost meet the requirements to be classified at amortized cost under IFRS 9.

As explained in Note 5b, the Group has estimated the expected credit loss and credit risk depending on the age of the debt and experience in previous years, in accordance with a prior segregation of the customer portfolio and considering the current economic environment, in order to calculate the provisions necessary.

Details of receivables by age are shown below. In line with the estimated credit loss, the Group had provisioned EThs 739 as of November 30, 2020 (EThs 1,817 in 2019) for debt aged less than 6 months, which represented 0.8% (1.8% in 2019) of the balance of said age bracket, in line with the credit experience with our customers.

Thousands of euros	Total	Impaired	Net	Not matured	Matured but not
					impaired
Less than 6 months	86,395	(739)	85,656	66,007	19,649
Between 6 months and 1 year	13,708	(1,371)	12,337	-	12,337
Between 1 and 2 years	12,805	(4,192)	8,613	-	8,613
Over 2 years	19,739	(19,739)	-	-	-
Under litigation	44,242	(44,242)	-	-	-
Total	176,889	(70,283)	106,606	66,007	40,599

F.Y. 2020

F.Y. 2019

Thousands of euros	Total	Impaired	Net	Not matured	Matured but not
					impaired
Less than 6 months	100,281	(1,817)	98,464	78,100	20,364
Between 6 months and 1 year	13,673	(1,312)	12,360	-	12,360
Between 1 and 2 years	11,803	(5,051)	6,752	-	6,752
Over 2 years	18,511	(18,511)	-	-	-
Under litigation	42,399	(42,399)	-	-	-
Total	186,667	(69,090)	117,576	78,100	39,476

IFRIC 23 "Uncertainty over Income Tax Treatments": the Interpretation provides requirements that will be added to those of IAS 12 "Income Tax", specifying how the reflect the effects of uncertainty on accounting for income tax. Note 23 of these financial statements provides a breakdown of the provisions which shows that any impact of this Interpretation will not be significant for the financial reporting of the period commencing December 1, 2019.

IAS 28 (Amendment). "Investments in Associates and Joint Ventures": this narrow-scope amendment clarifies that long-term interests in an associate or joint venture that, in substance, form part of the net investment in the associate or joint venture but to which the equity method is not applied are accounted for in accordance with the requirements of IFRS 9. "Financial Instruments". The amendment of this IAS has no material impact on the Group.

IAS 19 (Amendment) *"Plan Amendment, Curtailment or Settlement"*: this amendment specifies how companies should determine pension expenses when changes to a defined benefit pension plan occur. The amendment is effective on or after January 1, 2019, although there have been no changes to the Group's defined benefit plans that entail application of this standard.

The Group has applied IFRS 16 *"Leases"* retrospectively as of December 1, 2019, although it has not restated the comparative figures for the 2019 reporting period, as permitted by the specific transition rules of the Standard. The reclassifications and adjustments arising from the new lease rules were, therefore, recognized in the opening statement of financial position as of December 1, 2019.

Under the new Standard, almost all leases are recognized in the statement of financial position, since the difference between operating leases and finance leases is eliminated and an asset (the right to use the lease asset) is recognized, together with a financial liability for the lease payments. The only exceptions are short-term, low-value leases.

The Standard affects principally the accounting of the Group's operating leases. At the end of 2019, the Group held operating lease commitments of EThs 17,097 over the next five years. This change in regulations will mean that, regarding the operating lease expense currently presented by the Group as "Other net expenses", the Group will, as from the period commencing December 1, 2019, recognize the asset and the liability for future payments related to these commitments. It has been determined that this will have no significant effect on the Group's profit but, however, the related depreciation will be recognized and will affect the Group's EBITDA (operating profit plus depreciation/amortization). All the information and impacts are set out in Note 7.

In 2020, there were no value adjustments with a material effect on the items of the assets, liabilities, equity, profit and loss or cash flows presented.

In the case of Zardoya Otis S.A., these financial statement have been prepared on the basis of the Company's accounting records and are presented in accordance with current mercantile legislation and the standards contained in the General Chart of Accounts approved by Royal Decree 1514/2007, together with the amendments to the latter included in Royal Decree 1159/2010 and Royal Decree 602/2016, in order to show a true and fair view of the Company's equity, financial position and results, as well as the accuracy of the cash flows shown on the statement of cash flows

2. Accounting estimates and judgements

The preparation of both the consolidated interim financial statements and the financial statements of Zardoya Otis, S.A. requires the use of certain critical accounting estimates. It likewise requires Management to exercise its judgement in the process of applying the Company's accounting policies. Consequently, the accounting estimates may differ from the final results of the circumstances assessed. These judgements and estimates are examined constantly and are based principally on historical experience and expectations of future events deemed reasonable.

3. Seasonality or cyclical nature of transactions in the annual period

The Group has no sales subject to significant variations over the year. In this respect, maintenance revenue is recognized on a straight-line basis when accrued. Consequently, seasonality is not considered significant for the purposes of these interim financial statements.

4. Changes in the companies that form part of the Group and transactions with non-controlling interests

In 2020, companies belonging to the CGU Zardoya Otis Group (Spain) acquired 100% of the shares in the companies N&V Servirema S.L.U. (February 25, 2020) and Puertas Automáticas Seleman, S.L (October 1, 2020). Likewise, a non-controlling interest of 5,87% was acquired in Ascensores Pertor, S.L. (November 4, 2020) and after the closing of the fiscal year, a non-controlling interest of 20% was acquired in Ascensores Eleva (December 22, 2020). All these companies are engaged in the maintenance and repair of elevators or automatic doors in Spain (see Note 8).

In 2019, companies belonging to the CGU Zardoya Otis (Spain) Group acquired 100% of the shares of the companies Otis Lliset S.L.U. (December 4, 2018) Sige Ascensores S.L. (May 27, 2019) and Elevadores Tormes S.L. (October 10, 2019). Likewise, 80% of Ascensores Eleva S.L. was acquired (June 28, 2019). All these companies are engaged in elevator maintenance and repair in Spain (see Note 8).

If these acquisitions had been made at the beginning of the period, the effect on the main figures of the consolidated income statement and statement of financial position would not have been significant.

5. Financial risk management

Financial risk factors

The Group's activities are exposed to a variety of financial risks: market risk (including foreign exchange risk, fair value interest risk and price risk), credit risk, liquidity risk and cash flow interest rate risk. The Group's global risk management program is focused on the uncertainty of the financial markets and trying to minimize any potential adverse effects on the Group's financial profitability.

Risk management is controlled by Group Management in accordance with policies approved by the Board of Directors of the parent company. Management assesses and hedges financial risks in close collaboration with the Group's operating units, in order to:

- Ensure that the most important risks are identified, assessed and managed.
- Ensure an appropriate operating segregation of the risk management functions.

- Ensure that the risk exposure level accepted by the Group in its operations is in line with its risk profile.

Impacts caused by the COVID-19 virus: the situation arising from the evolution of the COVID-19 virus adds a new uncertainty to the general business uncertainties. The effects of the situation of global pandemic may have an impact of the level of the demand and customer solvency. In this respect, the Group's directors and management are constantly supervising the evolution of the situation in order to tackle any financial or non-financial impacts that may arise with sufficient guarantees of success.

Specifically, the Zardoya Otis Group has implemented an Action Plan to Mitigate the Effects of COVID-19, the main features of which are:

- Creation of a Crisis Committee with the participation of the General Management Department, Human Resources, Safety and Works, Operations, Manufacturing, Medical Services, Systems and the Communication Area, in order to monitor the situation in real time and implement response actions.
- Actions with preventive measures will be put in place to protect employees and customers, assessing the Specific Risk in the different areas (on-site workers, administrative workers and sales representatives and plant workers).
- Actions to maintain service continuity through the pertinent contingency plans.
- Actions to mitigate the supply risk related to our service, material and equipment suppliers. Possible
 risks will be identified, actions will be taken to mitigate them and savings will be made through the
 reduction of certain supplies and services.

Market risk

(i) Foreign exchange risk

The Group operates internationally and, therefore, is occasionally exposed to foreign exchange risk arising from transactions in US dollars. Foreign exchange risk arises from future commercial transactions and recognized assets and liabilities. However, these transactions are not significant and the effect of a change in the interest rate would not have a material effect on the financial information as of November 30, 2020.

To hedge the foreign exchange risk on future commercial transactions for importing materials, Group companies use forward contracts negotiated with Otis Group Treasury Center.

The Group holds an investment in foreign currency in Otis Maroc S.A., the net assets of which are exposed to foreign exchange risk, although their value is not significant and the effect of a change in the exchange rate would not have a material effect on the Group's financial statements.

In relation to commercial export and import transactions, the Group is exposed to exchange rate risk that is not significant. At November 30, 2020, there were outstanding balances in currencies other than the euro equivalent to EThs 1,193 (EThs 2,477 in 2019).

(ii) Price risk

The Group has only limited exposure to commodity price risk.

Additionally, Group companies do not hold investments in companies outside the Group and, therefore, they are not exposed to securities price risk.

b) Credit risk

The Group has no significant concentrations of risk with customers and there are no significant old credit balances. The Group has policies in place to ensure that installation sales are made to customers with appropriate credit histories and, in addition, regular debt-monitoring procedures are conducted by the departments involved in debt collection.

To minimize credit risk, the Group has risk management policies in place to limit the amount of risk with any one financial institution. The credit risk arises from cash and cash equivalents, financial instruments, deposits with financial institutions, debt available for sale and receivables. The banks and financial institutions with which the Group works are of recognized prestige and have high credit ratings.

The amounts of trade receivables are shown in the statement of financial position net of the provision for impairment. At November 30, 2020, said provision was EThs 70,284 (EThs 69,090 at November 30, 2019). The Group estimates the provision in accordance with the age of the debt and experience in earlier years, in line with the previous segregation of the customer portfolio and the current economic environment, to calculate the necessary provisions. In the six-month period, the Group cancelled a provision of EThs 1,981 (EThs 14,199 in 2019) with no effect on profit and loss. This amount was written off against the customer account because it related to uncollectible balances.

As of November 30, 2020, the Group held current deposits with financial institutions of EThs 11,338 (EThs 13,492 as of November 30, 2019). As stated above these deposits are placed with prestigious financial institutions in Spain and Portugal.

Additionally, as of November 30, 2020, the Group's cash and cash equivalents caption showed cash deposits held by Zardoya Otis, S.A. with Otis Treasury Center INC (OTC) for EThs 14,000. Deposits with Group companies were cash placements maturing at 30 days, which accrued an average interest rate of 0.01%, approximately 0.01 percentage points higher than the normal market rate.

c) Liquidity risk

Conservative liquidity risk management implies maintaining sufficient cash and marketable securities and the availability of funding through an adequate amount of committed credit facilities. For this purpose, group Treasury aims to maintain flexibility in funding by keeping committed credit lines available.

As of November 30, 2020, cash and cash equivalents represented EThs 57,886 (EThs 50,489 November 30, 2019), including amounts held as cash, in banks and as current deposits with financial institutions.

The change in the statement of cash flows in relation to operating, investing and financing activities is shown below:

	2020 (*)	2019
Cash at beginning of period	50,589	56,445
Cash flow from operating activities	179,423	172,388
Cash flow from investing activities	(16,730)	(19,385)
Cash flow from financing activities	(155,396)	(158,859)
Cash at end of period	57,886	50,589

d) Cash flow and fair value interest rate risk

As the Group does not hold important remunerated assets, income and cash flows from operating activities are substantially independent of changes in market interest rates.

The Group does not use financial derivatives to hedge interest rate risks derived from its activity.

The Group's interest rate risk arises on non-current borrowings tied to variable indexes. The variable interest rate applied to the loans from financial institutions is subject to fluctuations in the Euribor.

As stated in Note 13, the Group did not hold any borrowings at fixed rates at November 30, 2020 and 2019.

e) Capital risk management

The Group's objectives in relation to capital management are to safeguard its capacity to maintain sustained long-term profitability; to have the capacity to fund both its internal and external growth through acquisitions; to obtain adequate yields for the shareholders and to maintain an optimal capital structure that includes equity, the generation of its own cash from the business in each year and, as far as necessary, borrowings at the lowest cost possible.

The Group considers leverage as a capital management indicator. It is calculated by dividing the net debt by the total capital. The net debt is calculated as total borrowings plus other financial liabilities less cash and cash equivalents less current financial assets.

	2020	2019
Borrowings (current and non-current)	290	795
Other current and non-current financial liabilities	7,428	16,450
Cash and cash equivalents	(57,886)	(50,589)
Net financial debt	(50,168)	(33,344)
Equity	417,810	422,934
Leverage (*)	-0.14	-0.09

(*) (Net financial debt/(Net financial debt + Equity))

At November 30, 2020, the net financial debt represented -0.2281 of EBITDA (-0.1597 at the end of 2019). (EBITDA = Operating profit plus amortization plus depreciation).

6. Property, plant and equipment and intangible assets

In 2020, investments of EThs 9,080 and EThs 3,751 were made in property, plant and equipment and intangible assets, respectively (EThs 5,907 and EThs 24,237 in 2019).

At the end of the period, there were purchase commitments of EThs 1,206 for property plant and equipment (EThs 858 in 2019), EThs 441 of which had been paid in advance (EThs 46 in 2019).

In 2020, impairment testing of the goodwill recognized in each CGU showed the assets to have a higher value in use than their net carrying amounts. Therefore, the financial information for 2020 does not recognize any impairment of the value of intangible assets.

7. Leases

The Group adopted IFRS 16 *"Leases"* retrospectively as of December 1, 2019, although it has not restated the comparative figures for the 2019 reporting period, as permitted under the specific transition rules of the Standard. The reclassifications and adjustments that arise from the new rules on leases are therefore recognized in the opening statement of financial position as of December 1, 2019.

Since December 1, 2019, leases have been recognized as a right-of-use asset and the related liability as of the date on which the leased asset becomes available for use by the Group. Each lease payment is allocated between the liability and the finance cost. The finance cost is taken to profit and loss over the term of the lease in such a way as to product a constant regular interest rate on the outstanding balance of the liability for each reporting period.

With the application of IFRS 16, the Group recognizes lease liabilities in relation to the leases that had previously been classified as "operating leases" under the principles of IAS 17 *"Leases"*. These liabilities are measured as the present value of the remaining lease payments discounted at the lessee's incremental borrowing rate of 2.81%.

The right-of-use assets associated with real estate leases are initially measured at the amount at which the liability is initially measured, as described in the preceding paragraph. The right-of-use asset is depreciated over the lease term on a straight-line basis.

The right-of-use assets recognized are related to the following types of assets:

Nover	nber 30 2020	December, 1 2019
Real estate	15,253	15,099
Equipment	1,528	450
Vehicles	11,734	16,723
Total right-of-use assets	28,516	32,272

At November 30, lease liabilities matured as follows:

	Less than 1 yr.	Between 1 & 3 yrs	Over 3 yrs	Total
Lease liabilities	629	15,970	11,916	28,516

The difference between the depreciation of the leased asset and the payments is classified as a finance cost.

The impacts of applying the rules on leases are as follows:

	November, 30 2020	
Depreciation of assets (Expense)	11,393	
Operating lease payments (Note 21) (12,114)	
Finance cost (Note 22)	722	

The reclassifications of cost increased the EBITDA for the period by EThs 12,114.

8. Business combinations

F.Y. 2020:

In 2020, companies belonging to the CGU Zardoya Otis Group (Spain) acquired 100% of the shares in the companies N&V Servirema S.L.U. (February 25, 2020) and Puertas Automáticas Seleman, S.L (October 1, 2020). Both these companies are engaged in the maintenance and repair of elevators or automatic doors in Spain (see Note 8).

F.Y. 2019:

In 2019, companies belonging to the CGU Zardoya Otis (Spain) Group acquired 100% of the shares of the companies Otis Lliset S.L.U. (December 4, 2018) Sige Ascensores S.L. (May 27, 2019) and Elevadores Tormes S.L. (October 10, 2019). Likewise, 80% of Ascensores Eleva S.L. was acquired (June 28, 2019). All these companies are engaged in elevator maintenance and repair in Spain (see Note 8).

9. Dividends

In 2020, the company distributed four quarterly dividends as follows:

1st dividend: 0.080 euros gross per share, charged to the 2020 period. Declared on March 20, 2020 and paid out on April 09, 2020. Shares: 470,464,311 (treasury shares: 385,869) Gross total = 37,637,144.88 euros	37,606
Dividend charged to reserves: 0.060 euros gross per share. Declared on June 16, 2020 and paid out on July 10, 2020 Shares: 470,464,311 (treasury shares: 385,869) Gross total = 28,277,858.70 euros	28,205
2nd dividend: 0.065 Euros gross per share, charged to the period 2020. Declared on September 15, 2020 and paid out on October 9, 2020. Shares: 470,464,311 (treasury shares: 385,869) Total = 30,580,180.20 euros	30,555
Dividend at end of period	96,366
3rd dividend: 0.068 euros gross per share, charged to the period 2020. Declared on December 15, 2020 and paid out on January 11, 2021. Shares: 470,464,311 (treasury shares: 2,049,865) Total = 31.991.573,15 Euros	31,852
TOTAL 2020	128,218

10. Treasury shares

The Ordinary General Shareholders' Meeting of Zardoya Otis, S.A. held on May 23, 2018 authorized the Board of Directors to acquire, directly or indirectly, treasury shares of Zardoya Otis, S.A., observing the limits and requirements set out in article 146 and related articles of the Capital Companies Law.

At its meeting of December 11, 2018, the Board of Directors agreed to acquire treasury shares so that they could be used in company acquisition transactions.

As of November 30, 2020, Zardoya Otis, S.A. held 1,420,016 treasury shares (385,869 treasury shares at the end of 2019) for a value of EThs 8,087 (EThs 2,572.at the end of 2019).

F.Y. 2020:

During 2020, 1,598,708 shares were acquired for a value of EThs 8,806. On November 4, 2020, a noncontrolling interest of 5.87% was purchased in Ascensores Pertor, S.L in a share exchange whereby 564,561 shares, valued at EThs 2,964 with an acquisition cost of EThs 3,291, were handed over

F.Y. 2019:

In 2019, as a consequence of one of the acquisition transactions (Ascensores Eleva, S.L.) mentioned in Note 8, Zardoya Otis, S.A. acquired 922,794 shares for a value of EThs 6,206 and handed over in exchange, on June 28, 2019, 536,925 treasury shares valued at EThs 3,557.

11. Segment reporting

This information is included in Section 11 of the selected information of the six-monthly financial report.

12. Related-party transactions

This information is included in Section 14 of the selected information of the six-monthly financial report.

13. Borrowings

As of November 30, 2020 and 2019, the carrying amount of current borrowings from financial institutions was equal to its fair value, since the impact of discounting was not significant. Interest accrued in the period was EThs 65 (2019: EThs 104).

At November 30, 2020:

	1			
	Current	2020	2021	Noncurrent
Borrowings from financial				
institutions	155	-	-	-
Other	135			
EThs	290	-	-	-

1

At November 30, 2019:

	Current	2019	2020	Noncurrent
Borrowings from financial institutions Other	795	-		
EThs	795	-		

14. Welfare commitments

Post-employment commitments held with Group employees, consisting of the payment of social security benefit complements, other retirement benefits and life insurance premiums, are met through group insurance policies and are classified as defined benefit plans.

The liability recognized on the statement of financial position for the defined benefit plans is the present value of the obligation at reporting date less the fair value of the assets attached to the plan. The defined benefit obligation is calculated annually, once the salary adjustment process has concluded in October, by independent actuaries, using the projected unit credit method. The consolidated income statement in these financial statements shows an expense of EThs 2,023 (2019: EThs 1,697) for this item, presented as employee benefit expenses.

The amounts recognized in the consolidated and individual income statements of Zardoya Otis, S.A. are as follows:

2020	2019	
2,387	2,012	
408	713	
(433)	(741)	
(339)	(287)	
-	-	
2,023	1,697	_
	2,387 408 (433) (339)	2,387 2,012 408 713 (433) (741) (339) (287)

15. Deferred taxes

Deferred taxes are calculated on the temporary differences that arise between the tax bases of the assets and liabilities and their carrying amounts in the consolidated annual financial statements. In order to determine their amounts, tax rates enacted or substantially enacted at the reporting date and expected to apply when the deferred tax asset is realized or the deferred tax liability is settled are used.

	Deferred tax asset	Deferred tax liability
At November 30, 2018	24,197	23,672
P&L impact	(723)	(2,323)
Movement due to change in rate	-	- 3,598
Business combinations		5,590
November 30, 2019	23,474	24,947
P&L impact	(641)	(2,508)
Movement due to change in rate	-	-
Business combinations	-	219
November 30, 2020	22,833	22,658

16. Events after the reporting date

On December 15, 2020, Zardoya Otis, S.A. declared the third interim dividend charged to the profit for the period for a gross amount of 0.068 euros per share. The resulting amount was a total gross dividend of EThs 31.992, which was paid out on January 11, 2021.

On December 22, 2020, a non-controlling interest of 20% in Ascensores Eleva was acquired through an exchange of securities, in which Zardoya Otis handed over 309,713 shares, valued at EThs 1,762, in payment.

At the date of approval of this financial information, the Company holds 2,049,865 treasury shares with an acquisition value of EThs 11,823, which will be used for the acquisition of companies during 2021.



ZARDOYA OTIS, S.A

QUARTERLY REPORT FOR

4TH QUARTER 2020

FISCAL YEAR: DECEMBER 1, 2019 – NOVEMBER 30, 2020





1. ENVIRONMENT AND PROSPECTS

According to the **International Monetary Fund (IMF) Annual Report 2020**, the world is facing a crisis like no other. To tackle the health emergency, countries had to bring economic life to a standstill during the Great Lockdown, which created the worst recession since the Great Depression. Enormous uncertainty clouded the prospects for the global economy and the world is facing the pandemic's unknowns.

In addition, according to the data of the **IMF Executive Board in its consultation with Spain**, our country has been one of the hardest hit be the Covid-19 pandemic, which has affected Spain's society and economy severely after five years of heavy growth in employment.

Under a baseline scenario without new widespread strict containment measures, the IMF has forecast that activity will contract by about 12% in 2020, and partially recover by about 7% in 2021. According to the IMF, the recovery rests on a strong rebound in private consumption and a substantial increase in public investment financed mainly by the funds of the **EU Recovery and Resilience Facility**. The outlook is highly uncertain and will crucially depend on the containment of the different wave of infections and the preparedness of the health system; size, timing, and composition of EU-funded additional spending; as well as on the success of policy measures to mitigate the pandemic's consequences.

The **IMF forecasts for the 3 countries where the Zardoya Otis Group operates** are set out below, although the FMI itself acknowledges that, in the present context, it is difficult to make forecasts:

				Forecasts		Outlook		
GDP	2018	2019	2020	2021	2022	2023	2024	2025
SPAIN	2.4%	2.0%	-12.8%	7.2%	4.5%	3.4%	2.8%	1.5%
PORTUGAL	2.6%	2.2%	-10.0%	6.5%	4.8%	2.9%	2.0%	1.7%
MOROCCO	3.0%	2.2%	-7.0%	4.9%	3.5%	3.7%	3.7%	3.7%

				Forecasts		recasts Outlo		tlook	
CPI	2018	2019	2020	2021	2022	2023	2024	2025	
SPAIN	1.7%	0.7%	-0.2%	0.8%	1.4%	1.6%	1.6%	1.7%	
PORTUGAL	1.2%	0.3%	0.0%	1.1%	1.2%	1.2%	1.4%	1.5%	
MOROCCO	1.6%	0.2%	0.2%	0.8%	1.2%	1.6%	1.8%	2.0%	

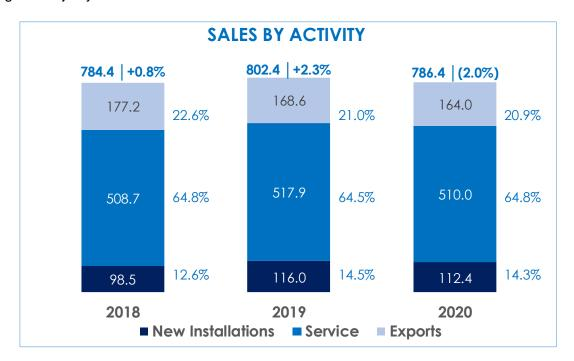
				Forecasts Outlook				
UNEMPLOYMENT	2018	2019	2020	2021	2022	2023	2024	2025
SPAIN	15.3%	14.1%	16.8%	16.8%	15.7%	14.9%	14.4%	14.2%
PORTUGAL	7.0%	6.5%	8.1%	7.7%	6.9%	6.5%	6.2%	6.0%
MOROCCO	9.8%	9.2%	12.5%	10.5%	9.7%	9.1%	8.7%	8.5%



2. BUSINESS EVOLUTION

SALES:

Total consolidated sales at the end of the fourth quarter of 2020 were 786.4 million euros, in comparison with the 802.4 million euros at the end of the fourth quarter of 2019, representing a drop of 2.0%. We can consider this figure as moderate, given the economic consequences generated by the Covid-19 pandemic, which has affected a great majority of sectors and markets worldwide.



(Millions of euros – cumulative figures at the end of 2020)

For comparative purposes, the New Installations and Service figures for the periods 2019 and 2018 include reclassifications between them for EThs 52,464 and EThs 41,994, respectively, relating to new elevators installed in buildings that did not originally have an elevator. For presentation purposes, the Zardoya Otis Group now considers this activity as New Sales while, in the past, it was considered part of the Service activity.

New installations

The value of new installations at the end of 2020 was 112.4 million euros, 3.1% down on the 116.0 million euros in 2019. However, the 2020 value continues to be 14.1% higher than the value in 2018 and much higher than that of preceding years, with cumulative growth of 74.6% since the end of 2015. In 2020, new installation sales accounted for 14.3% of total sales (14.5% in 2019).

Service

Consolidated service sales totalled 510.0 million euros (517.9 million euros in 2019), representing a decrease of 1.5%, continuing the trend shown in previous quarters of exceeding 2018 levels.

The service activity represented 64.8% of the Group's total billing in 2020 (64.5% in 2019).

Exports

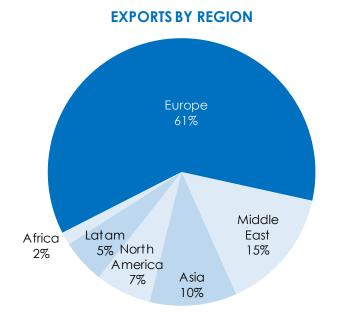
At the end of 2020, net accumulated Export Sales, after elimination of the sales to our subsidiaries in the consolidation process, were 164.0 million euros, 2.7% down on the 168.6 million euros obtained in 2019.



In spite of this drop, the behaviour of export figures showed an upward trend during the whole of 2020, reaching 37.6 million euros in the first quarter, 38.4 in the second, 41.2 in the third and, finally, 46.8 million euros in the fourth quarter of 2020. The fourth-quarter figure compares favourably with the 43.1 million euros of the fourth quarter of 2019, showing an increase of 8.7%.

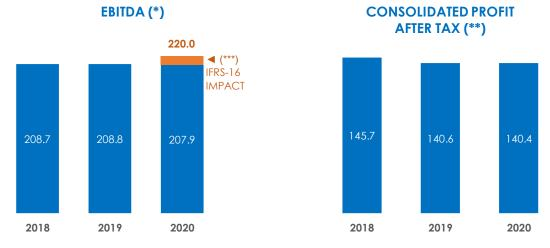
Export sales represented 20.9% of Group consolidated sales at the end of 2020 (21% at the end of 2019).

Exports to European countries grew by 6.4% in comparison with the preceding year and exports to African countries more than doubled, as a result of our special effort to introduce our products into these countries and also into those in central and northern Europe.



The graph shows the geographical destinations of the exports of 164.0 million euros in 2020.

RESULTS:



(*) EBITDA in millions of euros – cumulative figures at the end of each fiscal period.

(**)Consolidated profit after tax on continuing operations attributable to the Company's shareholders for each fiscal period – expressed in millons of euros.

(***) Shows the impact higher depreciation of 11.4 million euros and 722 thousand euros of finance cost, resulting from application of IFRS 16 "Leases".



EBITDA (operating profit plus amortization and depreciation) at the end of 2020 was 220.0 million euros, 5.3% higher than the 2019 figure

The year-end EBITDA includes the positive effect of 11.4 million euros derived from application of "IFRS 16. *Leases*", which introduces the requirement for companies to report leased assets attached to their activity on their balance sheets (as mentioned in Note 7 of the Notes to the Interim Financial Statements for the second semester of 2020, the Group has been applying this Standard since December 1, 2019, although it has not restated the comparative figures for the fiscal year ended November 30, 2019, as permitted by the Standard's specific transitional rules). If the aforementioned effect of IFRS 16 is not included, the resulting EBITDA would have been 207.9 million euros, similar to the 208.8 million euros of 2019.

Consolidated profit before tax was 185.6 million euros in 2020, 0.9% down on the 2019 figure.

Profit after tax was 140.4 million euros in 2020, slightly down by 0.1% on the 140.6 million euros obtained in 2019.

As in the first semester of 2020, in the second semester the Group continued to apply numerous operational, commercial and cost containment measures, which partially allowed us to offset the impacts of the worldwide pandemic. At the same time, we placed priority on the safety of our employees and customers, in order to ensure the service level to which our customers and users are accustomed.



3. OTHER KEY DATA

(*) Includes cumulative figures at the end of each fiscal period for New Sales, Modernizations and Exports.

For comparative purposes, the orders received figures for 2019 and 2018 include sums of EThs 148,745 and EThs 151,102, respectively, relating to exports to distributors, other Otis companies and end customers in the Marine sector. Similarly, the backlog of unfilled orders for 2019 and 2018 contains sums of EThs 25,465 and EThs 20,669 for the same items. For presentation purposes, the Zardoya Otis Group now includes the transactions described in their Exports figures.



Orders received and backlog of unfilled orders

At the end of 2020, the total cumulative amount was 345.6 million euros, including orders received for modernizations, new installations and exports, in both new and existing buildings and Marine. In the case of Marine, it has been affected by the pandemic, since it includes the international cruise ship activity, which has not shown any signs of recovery to date. The cumulative figure at the end of 2020 represents a decrease of 4.9% on the 363.5 million euros obtained in the same period of 2019, although it is higher than the 2018 figure.

The backlog of unfilled orders at the end of 2020 was 183.6 million euros, a moderate decrease of 1.1% in comparison with the 185.6 million euros at the end of 2019.

Units under maintenance

In spite of the unfavourable economic environment due to the pandemic, our units under maintenance remained stable and showed a slight growth of 0.2% in comparison with the end of 2019, totalling 294,333 units at the end of 2020. Attention should be drawn to the fact that we have been successful in maintaining our portfolio almost through organic growth alone, in spite of the difficulties the economy is undergoing.

4. CONDENSED CONSOLIDATED INCOME STATEMENT

(Cumulative figures at the end of the fiscal year expressed in millions of euros)

	2020	2019
SALES	786.4	802.4
OTHER REVENUE	1.7	1.3
RAW MATERIALS AND CONSUMABLES USED	(248.1)	(274.0)
EMPLOYEE BENEFIT EXPENSE	(268.9)	(262.1)
OTHER EXPENSES	(51.1)	(58.8)
EBITDA (*)	220.0	208.8
AMORTIZATION, IMPAIRMENT AND GAINS/(LOSSES) ON DISPOSALS OF FIXED ASSETS (*)	(33.6)	(21.6)
OPERATING PROFIT	186.3	187.2
REVENUE FROM FINANCING ACTIVITIES	0.2	0.3
COST OF FINANCING ACTIVITIES (*)	(1.1)	(0.2)
NET FOREIGN EXCHANGE DIFFERENCES	(0.1)	(0.1)
OTHER GAINS/LOSSES	0.2	0.0
PROFIT BEFORE TAX	185.6	187.2
INCOME TAX EXPENSE	(44.5)	(46.0)
PROFIT FOR THE YEAR	141.1	141.2
ATTRIBUTABLE TO:		
ATTRIBUTABLE SHAREHOLDERS	140.4	140.6
NCI	0.7	0.7

(*) In 2020, shows the impact of higher depreciation of 11.4 million euros and 722 thousand euros in finance costs, derived from application of "IFRS 16. Leases".



5. DIVIDENDS

The Board of Directors, at its meetings held in December 2019 and March 2020, approved, respectively, the third interim dividend charged to the 2019 profit and the first interim dividend charged to the 2020 profit, which were paid out on January 10 and April 9, 2020, respectively. In addition, the Ordinary General Shareholders' Meeting of Zardoya Otis held on June 16, 2020 passed a resolution to distribute a dividend charged to reserves, which was paid out on July 10, 2020. Subsequently, at its September meeting, the Board of Directors approved the second interim dividend charged to the 2020 profit, which was paid out on October 9.

Date	Gross per share	Charged to	Shares entitled to dividend	Gross total
		5		
January 10	0.080 euros	3rd interim 2019	470,464,311	37,637,144.88 €
April 09	0.080 euros	1st interim 2020	470,464,311	37,637,144.88€
July 10	0.060 euros	Reserves	470,464,311	28,227,858.66€
October 9	0.065 euros	2nd interim 2020	470,464,311	30,580,180.22€
Treasury sha	ares		(385,869)	(109,972.67)€
Total			470,078,442	133,972,355.97 €

6. TREASURY SHARES

The Ordinary General Shareholders' Meeting of Zardoya Otis, S.A. held on May 23, 2018 authorized the Board of Directors to acquire, directly or indirectly, treasury shares of Zardoya Otis, S.A., observing the limits and requirements set out in article 146 and related articles of the Capital Companies Law.

At its meeting of December 11, 2018, the Board of Directors agreed to acquire treasury shares so that they could be used in company acquisition transactions.

At November 30, 2020, Zardoya Otis, S.A. held 1,420,016 treasury shares (385,869 treasury shares at the end of 2019) for a value of EThs 8,087 (Eths 2,572 at the end of 2019).

In F.Y. 2020, 1,598,708 shares were acquired for a value of EThs 8,806. On November 4, 2020, a non-controlling interest of 5.87% was acquired in Ascensores Pertor, S.L. through a share exchange, in which 564,561 shares, valued at EThs 2,964 with an acquisition cost of EThs 3,291, were handed over.

7. FINANCIAL RISK MANAGEMENT FOURTH QUARTER 2020

The Group's activities are exposed to a variety of financial risks: market risk (including foreign exchange risk, fair value interest risk and price risk), credit risk, liquidity risk and cash flow interest rate risk. The Group's global risk management program is focused



on the uncertainty of the financial markets and trying to minimize any potential adverse effects on the Group's financial profitability.

Risk management is controlled by Group Management in accordance with the supplementary information to the annual corporate governance report as of November 30, 2019. Management assesses and hedges financial risks in close collaboration with the Group's operating units, in order to:

- Ensure that the most important risks are identified, assessed and managed,
- Ensure an appropriate operating segregation of the risk management functions,
- Ensure that the risk exposure level accepted by the Group in its operations is in line with its risk profile.

8. SIGNIFICANT EVENTS AS OF THE FOURTH QUARTER 2020 AND AFTER THE REPORTING DATE

At its December meeting, the Board of Directors approved the third interim dividend charged to the 2020 profit, which was paid out on January 11, 2021 as follows:

Date	Gross per share	Charged to	Shares entitled to dividend	Gross total
January 11	0.068 euros	3rd interim 2020	470,464,311	31,991,573.15€
Treasury share	es		(2.049.865)	(139,390.82)€
Total			468,414,446	31,852,182.33 €

In 2020, companies belonging to the CGU Zardoya Otis Group (Spain) acquired 100% of the shares in the companies N&V Servirema S.L.U. (February 25, 2020) and Puertas Automáticas Seleman, S.L (October 1, 2020). Likewise, a non-controlling interest of 5.87% was acquired in Ascensores Pertor, S.L. (November 4, 2020) and, after the 2020 reporting date, a non-controlling interest of 20% was acquired in Ascensores Eleva (December 22, 2020).

MEASURES TO COMBAT THE HAZARDOUS SITUATION CAUSED BY COVID-19

The reports published previously on the F.Y. 2020 set out the measures that the Zardoya Otis Group has adopted in the light of the situation caused by the pandemic, in order to ensure the health and safety of its customers and employees, as well as the continuity of its operations and its levels of service, within the limitations imposed by the regulations in force during each phase of the process.

In addition to technical assistance, Zardoya Otis is currently remotely monitoring the operation of more than 100,000 elevators on a permanent basis using predictive analysis, thus avoiding incidents before they occur and also solving failures through remote intervention.



(2.7)

(2.0)

168.6

802.4

9. EXHIBIT – KEY DATA:

Exports

At the end of fiscal year 2020 (December 1, 2019 - November 30, 2020), the total consolidated figures and the comparison thereof with those for the fiscal year 2019 were as follows

Key Data, 4th Quarter 2020							
Consolidated figures in millions of euros							
	% varian						
Results	2020	2019	20/19				
EBITDA (*)	220.0	208.8	5.3				
EBITDA (w/oIFRS-16 impact)	207.9	208.8	(0.5)				
Profit before tax	185.6	187.2	(0.9)				
Profit after tax	140.4	140.6	(0.1)				
			% variance				
Sales	2020	2019	20/19				
New Installations	112.4	116.0	(3.1)				
Service	510.0	517.9	(1.5)				

Orders received (**) Backlog of unfilled orders (**)	2020	2019	% variance 20/19
Orders received	345.6	363.5	(4.9)
Backlog	183.6	185.6	(1.1)

Total

164.0

786.4

Units under maintenance	2020	2019	% variance 20/19
Units under maintenance	294,333	293,746	0.2

(*) Shows the impact of higher depreciation of 11,4 million euros derived from application of "IFRS 16. Leases".

(**) Includes the New Installations, Modernizations and Exports figures.