

According to article 228 of the Legislative Royal Decree 4/2015 of October 23 approving the revised text of the Securities Market Act, Inmobiliaria Colonial, S.A. ("Colonial" or the "Company") hereby reports the following:

REGULATORY ANNOUNCEMENT ("HECHO RELEVANTE")

Following the Regulatory Announcement published on the 15th of January 2018, with the registered number 260651, Colonial publishes the documentation to support the presentation to analysts and investors that will be held to inform about the agreements reached regarding new investments. The webcast will be held today thursday 18th of January 2018 at 6:30 PM (CET).

The information regarding the presentation is detailed below:

From Spain: +34 914142021 + Pin Code 92087306#

From the Netherlands: +31 107138194 + Pin Code 92087306#

From the UK: +44 2030432440 + Pin Code 92087306#

The presentation can be followed online through the following link:

http://event.onlineseminarsolutions.com/r.htm?e=1584154&s=1&k=A460E9DEE4C8650153A5C0221CBFCD7A

In addition, the presentation will be available on the website of the company.

Madrid, January 18th, 2018

January 2018





By attending this presentation and receiving this document, you are agreeing to be bound by the following limitations. Any failure to comply with these restrictions may constitute a violation of applicable securities laws and/or may result in civil, administrative or criminal liabilities.

This document is strictly confidential and is being furnished to you solely for your information. It may not be reproduced, or redistributed to any other person, and it may not be published, in whole or in part, for any purpose.

The information contained in this presentation ("Presentation") has been prepared by Inmobiliaria Colonial, S.A. (the "Company") and has not been independently verified and will not be updated. No representation, warranty or undertaking, express or implied, is made as to, and no reliance should be placed on, the fairness, accuracy, completeness or correctness of the information or opinions contained herein and nothing in this Presentation is, or shall be relied upon as, a promise or representation. None of the Company nor any of its employees, officers, directors, advisers, representatives, agents or affiliates shall have any liability whatsoever (in negligence or otherwise, whether direct or indirect, in contract, tort or otherwise) for any loss howsoever arising from any use of this Presentation or its contents or otherwise arising in connection with this Presentation.

This Presentation is for information purposes only and is incomplete without reference to, and should be viewed solely in conjunction with, the oral briefing provided by the Company and the Company's publicly available information. The information and opinions in this presentation are provided as at the date hereof and subject to change without notice. It is not the intention to provide, and you may not rely on these materials as providing, a complete or comprehensive analysis of the Company's financial or trading position or prospects.

This Presentation does not constitute investment, legal, accounting, regulatory, taxation or other advice and does not take into account your investment objectives or legal, accounting, regulatory, taxation or financial situation or particular needs. You are solely responsible for forming your own opinions and conclusions on such matters and for making your own independent assessment of the Company. You are solely responsible for seeking independent professional advice in relation to the Company. No responsibility or liability is accepted by any person for any of the information or for any action taken by you or any of your officers, employees, agents or associates on the basis of such information.

This Presentation contains financial information regarding the businesses and assets of the Company. Such financial information may not have been audited, reviewed or verified by any independent accounting firm. The inclusion of such financial information in this Presentation or any related presentation should not be regarded as a representation or warranty by the Company, its affiliates, advisors or representatives or any other person as to the accuracy or completeness of such information's portrayal of the financial condition or results of operations by the Company and should not be relied upon when making an investment decision. Certain financial and statistical information in this document has been subject to rounding off adjustments. Accordingly, the sum of certain data may not conform to the expressed total.

Certain statements in this Presentation are forward-looking. By their nature, forward-looking statements involve a number of risks, uncertainties and assumptions which could cause actual results or events to differ materially from those expressed or implied by the forward-looking statements. These include, among other factors, changing economic, business or other market conditions, changing political conditions and the prospects for growth anticipated by the Company's management. These and other factors could adversely affect the outcome and financial effects of the plans and events described herein. Forward-looking statements contained in this Presentation and based upon past trends or activities should not be taken as a representation that such trends or activities will continue in the future. The Company does not undertake any obligation to update or revise any forward-looking statements, whether as a result of new information, future events or otherwise.

The market and industry data and forecasts included in this Presentation were obtained from internal surveys, estimates, experts and studies, where appropriate as well as external market research, publicly available information and industry publications. The Company, it affiliates, directors, officers, advisors and employees have not independently verified the accuracy of any such market and industry data and forecasts and make no representations or warranties in relation thereto. Such data and forecasts are included herein for information purposes only. Accordingly, undue reliance should not be placed on any of the industry or market data contained in this Presentation.

NEITHER THIS DOCUMENT NOR ANY OF THE INFORMATION CONTAINED HEREIN CONSTITUTES AN OFFER OF PURCHASE, SALE OR EXCHANGE, NOR A REQUEST FOR AN OFFER OF PURCHASE, SALE OR EXCHANGE OF SECURITIES, OR ANY ADVICE OR RECOMMENDATION WITH RESPECT TO SUCH SECURITIES.

PRESENTING MANAGEMENT TEAM



Pere Viñolas
Chief Executive Officer



Carmina Ganyet
Corporate Managing Director



Carlos Krohmer
Chief Corporate Development Officer



Alpha III

| 01 | Portfolio Overview |
|----|-------------------------------|
| 02 | Acquired Assets |
| 03 | Transaction Summary |
| 04 | Update Parc Glories Barcelona |
| 05 | Conclusion |



01 Portfolio Overview



Alpha III – 2018 starts with full delivery of annual acquisition target

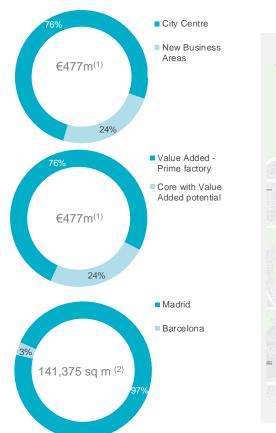
Acquisitions for a total volume of €477m¹

- > Acquisition of 4 assets in Madrid and 1 asset in Barcelona
- > Attractive value added returns through Prime factory projects
- > Off-market transactions enabling competitive entry prices with strong yields on cost

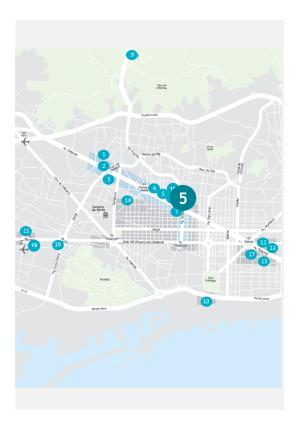
BUSINESS MIX1

MADRID

BARCELONA







6

¹ Acquisition price + total estimated project capex 2 GLA above ground

Colonial

Alpha III – 2018 starts with full delivery of annual acquisition target

Acquisitions for a total volume of €477m¹

- > 2 Prime Factory projects and 2 core office assets in Madrid
- > 1 prime asset in Barcelona with high potential for flexible office space
- > Attractive value added returns through Prime factory projects
- > Exposure to high growth markets South of Madrid's CBD



Méndez Álvaro Campus

Madrid - Inside M-30



Value Added – Prime factory GLA: 89,871 sq m Total Investment¹: €272m - €287m

Yield on Cost²: 7%-8%

Méndez Álvaro office Scheme Madrid - Inside M-30



Value Added – Prime factory GLA: 20,275 sq m Total Investment¹: €68m

Yield on Cost²: 7%-8%



3 EGEO Madrid - Campo de las Naciones



Core with value added potential GLA: 18,254 sq m

Total Investment¹: €79m

Yield on Cost²: 5%





Core with value added potential GLA: 8,663 sq m

Total Investment¹: €33m

Yield on Cost²:



5 Gala Placidia
Barcelona CBD



Value Added – Prime factory GLA: 4,312 sq m Total Investment¹: €17m

Yield on Cost²: ≥7%

MADRID

MADRID – City Center





Prime Factory Projects in a market with strong growth

- South of Madrid's CBD -

Colonial

Market with high growth potential in the South of Madrid's CBD

- > Méndez Álvaro: high growth market in the South of Madrid's CBD
- > Only sizeable land plot inside M-30
- > Strong bet on the South of Madrid's CBD (Méndez Álvaro) with excellent private and public transport infrastructure;
 - Walking distance from Atocha station (high speed train, bus station, subway)
 - Close to Retiro Park and 15 minutes drive to plaza Colón (Prime CBD)
 - Emerging market segment for international technology companies and flexible office space initiatives
 - 4. Strong presence of blue chip Headquarters:









- 5. Area with sought after services and amenities (shopping centers, movie theaters, museums, \ldots)
- 6. Emerging residential market, highly sought after in Madrid



02 Acquired Assets Méndez Álvaro Office Market



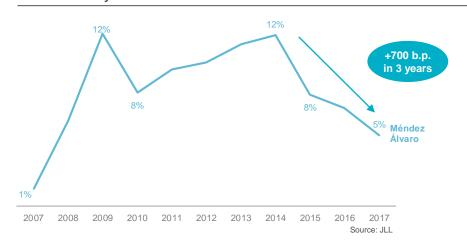
Office market with strong fundamentals

- 1. No availability of high quality technical buildings in the area
- 2. Vacancy rate below Madrid's CBD around 5%
- Limited future supply, Colonial's projects accelerate the consolidation of the office and residential market
- 4. Office market with strong growth potential:
 - > Market with strongest ERV growth in the last 18 months in Madrid
 - > Expected rental growth of +23% in the next 2-3 years
 - > 2021 expected ERV still 13% below last peak
- 5. Market with competitive current prices versus prices in North of Madrid

| Office Main KPIs | |
|-----------------------------|---------|
| Stock (sq m) | 259.612 |
| Take-up (sq m) | 26.635 |
| Vacancy Rate (%) | 5% |
| Maximum Rent (€/sq m/month) | 17,0 |

KPIs – Méndez Álvaro

Office Vacancy - %



Office Prime ERV - €/sq m/month



2007 2008 2009 2010 2011 2012 2013 2014 2015 2016 2017 2018 2019 2020 2021

Source: JLL

Méndez Álvaro Residential Market

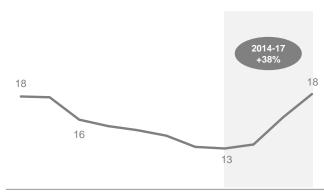


Residential Market with accelerating growth

- > Highly dynamic residential market:
 - 1. Residential transactions exceeded 1,000 units in 2016
 - 2. +35% in transactions since 2014
 - 3. Solid increase of residential rents, +38% since 2014
 - Renowned Spanish housing developers such as Via Celere, Acciona and Pryconsa are building new supply next to the land plot
- > Lack of new residential developments (only 18% of total transactions)
- > Market with solid fundamentals:
 - Outstanding public transport connection, retail areas in the nearby, and schools in the vicinity are the key drivers for families deciding where to live
 - 2. Solid residential demand profile: families that already live in the area, and new demand looking for outstanding location
- > Solid recent growth in residential rents +38% since 2017. Further growth potential expected

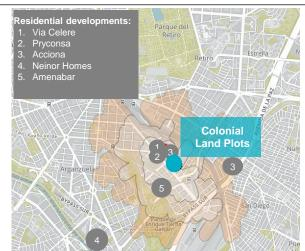
KPIs – Méndez Álvaro

Residential Prime ERV - €/sq m/month



2007 2008 2009 2010 2011 2012 2013 2014 2015 2016 2017 Source: JLL

Residential developments in the nearby



Development of a unique campus in the South of Madrid's CBD

Real Estate transformation through two developments projects in the south of Madrid's CBD

- Méndez Álvaro Campus 90,000 sq m
- II. Méndez Álvaro office scheme 20,000 sq m



I. MÉNDEZ ÁLVARO CAMPUS – Madrid City Center

PRIME FACTORY PROJECT

- Creation of a prime landmark campus of 90,000 sq m and c. 900 parking units
- > Largest office project inside the city center of Madrid
- > Land plot with all permits & licenses in place that allows for high optionality:
 - A. Mixed-Use Campus Combination of office with high-end residential
 - B. Creation of one of the largest office complexes in Madrid

II. MÉNDEZ ÁLVARO OFFICE SCHEME – Madrid City Center

PRIME FACTORY PROJECT

- > Development of an office building with 20,275 sq m and 270 parking spaces
- > Iconic 16 storey office building
- > To be delivered in the second half of 2020, (a year before Méndez Álvaro Campus)

MAIN REAL ESTATE CHARACTERISTICS OF BOTH DEVELOPMENTS

- > Wide floor plants with high luminosity and efficient functionality
- > Opportunity for large flexible office space schemes
- > Maximum efficiency certificates envisaged
- > Project designed with big green common areas and retail services for tenants
- > Configuration may allow outstanding free heights
- > Critical mass of the complex allows exceptional modularity for the asset

Real Estate transformation through two developments projects in the south of Madrid's CBD

- Méndez Álvaro Campus 90,000 sq m
- Méndez Álvaro office scheme 20,000 sq m



- 1 Acquisition price excluding transfer cost 2 Potential running yields on cost for the next years
- 2 Ungeared 10 year IRR

MÉNDEZ ÁLVARO PROJECTS - Sources of Value Creation

- Attractive entry price through off-market transaction using Colonial's tax credit i in structuring
- Prime factory developments creating unique products
- > Madrid's market segment with strong rental growth
- > Final product cost below 3,500 sq m
- Significant value creation leveraging on large size products
- > High ungeared IRRs and Yields on Cost

| The Transaction | |
|--------------------|----------------------|
| Price ¹ | €150m |
| Capex | €123m - €137m |
| Total Investment | €272m - €287m |
| GLA ³ | 89,871 sq m |
| Parking | 899 units |
| Capital value | €3,026 - €3,193/sq m |

| The Opportunity | |
|----------------------------|--------|
| Ungeared IRR ² | 8%- 9% |
| Yield on Cost ³ | 7%-8% |

| The Transaction | |
|--------------------|-------------|
| Price ¹ | €36m |
| Capex | <u>€32m</u> |
| Total Investment | €68m |
| GLA ³ | 20,275 sq m |
| Parking | 270 units |
| Canital value | €3 375/sa m |

| The Opportunity | |
|----------------------------|--------|
| Ungeared IRR ² | 8%- 9% |
| Yield on Cost ³ | 7%-8% |



Mendez Álvaro Campus – Initial Project draft under analysis



Mendez Álvaro Campus – Initial Project draft under analysis



Grade A assets with solid cash flow in good micro-locations

Campo de las Naciones market



Strong footprint in the golden triangle of Campo de las Naciones

- > Madrid market segment with solid fundamentals
- > Solid grade A product with strong cash flow

Highlights of Campo de las Naciones Area

- 1. Campo de las Naciones has 3 submarket segments which have been developed successively (Phase 1, Phase 2, Phase 3)
- Phase 1 is the most consolidated market segment and has an excellent public transport connection, in particular, the micro-location of EGEO is unique
- 3. Headquarters of multinationals are located in the area such as:



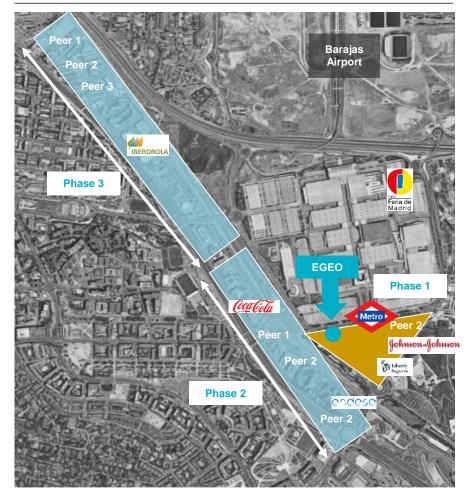






- Campo de las Naciones Area is a business area with an office stock of c. 600,000 sq m
- Solid vacancy profile, around 5%, significantly below Madrid market average
- Current ERV's for prime buildings in the best locations around €18/sq m/month, 33% below last peak (€24/sq m/month)

Campo de las Naciones Area



02 Acquired Assets - EGEO



Consolidated office building in excellent micro-location

Strong footprint in the golden triangle of Campo de las Naciones

- > Strong real estate fundamentals attracting top tenants
- > Solid grade A product with strong cash flow



EGEO - Campo de las Naciones

CORE WITH VALUE ADDED POTENTIAL

One of the best products in the Area

- > Egeo is located in the best area within the Campo de las Naciones (Phase 1) with excellent public transport connections
- > Unbeatable access to metro station (1 block away) being a barrier to entry for other assets in this market
- > Prime positioning in a micro-location with solid market fundamentals
- > Large office building with more than 18,000 sq m of GLA, distributed in six stories, and 350 parking spaces.
- > High quality building, with large and efficient floor plates of c. 3,000 sq m divisible up to eight modules, allow the possibility to accommodate multiple tenants.
- > Two independent distribution wings and an attractive central lobby topped by a skylight, which provides good light to the interior areas.



Strong value creation potential through asset management

Strong footprint in the golden triangle of Campo de las Naciones

- > Strong real estate fundamentals attracting top tenants
- > Solid grade A product with strong cash flow



EGEO - Campo de las Naciones

CORE WITH VALUE ADDED POTENTIAL

Sources of Value Creation

- > Stable cash flows generating more than €3.3m of Gross Rental Income
- > Potential yield on cost up to 5-6% in coming years underpinned by solid growth profile of market segment
- > Current ERVs significantly below potential rents: €17/sq m/month current rent vs €24/sq m/month last peak
- > Ungeared 10 year IRR above 6%

EGEO - Main KPIs

| The Transaction | |
|--------------------|-------------|
| Price ¹ | €79m |
| GLA | 18,254 sq m |
| Parking | 350 units |
| Capital value | €4,334/sq m |

| The | Opporti | unity |
|-----|---------|-------|
|-----|---------|-------|

| Ungeared IRR | >6% |
|----------------------------|-----|
| Yield on Cost ² | 5% |

¹ Acquisition price excluding transfer cost

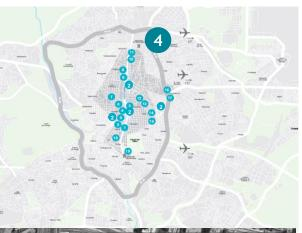
² Ungeared 10 year IRR

³ Potential running yields on cost for the next years

Strong micro-location in the north of Madrid

Strong micro-location in the north of Madrid

- > Interesting granular market segment close to M-30 in the north of Madrid
- > Value creation potential through implementation of Colonial's Product Strategy





ARTURO SORIA - Madrid City Center

CORE WITH VALUE ADDED POTENTIAL

Good micro-location in the North of Madrid

- 1. Micro location sought after by multinationals and service companies
- 2. Excellent connections by public and private transport
- 3. Scarce office supply surrounded by consolidated residential
- 4. Close to M-30 with more competitive rental levels than Las Tablas

Good asset with solid performance

- > Four glass façade building with more than 8,600 sq m of GLA and 191 parking spaces
- > Efficient floor plate with size of more than >1,000 sq m
- > Asset with high occupancy levels through the cycles
- > Potential to enhance the value of the property by value-add initiatives
 - > Creation of new amenities and green areas
 - > Obtaining LEED/BREEAM energy certificates



Strong micro-location in the north of Madrid

- > Interesting granular market segment close to M-30 in the north of Madrid
- > Value creation potential through implementation of Colonial's Product Strategy



ARTURO SORIA - Madrid City Center

CORE WITH VALUE ADDED POTENTIAL

Sources of value creation

- > Near full occupancy multitenant building, occupied by AAA leading companies
- > Short term WALT (below 2 years) with positive reversion
- > Additional value creation through repositioning initiatives
 - > Energy certificates envisaged
 - > Attractive rent roll to capture rental and value uplifts
- Attractive entry price of €3,311/sq m² for an office building in Madrid M30
- > Ungeared IRR in excess of 7% for a core asset with strong cash flow

ARTURO SORIA - Main KPIs

| The Transaction | |
|--------------------|-------------|
| Price ¹ | €32.5m |
| GLA | 8,663 sq m |
| Parking | 191 units |
| Capital value | €3,311/sq m |
| | |

The Opportunity

| Ungeared IRR ² | >7% |
|----------------------------|-----|
| Yield on Cost ³ | 6% |

¹ Acquisition price excluding transfer cost

² Ungeared 10 year IRR

³ Potential running yields on cost for the next years

Opportunistic CBD acquisition with flexible office space potential



Opportunistic CBD acquisition ideal for flexible office space in the heart of Barcelona

- > Unique location in the heart of Barcelona
- > Enhanced return through proptech strategies

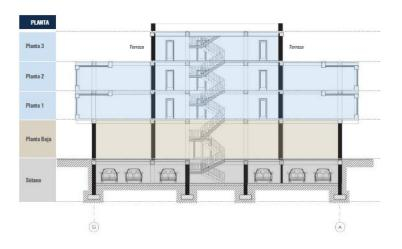


GALA PLACIDIA - Barcelona CBD

VALUE ADD PROJECT

Main asset characteristics

- > Opportunity to acquire an asset with 4,312 sq m Barcelona CBD
- > Large floors, with more than 1,600 sq m almost inexistent in the city entre
- > Floor size, terraces and retail spaces in ground floor offering multiple options for different layouts
- > Location with high concentration of co-working activities
- > Ideal asset to develop Colonial's co-working flagship store



02 Acquired Assets - Gala Placidia GALA PLACIDIA



Opportunistic CBD acquisition ideal for flexible office space in the heart of Barcelona

- > Unique location in the heart of Barcelona
- > Enhanced return through proptech strategies



GALA PLACIDIA - Barcelona CBD

VALUE ADD PROJECT

Sources of Value Creation

- > Acquisition in Barcelona CBD at an entry price below €4,000 /sq m
- > Capture value creation with prime Factory Project
- > Strong initial Yield on Cost based on a 100% pre-let to Utopic-Us at market rents
- > Additional return potential through co-working initiatives
- > Attractive ungeared IRR above 8%

GALA PLACIDIA - Main KPIs

The Transaction

| The Transaction | |
|--------------------|-------------|
| Price ¹ | €13m |
| Capex | <u>€4m</u> |
| Total Investment | €17m |
| GLA | 4,312 sq m |
| Parking | 14 units |
| Capital value | €3,922/sq m |
| | |


The Opportunity

| Ungeared IRR ² | ≥8% | |
|----------------------------|-----|--|
| Yield on Cost ³ | ≥7% | |

¹ Acquisition price excluding transfer cost

² Ungeared 10 year IRR

³ Potential running yields on cost for the next years



03 Transaction Summary



Solid delivery on organic investments through off-market transactions

Proven delivery of value add acquisition through off-market deals

- > Assets with significant real estate value creation potential
- > Prime sites with unique market positioning
- > Strong commitment to investment discipline

SOURCING OF UNIQUE PRODUCTS LEVERAGING ON COLONIAL'S TRACK RECORD

- Méndez Álvaro Campus
- > Prime Factory opportunity sourced through an off market deal
- > Highly complex transaction, signing with more than 10 different owners
- > Optimization of pricing, leveraging on tax credit and SPV acquisition structure

Méndez Álvaro 2

- > Prime Factory opportunity sourced through an off market deal
- > Identification of the opportunity 2 years ago
- > Colonial's reputation and track-record key for transaction closing

3 Arturo Soria

- > High quality building sourced through an off market deal with LAR Socimi
- > Colonial's reputation and track-record key for transaction closing

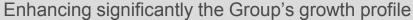
4 Egeo

- > High quality building sourced through an off market deal with LAR Socimi
- > Colonial's reputation and track-record key for transaction closing

5 Gala Placidia

- > Prime Factory opportunity sourced through an off market deal
- > Accelerated execution thanks to Colonial's strong credit profile

03 Transaction Summary

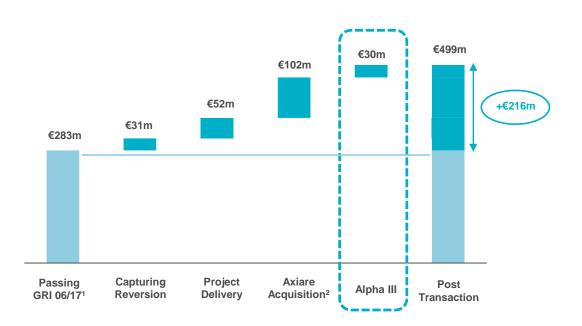


Colonial

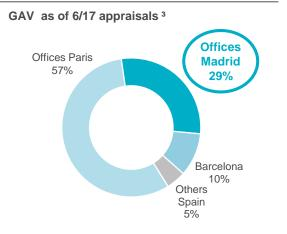
Attractive growth profile with high reversionary potential at optimal market timing

- > Reversion potential of Colonial increases up to €216m
- > Additional value-add exposure when rental growth is accelerating
- > Exposure to Madrid offices increases up to 30%

TOPPED-UP GRI as of 06/2017

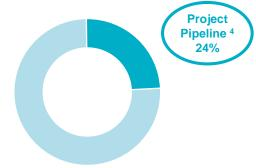


GAV PRO-FORMA



ATTRACTIVE VALUE ADD EXPOSURE

GLA Offices (sq m)



¹ Topped-Up passing GRI as of 6/2017 adjusted by IN/OUT

² According to Axiare public information June 2017, based on full acquisition

³ Adjusted by IN/OUT disposal

⁴ Without including Axiare's logistics & others portfolio

03 Transaction Summary



Colonial

Fully financed transaction maintaining financial discipline

- > Financing secured through current credit lines and cash
- > No relevant impact on LTV
- > Credit profile remains strong

FUNDING DETAILS

| Amounts in €m | Cash Upfront | Future Cash-Outs | Total Investment |
|-----------------------------|------------------------|------------------------|------------------|
| Mendez Alvaro Campus | 112 | 160 - 174 ¹ | 272 - 287 |
| Mendez Alvaro Office Scheme | 33 | 35 ¹ | 68 |
| Egeo | 77 | 2 | 79 |
| Arturo Soria ² | 33 ² | - | 33 |
| Gala Placidia | 13 | 4 | 17 |
| Total Investment | 269 | 201-215 | 469-484 |

€269m Cash Upfront

€469m-€484m Total Investment Volume

Rating Standard & Poor's BBB

MOODYS Rating Moody's Baa2

Credit Profile remains strong

¹ Includes deferred payment of land acquisition and future capex subject to final project study

² Already paid in Q3 2017



Full delivery on disclosed acquisition targets

Close to €2.0bn of organic acquisitions in 4 years maintaining investment discipline

- > Mainly off market transactions
- > High value added components
- > City center locations with strong fundamentals

INVESTMENTS SINCE 2015 - €m





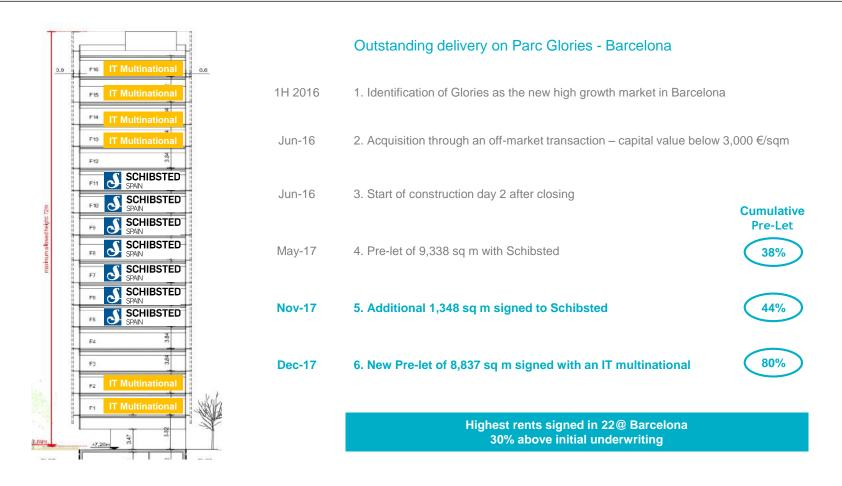
04 Update Parc Glories Barcelona Additional Pre-letting closed




Outstanding delivery on Parc Glories Project - Barcelona


- > More than 80% of pre-letting several months ahead completion
- > Rents signed 30% above initial underwriting
- > Largest letting transaction in Barcelona since last peak

ACQUISITIONS DETAILS









FULL DELIVERY OF 2018 ACQUISITION TARGET

- > Starting 2018 with more than €477m¹ in acquisitions in Spain
- > All 5 investments acquired through off-market transactions enabling competitive entry prices with strong yields on cost
- > Alpha III highlights:
 - €348m investment¹ in a growth market in the South of Madrid's CBD with two unique Prime Factory projects
 - Acquisition of two grade-A buildings with strong cash flow and good excellent micro-locations in Madrid
 - 3. Opportunistic CBD acquisition ideal for flexible office space in the heart of Barcelona
- > Fully financed transactions with high reversion at optimal market timing
- > Colonial continues with its excellent delivery in Parc Glories Barcelona



Alpha III enhances significantly Colonial's growth profile maintaining investment discipline

Colonial





www.inmocolonial.com

© 2016 Colonial