



## **Legal Notice**

This presentation is the exclusive property of INMOBILIARIA DEL SUR. S.A. (INSUR). Its total or partial reproduction is strictly prohibited and it is covered by current law. Offenders will legally prosecuted both in Spain and abroad. The use. copy. reproduction or sale of this publication may only be undertaken with the explicit authorization in writing by INSUR. This document has been drawn-up by INSUR. exclusively for use in the presentation of results of the Grupo Consolidado Inmobiliaria del Sur S.A. corresponding to the 1Q 2019 Results.

This document is purely informative and does not constitute an acquisition. exchange or sales offer. nor an invitation to form a purchase offer on securities issued by the Company. Except for financial information included in this document (which has been taken from the 1Q 2019 Consolidated Accounts of Inmobiliaria del Sur S.A. the document contains statements on intentions. expectations and future prospects. All declarations. except those based on past data, are future declarations. including those regarding our financial position. business strategy, management plans and objectives for future operations. These intentions, prospects or forecasts are subject, as such, to risks and uncertainties, which may determine that what actually occurs does not correspond to them. These risks include the evolution and competition of the real estate sector, preferences and expenditure and investment trends of consumers and their access to credit, economic, financing and legal conditions, plus others. The risks and uncertainties that could possibly affect information provided, are difficult to predict. The information included in this document has not been checked or revised by INSUR auditors. The Company assumes no obligation to revise or publicly update these declarations, in the event of changes or unforeseen events, that may affect them. The Company provides information on them and other factors that may affect future declarations, the business and financial results of INSUR Group, in the documents presented before the Spanish National Stock Exchange Commission. Anyone interested is invited to consult these documents.

INSUR. its subsidiaries or other companies of the group or companies in which INSUR has an interest. will not be held responsible. regardless of whether negligence of any other circumstance is involved. for damage or loss that may arise from the improper use of this document or its contents.



# **Executive Summary. 1Q 2019 Highlights**



M€ = Million €

**REVENUES OPERATING PROFIT**24.0 M€ +52.1%

2.6 M€ +37.4%

**EBITDA**NET PROFIT
3.2 M€ +25.8%

1.1 M€ +441.5%

REAL ESTATE
DEVELOPMENT

3,3 M€ -30.1%

RENTAL 3.4M€ +13.9%

CONSTRUCTION 15.8M€ +127.4%

PROJECT
MANAGEMENT

1.5M€ +28.4%

NET FINANCIAL DEBT 169.7M€ +4.1%

Total Revenues increase by 52.1%

Total deliveries volume grows by 192.5% to 15.5 M€ in the 1Q 19 (including JVs deliveries)

Deliveries to be concentrated in the second half of the year

Occupancy rate keeps increasing, reaching 83.2%

Construction and Project Management show excellent results

Geographical diversification keeps improving: new JV set up (IDS)

Montevilla Residencial) to develop 66 houses in Villaviciosa de Odón

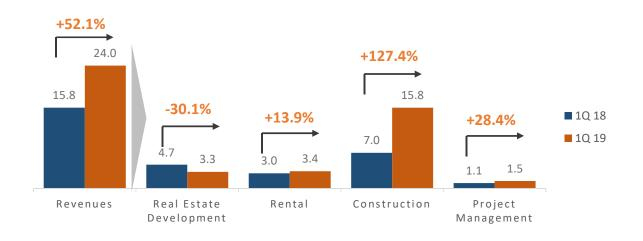
 $\hbox{IDS Madrid Manzanares, S.L., has entered into $\bf a$\ {\bf lease}\ {\bf agreement}\\$ 

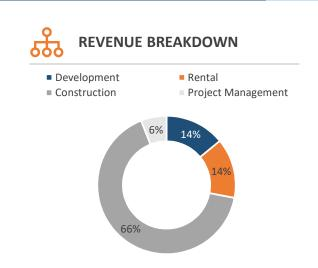
of the North Building at Río 55 with BNP Paribas. Moreover,
Grupo Insur has signed a contract to acquire an additional 40% of
the shares of this company, reaching a 90% ownership. The
Group intends to employ this building for rental purposes

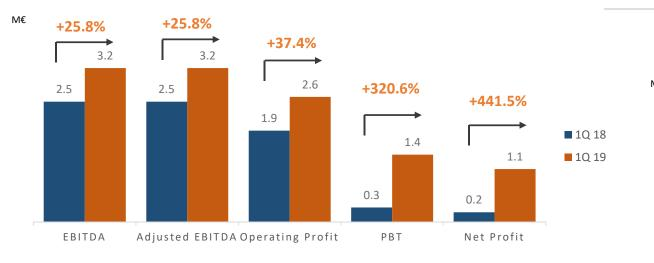


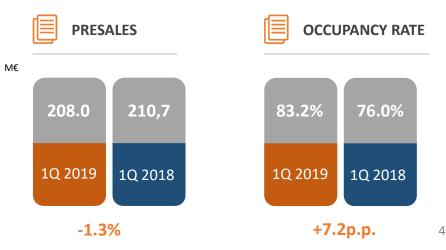
M€

# **Executive Summary. 1Q 2019 Results**









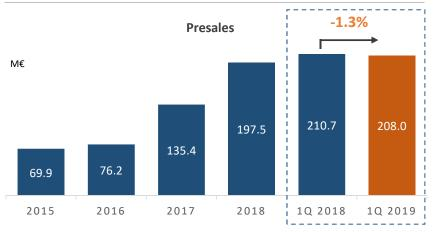


## **Real Estate Development**

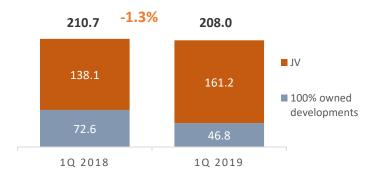
#### **Revenues**



- The Group currently has 1,991 houses under development of which 798 are under construction and
   455 are already sold
- 15.5 M€ both from 100% owned developments and JVs have been delivered in the 1Q 2019 , vs 5.3 M€ delivered in the 1Q 2018.
- From the **total presales volume figure of 208.0 M**€, those corresponding to developments to be delivered before the closing of 2019, amount to 70 M€



### Presales breakdown\*



<sup>\*</sup> It includes JVs development pre-sales as they are managed by Grupo Insur



# **Ongoing Developments**

## 1,991 ongoing units

- 93 housing units completed of which 56 are pending to be delivered and **37** pending to be sold.
- 28 ongoing developments (13 in West Andalucía, 8 in Málaga and Costa del Sol, 5 in Madrid, 1 in Cáceres and 1 in Granada) totaling **1,898** units:
- 274 housing units underway directly by Insur with a development potential of 36,511 sqm.
- 1,624 housing units underway through JVs (with Insur holding a 50% share), with a development potential of 231,124 sqm.
- Development of Río 55 Business Park in Madrid covering 28,000 sqm above ground level (2 office buildings each covering approximately 14,000 sqm).

## **Land Portfolio**

## 2,652 units

- 95,000 sgm of buildable plots for residential use, 880 units
- 30,000 sqm of buildable plots for hotel use.
- 8,238 sqm of buildable plots for tertiary use.
- Long-term purchase options on 12 plots with a building potential of 208,148 sqm (1,772 housing units).

**Ongoing** developments



Land portfolio

**TOTAL OF 4.643 UNITS** 



# 100% owned developments



### PROJECTS UNDER CONSTRUCTION

Figures as of March 2019
\* On marketing stage

Development	Location	Building potential	Nº of units	Sales volumen (M€)	Planned delivery	Units sold
Plaza del Teatro*	Málaga	7.032	57	28,6	2019	45
Conde de Zamora*	Córdoba	10.296	81	20,6	2019	41
Altos del Retiro 2ª Fase*	Málaga	4.391	35	7	2020	5
Edificio Ramón Carande*	Sevilla	7.352	48	27,2	2020	11
		29.071	221	83,4		102 (46.2%)

### **PROJECTA STARTING CONSTRUCTION IN 2019**

Development	Location	Building potential	Nº of units	Sales volumen (M€)	Previsión de entrega
Mirador del Olivar	Valdemoro (Madrid)	7.440	53	12,3	2021
		7.440	53	12.3	

TOTAL 36.511 274 95,7 102 (46,2%)



# **JV Developments**

PROJECTS UNDER CONST	RUCTION			Figures a	s of March 2019 * 0	On marketing stage
Development	Location	<b>Building Potential</b>	Nº of units	Sales volume (M€)	Planned delivery	Units sold
Pineda Parque 1ª fase*	Sevilla	17.767	102	36,3	2019/2020	69
Boadilla Garden*	Boadilla del Monte (Madrid)	13.868	74	36,1	2019/20	66
Selecta Atenas*	Dos Hermanas (Sevilla)	8.560	61	14,8	2019/2020	39
Boadilla Essences I*	Boadilla del Monte (Madrid)	6.480	32	17,6	2020	15
Elements Fase I*	Marbella (Málaga)	6.656	53	18	2020	22
Selecta Conil*	Conil de la Frontera (Cádiz)	8.131	73	17	2020	49
Selecta Olimpia*	Dos Hermanas (Sevilla)	3.934	20	6,1	2019/2020	7
Selecta Hermes*	Dos Hermanas (Sevilla)	13.761	116	21,4	2020/2021	27
QuintEssence I	Marbella (Málaga)	10.282	46	13,6	2021	3
	·	89,439	577	180,9		297 (51.5%)

#### JV PROJECTS STARTING CONSTRUCTION IN 2019

Development	Location	Building Potential	Nº of units	Sales volume (M€)	Planned delivery
Pineda Parque 2ª fase	Sevilla	8.249	80	24,7	2021/2022
Elements Fase II	Marbella (Málaga)	8.118	66	21,1	2021
Selecta Ares	Dos Hermanas (Sevilla)	10.102	76	n.d.	2021
Selecta Cáceres	Cáceres	9.489	82	16,6	2021/2022
Selecta Salobreña	Granada	15.831	107	20,0	2021
	·	51,789	411	82,4	·

¥ Additionally there are 26 houses sold which correspond to developments already finished, so the total amount of houses sold is 323

#### JV PROJECTS UNDER DEVELOPMENT

Development	Location	<b>Building Potential</b>	Nº of units	Sales volumen (M€)	Planned delivery
Boadilla Essences II	Boadilla del Monte (Madrid)	3.240	16	8,9	2021
BA-3	Dos Hermanas (Sevilla)	10.499	93	16,5	2022/23
BA-2	Dos Hermanas (Sevilla)	12.032	108	19,7	-
Elements Fase III	Marbella (Málaga)	4.324	34	9,4	2022
QuintEssence II	Marbella (Málaga)	6.460	39	15,1	2022
QuintEssence III	Marbella (Málaga)	7.414	47	15,5	2023
Selecta Avda. Jerez	Sevilla	5.508	44	n.d.	n.d.
Monte de la Villa	Villaviciosa de Odón (Madrid)	18.649	68	34,4	2021/2022
Santa Rosa	Córdoba	21.770	187	40,6	2022/2023
		89,896	636	160,1	

TOTAL JV PROJECTS 231,124 1.624 423,4 297 (51.5%)



# Projects to be delivered in 2019



The last the	- 12 日本   12
Development	Plaza del Teatro
Location	Málaga
Sales volume	28,6M€
Units sold	43/57
Units delivered	2H 2019



Development	Jardines Santa Ana III		
Location	Dos Hermanas		
Sales volume	8,2M€		
Units sold	32/35		
Units delivered	5/35		



Development	Conde de Zamora
Location	Córdoba
Sales volume	20,6M€
Units sold	41/81
Units delivered	2H 2019



Development	Pineda Parque I
Location	Sevilla
Sales volume	36,3M€
Units sold	69/102
Units delivered	2H 2019



Development	Selecta Atenas
Location	Dos Hermanas
Sales volume	14,8M€
Units sold	39/61
Units delivered	2H 2019



Development	Selecta Olimpia
Location	Dos Hermanas
Sales volume	6,1M€
Units sold	7/20
Units delivered	2H 2019



Development	Boadilla Garden
Location	Dos Hermanas
Sales volume	36,1M€
Units sold	66/74
Units delivered	2H 2019

Figures19



## Río 55 Madrid Business Park



2 buildings. 28,000 sqm offices

400 parking spaces, of which 40 have recharge points installed and 80, preinstalled

1,900 sqm floors which allow great versatility

Excellent location, within M 30, and surrounded by services and good connections

More tan 8,600 sqm of Green areas, of which 5,000 are privative

Breeam provisional certificate regarding the design of the project already awarded

In the process of obtaining the final **Breeam Very Good certificate** 

Estimated completion date 4Q 2019. Structure already finished. Works progress according to planning and budget

**Funding** of the Project signed in June 2018 of more tan 45 Million € with Unicaja and Banco Sabadell

The South Building was turn-key sold in March 2018 to a fund managed by AEW

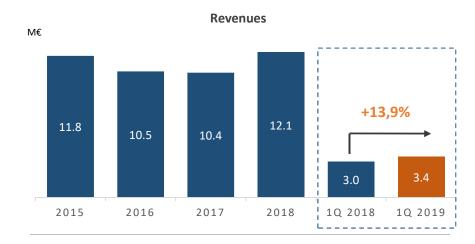
IDS Madrid Manzanares, S.L., has entered into a lease agreement of the North Building at Río 55 with BNP Paribas. Moreover, Grupo Insur has signed a contract to acquire an additional 40% of the shares of this company, reaching a 90% ownership



- As of the first nine months of the year the surface sold amounts to 1,557 sqm
- Occupancy rate rises to 83.2% in line with the strategic plan which foresees a 90% occupancy rate at the end of 2020
- The annualized rental income of the contracts in force at 31st March 2019 (including incomes derived from the parking activity and the 90% of the rental of the North Building at Rio 55) amounts to 17 M€

GAV of the assets aimed both at rental and own use amounts to 291,4 M€ (valuation at 31/03/19 estimated from CBRE valuation at 31/12/18 and revised with additions at cost value)

115,868 sqm office and commercial premises portfolio and more than 2,500 parking spots



## Square meters sold





# **Construction and Project Management**

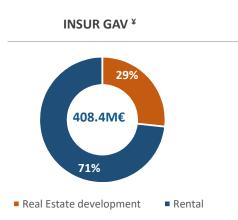
15.8 M€ CONSTRUCTION REVENUES 127.4% INCREASE 1.5 M€ MANAGEMENT REVENUES 28.4% INCREASE

Main projects currently managed:		
IDS MADRID MANZANARES, S.A.	<ul> <li>Río 55 Madrid Business Park 28,000 sqm divided between 2 buildings)</li> </ul>	UNDER CONSTRUCTION. SOUTH BUILDING SOLD. NORTH BUILDING LEASED
DESARROLLOS METROPOLITANOS DEL SUR, S.L.	<ul> <li>Selecta Entrenúcleos (Sevilla), 2.337 units</li> <li>Alminar II (Marbella), 44 units</li> <li>Selecta Conil (Conil de la Frontera), 73 units</li> <li>Selecta Salobreña (Granada), 107 units</li> <li>11 Selecta Cáceres (Cáceres), 82 units</li> </ul>	CCC (214 units):  Alminar II: 44 units  Selecta Rodas: 54 units  Selecta Arquímedes: 116 units  UNDER CONSTRUCTION (270 units):  Selecta Atenas: 61 units  Selecta Conil: 73 units  Selecta Olimpia: 20 units  Selecta Hermes: 116 units
IDS RESIDENCIAL LOS MONTEROS, S.A.	<ul><li>Los Monteros (Marbella)</li><li>285 units</li></ul>	UNDER CONSTRUCTION:  Elements I: 53 units  Quintessence I: 46 units
IDS PALMERA RESIDENCIAL, S.A.	<ul><li>Pineda Parque (Sevilla)</li><li>182 units</li></ul>	UNDER CONSTRUCTION:  1º FASE: 102 units
IDS BOADILLA GARDEN RESIDENCIAL, S.A.	<ul> <li>Boadilla Garden (Boadilla del Monte, Madrid), 74 units</li> <li>Boadilla Essences (Boadilla del Monte, Madrid), 48 units</li> </ul>	UNDER CONSTRUCTION (106 units):  Boadilla Garden: 74 units  Boadilla Essences I: 32 units
IDS MEDINA AZAHARA RESIDENCIAL, S.A.	■ Terrazas de Santa Rosa (Córdoba), 187 units	UNDER DEVELOPMENT
IDS MONTEVILLA RESIDENCIAL, S.A.	<ul> <li>Monte de la Villa (Villaviciosa de Odón, Madrid), 68 units</li> </ul>	UNDER DEVELOPMENT  CCC: Construction Completion Certificate



# NAV, GAV, LTV & debt

\* valuation at 31/03/19 estimated from CBRE valuation at 31/12/18 and revised with additions at cost value and disposals due to deliveries









Total GAV JVs 227.6 M€ → correspondingly 113.8 M€ Total NFD JVs 49.9 M€ → correspondingly 25.0 M€

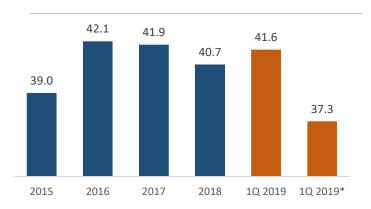
## **INSUR NAV**

(including JVs in the corresponding % of participation)

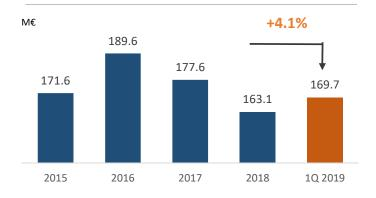




#### LTV evolution %



### Net financial debt evolution





# **Share evolution**



## Share Price 1Q 2019

In the 1Q 2019 the share Price (ISUR) grew by 10.2%, behaving better tan the Ibex Small Cap, which grew by 7.9%. The share closed at 11.35 € which implies a market cap of 192.6 M€ at the 31st of March 2019



196.2 M€

327.5M€



# Real Estate macro environment

**Shortage** of new developments

New property sales still well below second hand homes sales


Banks grant mortgages rigorously

Mortgage loan level decreasing

Effort rate to buy a house restraint

**Recovery** also in small and medium cities and second residence

**Growth concentrated** in big cities and coast. Demographical change



Sustainable growth, but with new challenges at short term

Land inflation

**Construction costs inflation** 

New competitors, industry concentrating

