

Hacienda del Rosario. Seville.

Business update – H1 2018 land acquisitions and 2018-2020 deliveries visibility

Disclaimer

This document has been prepared by Aedas Homes, S.A. (the "**Company**") and comprises slides for a presentation to the market of the investment activity and a business update of the Company and its subsidiaries (the "**Group**") during the six month-period ended on 30th of June 2018. For the purposes of this disclaimer, "**Presentation**" means this document, its contents or any part of it. This Presentation may not be copied, distributed, reproduced or passed on, directly or indirectly, in whole or in part, or disclosed by any recipient to any other person, for any purpose other than the above.

The information contained in this Presentation does not purport to be comprehensive or to include all information that may be required to fully analyze the issues referred to therein. Accordingly, no representation or warranty, express or implied, is made as to the truth, accuracy or completeness of the information in this Presentation. None of the Company, any of its subsidiaries, or any of their respective directors, officers or employees accepts any responsibility or liability whatsoever for any loss howsoever arising from any use of this Presentation or otherwise arising in connection therewith.

The information and opinions contained in this Presentation are provided as at the date of the Presentation and are subject to verification, correction, completion and change without notice. In giving this Presentation, no obligation to amend, correct or update this Presentation or to provide the recipient with access to any additional information that may arise in connection with it is undertaken.

This Presentation may include forward-looking statements relating to, among others, the Company's financial position, operating results, strategy, plans, targets or goals. Forward-looking statements are subject to risks, uncertainties and factors beyond the Company's control that may result in actual results materially differing from prospective results or the results implied in the forward-looking statements. No undue reliance should be placed in such forward-looking statements.

This Presentation does not constitute or form part of, and should not be construed as, any offer to sell or issue or invitation to purchase or subscribe for, or any solicitation of any offer to purchase or subscribe for, any securities of the Company in any jurisdiction, nor shall it or any part of it nor the fact of its distribution form the basis of, or be relied on in connection with, any contract or investment decision. Any purchase of or subscription for securities of the Company should be based solely on each investor's own analysis of all public information, the assessment of risk involved and its own determination of the suitability of any such investment. No reliance should be placed and no decision should be based on this Presentation.



Land acquisitions in H1 2018

Acquisition in H1 2018 / Total figures 182% 2018 Investment Target already overachieved Total land investment cost

100% Fully permitted land acquired in H1 2018 % Units Ready to Build Fully Permitted Land 65%

Avg. Cost per unit



Third party appraisal approach to estimate number of units may vary from company approach. Estimated number of units may vary in time due to differences between maximum land buildability and final product definition. Buildable surface remains constant

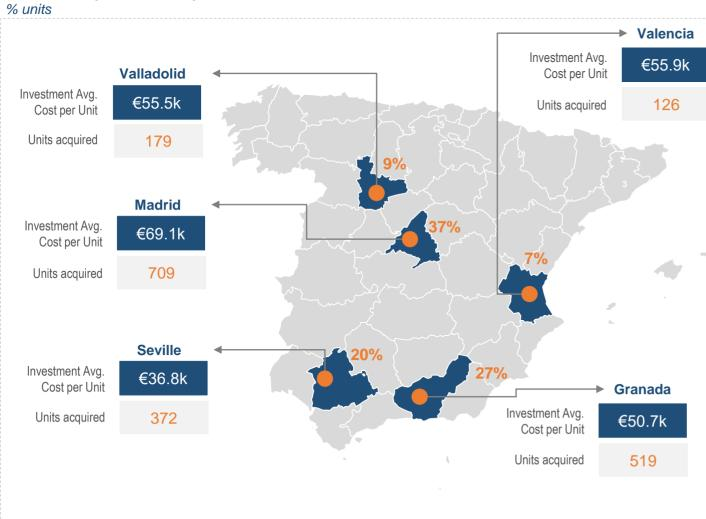


Land Acquisitions in H1 2018 - Map

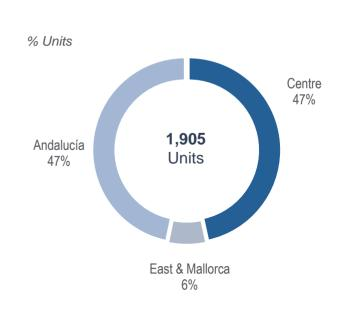
16 bilateral deals sealed up to 1,905 housing units and €96.6 Mn that met our strict investment criteria

Capacity of AEDAS's team to identify, negotiate and close off-market accretive opportunities

H1 2018 Acquisitions Map



H1 2018 Acquisitions Breakdown by Regional Offices







Deliveries visibility 2018-2020



Total housing units	222
Completed	100%
Sold ²	84%

Project ¹	Regional Office	Municipality	# Units	Construction Status	Occupational License	Sold ²	Delivered
Brisas del Arenal	East & Mallorca	Jávea	64	Completed	Granted	48	19
Galera Sun	Costa del Sol	Estepona	32 ³	Completed	Granted	20	17
Hacienda del Mar II	East & Mallorca	Alicante	126	Completed	Expected September 2018	119	0
Total			222			187	36



Galera Sun. Estepona.



Brisas del Arenal. Jávea.



Hacienda del Mar II. Alicante.

⁽¹⁾ Projects may be moved backwards or forwards in terms of expected delivery dates for scheduling purposes

⁽²⁾ Sales = Reservations + Contracts + Deliveries (as of 30.06.2018)

⁽³⁾ Total of 48 units, 16 of which were delivered in 2017

Total housing units	1,071
Under construction	100%
Sold ²	68%

Project ¹	Regional Office	Municipality	# Housing Units	Construction Progress	Sold ²	Current expected deliveries
Altos de la Reserva		Boadilla del Monte	11		7	H2
Terraza Los Fresnos		Boadilla del Monte	30		30	H1
Altos de Los Fresnos	Oraștea	Boadilla del Monte	35		21	H2
Escalonia	Centre	Las Rozas	60		58	H2
Altos del Pilar ³		Madrid	60		50	H2
Ulloa I		Alcorcón	54		51	H2
Tasman		Sant Just Desvern	30		20	H1
Dampier		Masnou	26		3	H2
Nou Eixample Mar	Cataluña	Vilanova i la Geltrú	88		87	H1
Humboldt		Vilanova i la Geltrú	93		47	H2
Estronci 99		Hospitalet de Llobregat	55		53	H2
Vanian Green Village	Conto dal Cal	Estepona	72		31	H2
Zagaleta 1	Costa del Sol	Benahavis	1		0	H1
Villas Arco Norte F1		Dos Hermanas	50		47	H1
Villas Arco Norte F2		Dos Hermanas	62		22	H2
Villas Arco Norte F3	A sadalu a fa	Dos Hermanas	27		0	H2
Ramón y Cajal	Andalucía	Sevilla	54		18	H1
lardines H. Rosario I		Sevilla	79		66	H1
ardines H. Rosario II		Sevilla	63		29	H2
New Folies	Foot 9 Mallares	Andratx	41		21	H2
Marina Real	East & Mallorca	Denia	80		71	H2
Total			1,071		732	
Varied since last disclosure			0-25%	25-50%	50-75%	75-1

⁽¹⁾ Projects may be moved backwards or forwards in terms of expected delivery dates for scheduling



⁽²⁾ Sales = Reservations + Contracts + Deliveries (as of 30.06.2018)

⁽³⁾ This Project will be delivered over the period of two years, w/ total of 100 units: 60 in 2019 and 40 in 2020

Total housing units	2,008	License granted	16%
Under construction	11%	License requested	80%
Sold ²	26%	License to be requested	4%

Project ¹	Regional Office	Municipality	# Units	Construction License	Status	Sold ²
Zagaleta 2	Costa del Sol	Benahavis	1	Granted	Construction	0
Cabot	Centre	Madrid	28	Granted	Construction	18
Carreres 10	East & Mallorca	Valencia	59	Granted	Construction	45
Doria 6	East & Mallorca	Palma de Mallorca	40	Granted	Construction	10
Altos del Pilar ³	Centre	Madrid	40	Granted	Construction	25
South Bay	Costa del Sol	Estepona	47	Granted	Construction	35
Terraza Los Fresnos II	Centre	Boadilla del Monte	98	Granted	Marketing	24
Mourelle	East & Mallorca	Calviá	20	Requested	Marketing	0
Mesas	Costa del Sol	Estepona	30	Requested	Marketing Pending	0
Bremond Son Moix	East & Mallorca	Palma de Mallorca	35	Requested	Marketing	13
Tasman II	Cataluña	Sant Just Desvern	35	Requested	Marketing	3
Orpí	Cataluña	Masnou	36	Requested	Marketing	9
Piteas	Centre	Pozuelo de Alarcón	48	Requested	Marketing	22
Forneri	Cataluña	Cambrils	48	Requested	Marketing	1
Ulloa II	Centre	Alcorcón	54	Requested	Marketing Pending	0
Fineo	Centre	San Sebastián de los Reyes	56	Requested	Marketing	29
Eliza	East & Mallorca	Alicante	56	Requested	Marketing Pending	0

Varied since last disclosure



⁽¹⁾ Projects may be moved backwards or forwards in terms of expected delivery dates for scheduling purposes

⁽²⁾ Sales = Reservations + Contracts + Deliveries (as of 30.06.2018)

⁽³⁾ This Project will be delivered over the period of two years, w/ total of 100 units: 60 in 2019 and 40 in 2020 8

Total housing units	2,008	License granted	16%
Under construction	11%	License requested	80%
Sold ²	26%	License to be requested	4%

Project ¹	Regional Office	Municipality	# Units	Construction License	Status	Sold ²
Armstrong Cisneo (F1&F2)	Andalucía	Sevilla	120	Requested	Marketing	35
Cook	Cataluña	Hospitalet de Llobregat	62	Requested	Marketing	39
Estronci 93	Cataluña	Hospitalet de Llobregat	71	Requested	Marketing	21
Hevia F1	East & Mallorca	Valencia	73	Requested	Marketing	42
Hevia F2	East & Mallorca	Valencia	73	Requested	Marketing	0
Jardines H. Rosario F3	Andalucía	Sevilla	Sevilla 79 Requested Marketing Pending		0	
Marina Real II	East & Mallorca	Denia	80	80 Requested Marketing		5
Morillas	Costa del Sol	Málaga 82 Requested Marketing Pending		Marketing Pending	0	
Middel Views	Costa del Sol	Fuengirola 84 Requested Marketing		Marketing	41	
Azara	East & Mallorca	Alicante 85 Requested Marketing Pending		0		
J.Castellarnau (F1,F2&F3)	Cataluña	Sabadell	138	Requested	Marketing	51
Lángara	Centre	Torrejón de Ardoz	100	Requested	Marketing	9
Escalonia II	Centre	Las Rozas	150	Requested	Marketing	41
Vanian 9 F1	Costa del Sol	Estepona	29	Pending request	Design	0
Bagaria	Cataluña	Cornella	51	Pending request	Design	0
Total			2,008			518

 Varied since last disclosure

⁽¹⁾ Projects may be moved backwards or forwards in terms of expected delivery dates for scheduling purposes

⁽²⁾ Sales = Reservations + Contracts + Deliveries (as of 30.06.2018)

Closing Remarks

01 Competitive advantage in land sourcing

- ✓ Proven outstanding sourcing capabilities:
 - 1. 182% of 2018 investment target overachieved
 - 2. 16 bilateral deals sealed up to 1,905 housing units in H1 2018
 - 3. C.100Mn invested since IPO (october 2017)
- ←4 years visibility in the business plan allows us to focus
 on Fully Permitted plots with an opportunistic approach
- ✓ Deep in-house local knowledge and +8 years of micromarkets monitoring allow us to repeat the first mover advantage

02 Confirmation of target deliveries

- ✓ 100% 2018/2019 deliveries already launched and under construction
- √ 76% 2020 deliveries already launched and 11% under construction



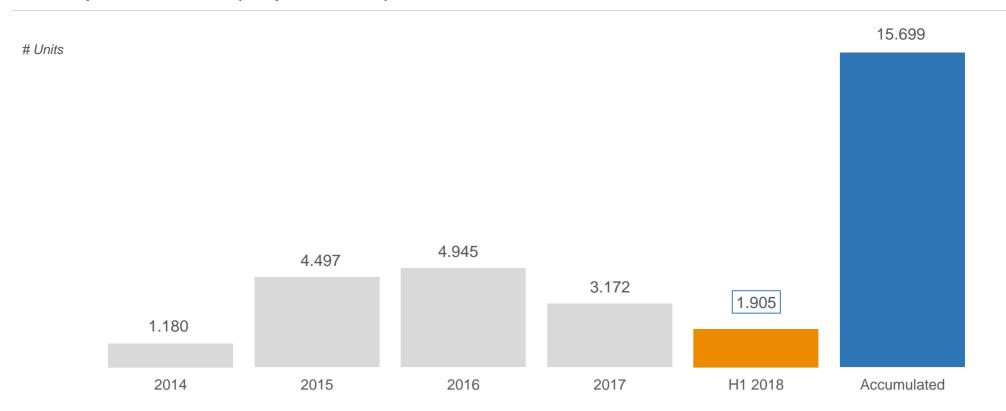
Appendix 1: H1 2018 land acquisitions



Land acquisitions track record

100% Fully Permitted Land¹// Where 90% Ready to Build²

Land Acquisitions³ Timeline (# of potential units)



- 1. Land suitable for development where, at a minimum, the most specific land use planning has already been approved
- 2. Fully permitted land with all of the utilities and services required for urban land uses and Real Estate development in place. Residential building purchases would be subjected only to obtaining the relevant construction permits
- 3. Third party appraisal approach to estimate number of units may vary from company approach. Estimated number of units may vary in time due to differences between maximum land buildability and final product definition. Buildable surface remains constant



Land acquisitions¹ breakdown in H1 2018

H1 2018 Acquisitions Detail

Regional Office	Municipality	Potential Housing Units (#)	Acquisition Cost (€Mn)	Acquisition Cost per unit (€/unit)	Expected Capex to reach Ready to Build Status (€Mn)	Total Land Investment per unit (€/unit)	Acquisition Cost per Buildable Sqm (€/sqm)	Total Land Investment per Buildable sqm (€/sqm)
Centre	Madrid	80	5.9	73,304	0	83,602	604	697
Centre	Alcorcón	382	9.0	23,542	7.9	44,241	216	406
Centre	Villanueva del Pardillo	193	10.7	55,198	1.9	65,042	512	603
Centre	Villanueva del Pardillo	54	4.0	73,781	0.5	83,602	615	697
Centre	Valladolid	179	9.9	55,480	0	55,480	448	448
Andalucía	Mairena del Aljarafe	267	9.5	35,405	0	35,405	275	275
Andalucía	Bormujos	49	1.0	20,871	0.7	35,799	150	258
Andalucía	Bormujos	32	0.9	27,329	0.5	41,618	201	307
Andalucía	Bormujos	24	0.5	20,527	0.3	34,531	153	257
Andalucía	Granada	276	11.7	42,386	2.5	51,487	320	389
Andalucía	Granada	160	7.2	45,101	0.7	49,756	412	455
Andalucía	Granada	83	3.8	46,407	0.4	50,901	440	482
East & Mallorca	Valencia	126	7.0	55,907	0	55,907	458	458
		1,905	81.1	42,561	15.5	50,694	356	424



^{1. #} of projects do not represent same # of deals due to the existence of of multiple sellers

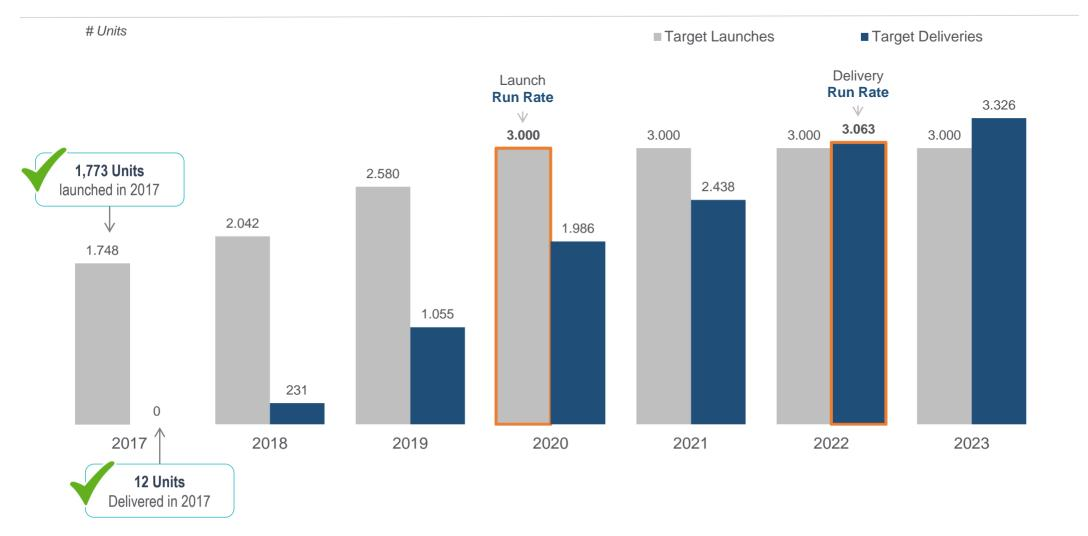


Appendix 2: Business Plan 2017-2023: Confirming Guidance



Business Plan 2017-2023: Confirming Guidance

Sustainable Housing Development Plan (IPO Business Plan)





Villas Arco Norte. Dos Hermanas.