

FOR INFORMATION PURPOSES ONLY. Spanish Version prevails.

TO THE NATIONAL SECURITIES MARKET COMMISSION (COMISIÓN NACIONAL DEL MERCADO DE VALORES)

MERLIN Properties, SOCIMI, S.A. ("MERLIN"), in compliance with the applicable legislation, hereby notifies the following

RELEVANT INFORMATION

MERLIN will hold a conference call with analysts and institutional investors, today, <u>Tuesday 31 July, 2018, at 3 p.m. Madrid/CET time</u>, which can be followed on line, through audio and video conference, with the following link and access code:

Webex Link:

https://merlinproperties.webex.com/merlinproperties/onstage/g.php?MTID=e351e6c8e5fc073892a87828a138e0a93

Event number: 3293537

Participant Dial in numbers: Spain +34 91 414 3675

France 0170700781

Germany 06922222625

UK +44 (0) 2071 928338

USA +1877 8709135

Canada +1866 9250818

Netherlands 0207956614

Italy 0236006670

Attached you will find the press release and supporting documentation for the presentation that is also available on MERLIN's corporate website (www.merlinproperties.com)

Madrid, July 31st 2018.

MERLIN Properties SOCIMI, S.A.



Good first half for MERLIN Properties, with significant rental growth in all asset categories

- Gross rents: € 243.2 million (+3.5% vs YoY)

- Net earnings: € 457.6 million (+8.6% YoY)

- Gross asset value: € 11.8 billion (+4.5% vs Dec-2017)

NAV per share: € 14.06 (+6.1% vs Dec-2017)

- Pay-out guidance for 2018 reconfirmed: € 50 cents per share

- During the first half, MERLIN has renewed or contracted ca. 473,000 sqm, with positive increases in rents in all asset classes, generating FFO per share of € 0.30
- Net asset value in accordance with EPRA recommendations ("EPRA NAV") amounts to € 14.06 per share, an 18% increase year on year (+6% since 31/12/2017)
- The Company has created value to shareholders for an amount of € 501 million, delivering an implicit total shareholders return of 8.1% year to date and 22.1% LTM

Madrid, 31 July- MERLIN Properties has released its 1H 2018 consolidated financial statements with total revenues of € 247 million, recurring EBITDA of € 195 million, recurring FFO (EBITDA less interest) of € 141 million and a consolidated net profit in accordance with IFRS of € 458 million, representing a 8.6% increase versus the first half of 2017.

The gross asset value (GAV) of the portfolio amounts to over 11.8 billion, up 4.5% versus December 2017 (+3,7% LfL). EPRA NAV amounts to € 6,604 million or € 14.06 per share, compared to € 13.25 in December (+6.1%).

The intense leasing activity during the period, with over 473,000 sqm renewed or contracted, evidences the performance and excellent positioning of MERLIN to capture the positive market environment, which translates into rental growth and increase in occupancy.

Offices

• Business performance

Good performance with a 4.7% average release spread. The release spread has been 3.8% in Madrid, 8.8% in Barcelona and 7.3% in Lisbon. The occupancy has grown to 87.9%, which represents an increase of 86 bps quarter over quarter. Relevant leases include 9,135 sqm with CCC (Facebook) and 1,141 sqm with Dynatrace, both in Torre Glòries, 12,209 sqm renewed with Tecnicas Reunidas in PE Sanchinarro and 6,176 sqm with Allfunds Bank in Avda. de Burgos 210.

Significant leases have been signed since June 30, totaling 23,422 sqm, including 3,385 sqm with Oracle in Torre Glòries and heads of terms for 6,046 sqm in Torre Chamartin and 9,586



sqm in Muntadas.

Landmark Plan I

Significant progress in the execution of works in Torre Glòries. Torre Chamartin has received occupancy license. MERLIN is also reaching completion in the phase 1 of Adequa.

Shopping Centers

• Business performance

The shopping center portfolio has seen a strong LfL rental growth (+3.2%), with a 3.4% release spread. The occupancy, which stands at 88.2%, is temporarily affected by the execution of Flagship Plan in Larios, Porto Pi and El Saler. Excluding this effect, occupancy would be 89.1%.

• Flagship Plan

Great progress on the Arturo Soria shopping center refurbishment, completed for the mall and only pending works on the parking. The new, modern lay-out, improved accesses and enhanced terraces have benefited tenant sales, up 7%. Larios is also progressing, with almost a quarter of the works executed and on track to be finished by year-end. The groundbreaking concept conceived for X-Madrid is also advancing, with completion scheduled for 2Q 2019. Cutting-edge retailers such as Ongravity, Crossfit, Brooklyn Boxing, Dock 39 and Levi's have now signed, and commercialization stands at 76%.

Logistics

• Business performance

MERLIN continues leveraging on its leadership position in this segment, benefitting from significant LfL growth of +7.8% and double digit release spread of +11.5%. Occupancy remains very high (97.4%).

Best Plan II

On track and further expanding through acquisitions in the main logistics hubs of Valencia and The Basque Country.

Value created to shareholders

The gross asset value of the portfolio now stands at 11,755 million, after the appraisals performed by CBRE and Savills. This represents a 4.5% increase in the semester, reflecting the value created in the portfolio through focused management and capex plans under execution.

In accordance with EPRA standards, net asset value amounts to \le 6,604 million, equivalent to \le 14.06 per share, representing a meaningful 6.1% increase over 2017 EPRA NAV per share (\le 13.25).

Through a combination of dividends and value growth, the Company has created value to shareholders for an aggregate amount of € 501 million, delivering an implicit total shareholders return of 8.1% year to date and 22.1% LTM

The Company has reconfirmed the pay-out guidance of € 50 cents for 2018.



About MERLIN Properties

MERLIN Properties SOCIMI, S.A. (MC:MRL) is the largest real estate company trading on the Spanish Stock Exchange, with a market capitalization of approximately 5,900 million euros, specialized in the acquisition and management of commercial property in the Iberian region. MERLIN Properties mainly invests in offices, shopping centers and logistics facilities, within the Core and Core Plus segments, forming part of the benchmark IBEX-35, Euro STOXX 600, FTSE EPRA/NAREIT Global Real Estate, GPR Global Index, GPR-250 Index, and MSCI Small Caps indices.

Please visit www.merlinproperties.com to learn more about the company.

For further information please contact:

Nuria Salas, nsalas@tinkle.es, +34 629 56 84 71 Sarah Estébanez, sestebanez@tinkle.es, +34 636 62 80 41 Iris Ancares, iancares@tinkle.es, +34 607 94 70 96



DISCLAIMER



This presentation has been prepared by MERLÍN Properties, SOCIMI, S.A. (the Company) for informational use only.

The information contained in this presentation does not purport to be comprehensive or to contain all the information that a prospective purchaser of securities of the Company may desire or require in deciding whether or not to purchase such securities, and has not been verified by the Company or any other person. The information contained in this document is subject to change without notice. Neither the Company nor any of affiliates, advisors or agents makes any representation or warranty, express or implied, as to the accuracy or completeness of any information contained or referred to in this document. Each of the Company and its employees, officers, directors, advisors, agents or affiliates expressly disclaims any and all liabilities whatsoever (in negligence or otherwise, whether direct or indirect, in contract, tort or otherwise) for any loss howsoever arising from any use of this presentation, the information contained or referred to therein, any errors therein or omissions therefrom or otherwise arising in connection with this presentation. Neither the Company, nor any of its affiliates, advisors or agents undertakes any obligation to provide the recipients with access to additional information or to update this document or to correct any inaccuracies in the information contained or referred to therein.

Certain statements in this document regarding the market and competitive position data may be based on the internal analyses of the Company, which involve certain assumptions and estimates. These internal analyses may have not been verified by any independent sources and there can be no assurance that the assumptions or estimates are accurate. Additionally, certain information in this presentation may be based on management accounts and estimates of the Company and may have not been audited or reviewed by the Company's auditors, whereas the information on Metrovacesa S.A. and on certain competitors contained herein is based on publicly available information which has not been verified by the Company. Accordingly, recipients should not place undue reliance on this information.

This information is provided to the recipients for informational purposes only and recipients must undertake their own investigation of the Company. The information providing herein is not to be relied upon in substitution for the recipient's own exercise of independent judgment with regard to the operations, financial condition and prospects of the Company.

Neither this presentation nor any copy of it shall be taken, transmitted into, disclosed, diffused, send, published or distributed in the United States, Canada, Australia or Japan. The distribution of this presentation in other jurisdictions may also be restricted by law and persons into whose possession this presentation comes should inform themselves about and observe any such restrictions. In particular, any offer that might result from the transaction herein escribed will not be made, directly or indirectly, in the United States of America, or by use of mails, or by any means or instrumentality (including, without limitation, facsimile transmission, telephone and internet) of interstate or foreign commerce of, or any facilities of any national securities exchange of, the United States, Canada, Australia or Japan. The securities of the Company have not been and, should there be an offering, will not be registered under the U.S. Securities Act of 1933, as amended (the Securities Act) and, subject to certain exceptions. may not be offered or sold in the United States. The securities of the Company have not been and, should there be an offering. will not be registered under the applicable securities laws of any state or jurisdiction of Canada or Japan and, subject to certain exceptions, may not be offered or sold within Canada or Japan or to or for the benefit of any national, resident or citizen of Canada or Japan.

THIS PRESENTATION DOES NOT CONSTITUTE OR FORM PART OF ANY OFFER FOR SALE OR SOLICITATION OF ANY OFFER TO BUY ANY SECURITIES IN THE UNITED STATES OR IN ANY OTHER JURISDICTION, NOR SHALL IT OR ANY PART OF IT FORM THE BASIS OF OR BE

RELIED ON IN CONNECTION WITH ANY CONTRACT OR COMMITMENT TO SELL OR PURCHASE SHARES. ANY DECISION TO SELL OR PURCHASE SHARES IN ANY OFFERING SHOULD BE MADE SOLELY ON THE BASIS OF PUBLICLY AVAILABLE INFORMATION.

This presentation may include forwardlooking statements. These forwardlooking statements involve known and unknown risks, uncertainties and other factors, which may cause such actual results, performance or achievements, or industry results, to be materially different from those expressed or implied by these forward-looking statements. These forward-looking statements are based on numerous assumptions regarding the present and future business strategies of the Company and the environment in which they expect to operate in the future. Forward-looking statements speak only as of the date of this presentation and the Company expressly disclaim any obligation or undertaking to release any update of, or revisions to, any forward-looking statements in this presentation, any change in their expectations or any change in events, conditions or circumstances on which these forward-looking statements are based

In reviewing this presentation, the recipient is agreeing to, and accepting, the foregoing restrictions and limitations.










MIGUEL OLLERO GM / COO



DAVID BRUSH CIO



CONTENTS

6M18 Financial results

Portfolio performance

Offices

Shopping centers

Logistics

Valuation and debt position

Value creation

Closing remarks















Financial performance

- +3.5% Rents YoY
- EPS up 8.6% YoY
- EPRA NAV per share up 18.2% YoY to € 14.06
- DPS guidance of € 0.50 per share reconfirmed
- TSR of 8.1% in the period (22.1% LTM)
- Leverage further reduced to 43.3%

Operating performance

- Strong letting activity in the period: 473,473 sqm
- Strong momentum in rental growth across all categories
- Occupancy growing:
 - Offices: +84 bps to 87.9%
 - Retail: +19 bps to 89.1% (excluding Flagship execution capex)

Value creation

- € 455m invested year to date (Almada + Zen + logistics)
- Divestment activity on track
- Good progress in Landmark I / Flagship / Best II





6M18 Financial Results



+18.2% increase in EPRA NAV per share and +8.6% in IFRS EPS YoY

(€ million)		6M18	6M17	YoY
Gross Rents		243.2	235.1	+3.5%
Net rents	·······	209.5	208.0	+0.7%
EBITDA ⁽¹⁾	Testa and Aedas service fee	···· 194.8 ······	······ 198.6	(1.9%)
FFO ⁽²⁾	·	140.9	148.6	(5.2%)
AFFO		136.1	142.6	(4.6%)
IFRS net profit		457.6	421.4	+8.6%
EPRA NAV		6,603.8	5,585.9	+18.2%

(€ per share)

FFO Recurring	0.30	0.32	(5.2%)
AFFO	On track 0.29	0.30	(4.6%)
IFRS EPS	0.97	0.90	+8.6%
EPRA NAV	14.06	11.89	+18.2%

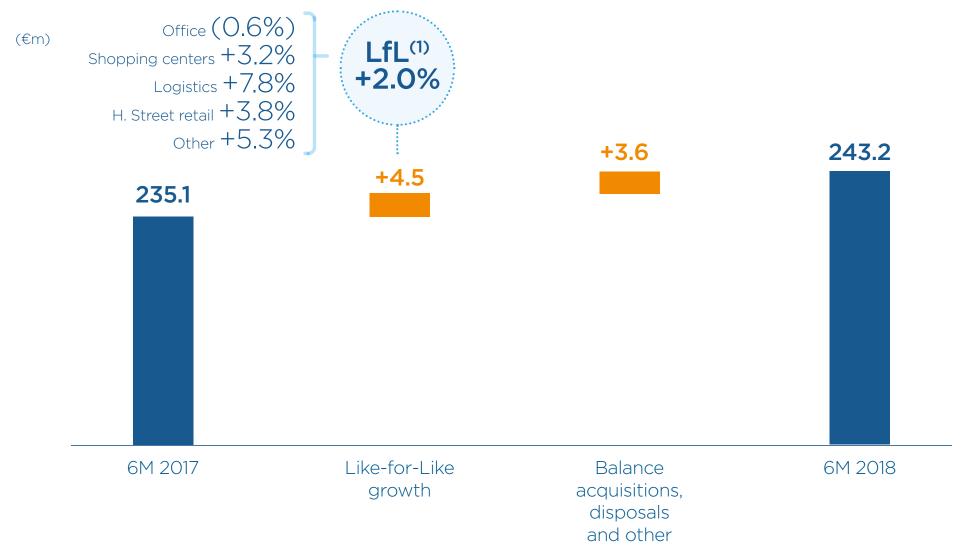
Source: Company

⁽¹⁾ Excludes non-recurring items (€ 0.8m) plus LTIP accrual (€ 21.9m)

⁽²⁾ FFO equals EBITDA less net interest payments, less minorities, less recurring income taxes plus share in earnings of equity method



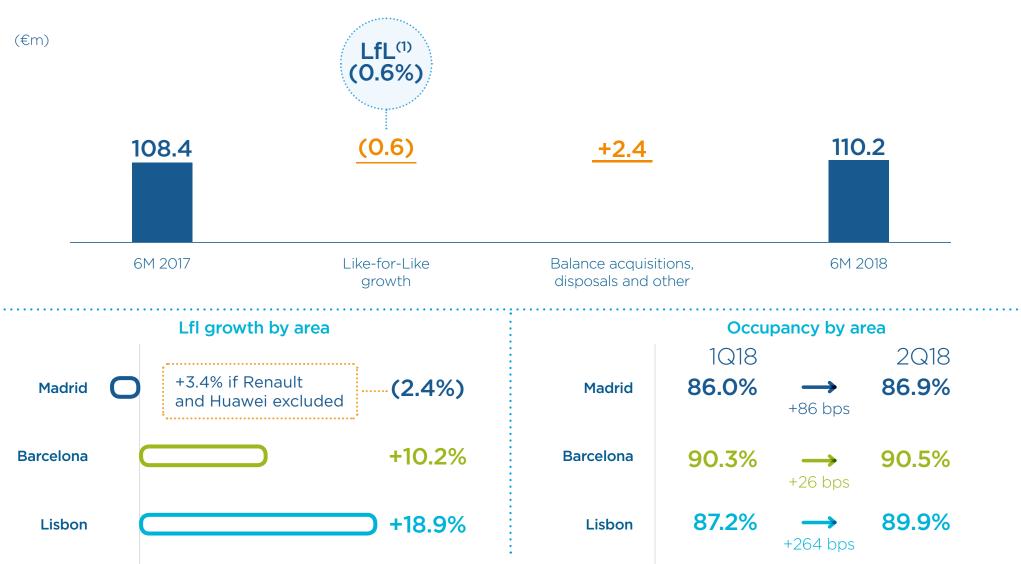
Robust LfL growth in all asset categories except offices, still penalised by the exits of Renault and Huawei. If excluded +4.4% LfL in offices and +4.3% overall





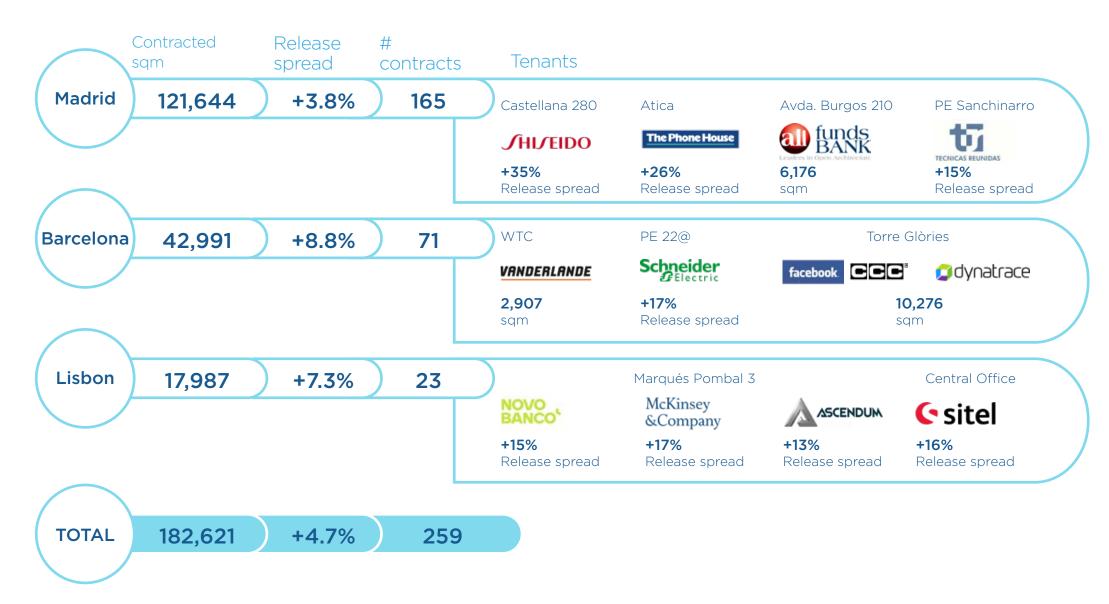


Offices LfL affected by Renault-Adequa and Huawei-Las Tablas. If excluded +4.4% LfL





Rental growth accelerating (+4.7% release spread vs +3.4% FY17)





Roll out of Loom and launch of Twisttt



- Coworking spaces fostering the most innovative ecosystem
- Mono-tenant, third party buildings

Tapices



- Unique asset enjoying 3,000 sqm of gardens in Madrid city centre
- 5 mins from Atocha station

1,100 sqm 175 desks

Huertas 11



- Excellent location in the vibrant "Barrio de las letras" of Madrid
- 5 mins from Puerta del Sol

1,300 sqm 165 desks



- Coworking spaces in MERLIN buildings to enhance our offer and serve as expansion space for existing occupiers
- Appealing to entrepreneurs and SMEs

Princesa 5



- One full floor featuring a 250 sqm spectacular terrace
- 2 mins from Gran Vía and Plaza España

1,100 sqm 146 desks

New flagship in Barrio de Salamanca (300 desks)


2 new locations before year end





Steady LfL GRI growth in the porfolio.


Footfall and sales affected by Flagship capex and Catalonia

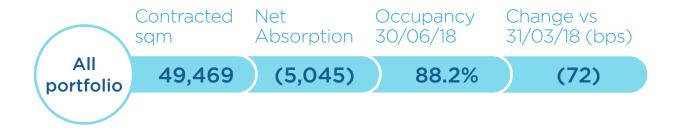


⁽¹⁾ Shopping centers portfolio in operation for the 6M17 (€ 45.2m GRI) and for the 6M18 (€ 46.7m GRI)



Upwards trend in performance with a release spread of +3.4%





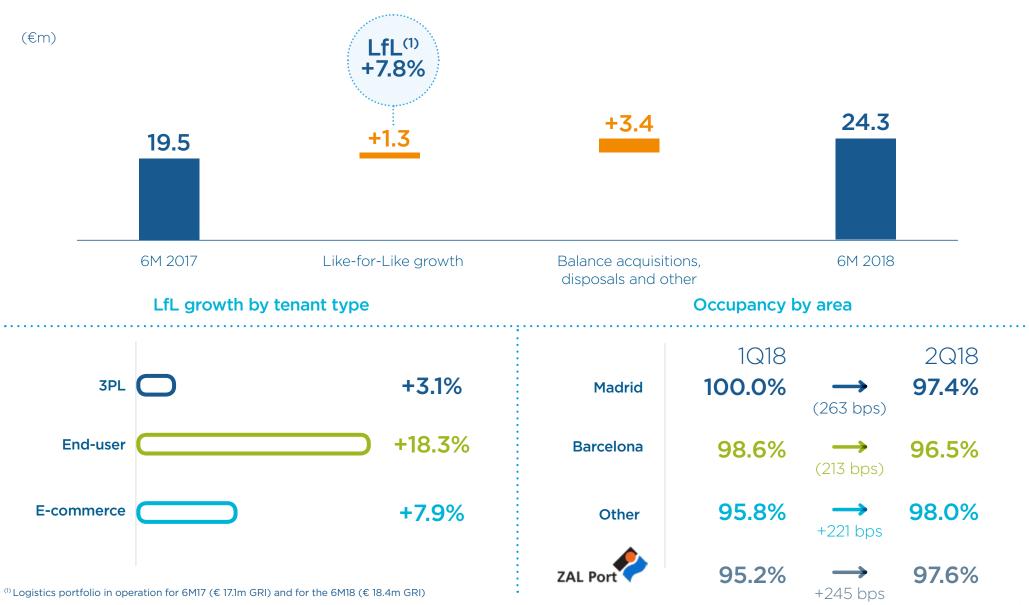
- 4,328 sqm of units⁽¹⁾ affected by Flagship Plan
- 89.1% occupancy if excluded





Significant LfL growth driven by meaningful increase in rents.

Temporary drop in occupancy due to the insolvency of one tenant in Madrid





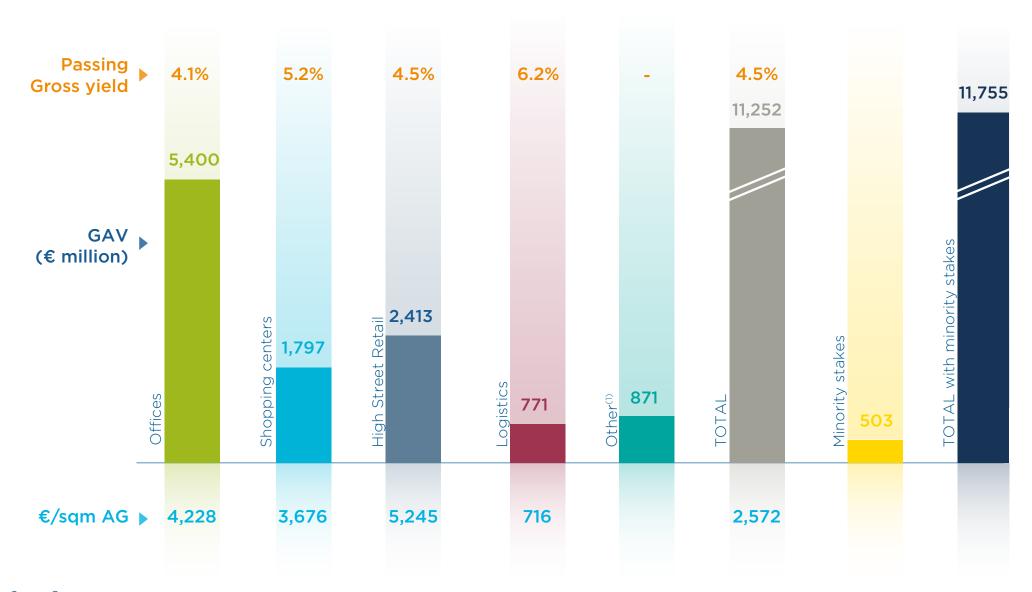
Outstanding release spread in all markets (+13.4% all portfolio)

	Contracted sqm	Release spread	# contracts	Tenants			
Madrid	161,595	+9.2%	7	Mr.	ID ⁷	(—	~~
				JEROTH FRIIN	LOGISTICS	GLS	DSV
Barcelona	43,378	+13.4%	8		75	(2)	100
				♠♠♠ MOLENBERGNATIE	Reckitt Benckiser	Airpharm	zeLeris
Other	36,410	+15.9%	5				
				GEFCO	KUEHNE+NAGEL	RHENUS	ZARA
TOTAL	241,383	+13.4%	20				
ZAL Port	76,024	+11.9%	29	MATKO	P	DD 00115111/	WORLD
				NAEKO	KUEHNE+NAGEL	DB SCHENKER	WORLD*



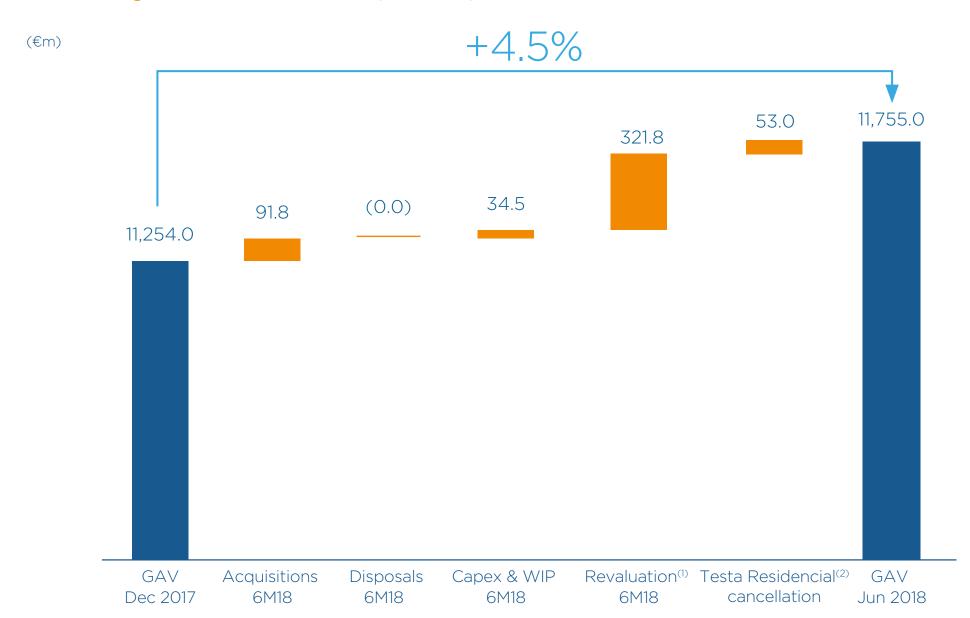


Gross asset value approaching € 12bn





+4.5% GAV growth in the semester (3.7% LfL)



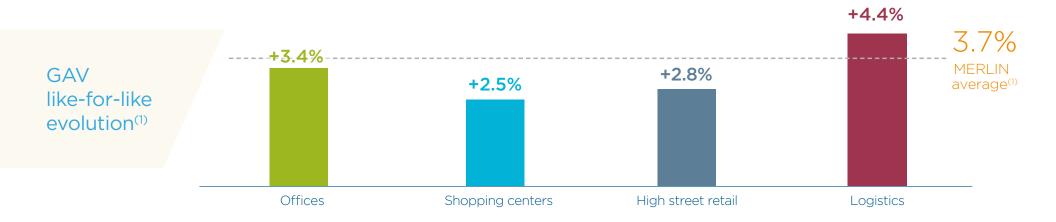
Source: Company

⁽¹⁾ Including off-balance sheet revaluations

⁽²⁾ Net value change taking into account cancellation of management contract in exchange of higher ownership stake



Appraisals reflecting market yields, rent evolution and progressive adaptation of the portfolio to market





⁽¹⁾ GAV of WIP projects included under offices and logistics for LfL purposes. Including equity method



Further leverage reduction. S&P has upgraded outlook to positive

(€ million)		30/06/2018	31/12/2017
Gross financial debt		5,282	5,413
Cash		190 ⁽¹⁾	509 ⁽¹⁾
Net financial debt		5,092	4,904
(Metrics)			
LTV		43.3%	43.6%
Average cost		2.21%	2.23%
Fixed interest rate		99.3%	98.6%
Average maturity (years)		5.7	6.1
Liquidity ⁽²⁾ (€ million)		610	929
	S&P Global Moody's	Rating BBB Baa2	Outlook Positive Stable

Source: Company

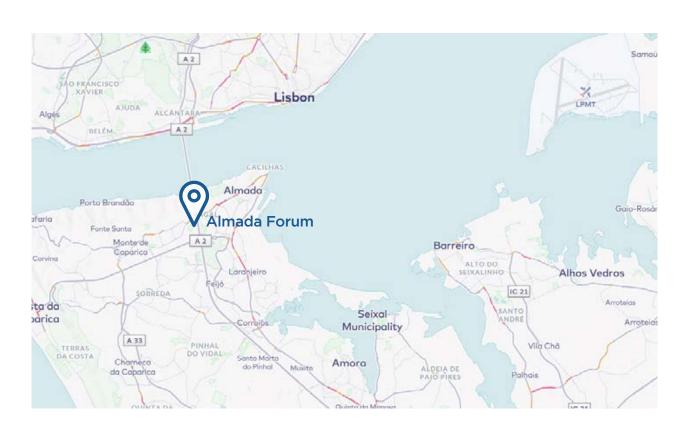
⁽¹⁾ Including cash and receivable of hotels disposal (€ 50.8m)

⁽²⁾ Including cash, receivable of hotels disposal and unused credit facilities





Almada is one of Portugal's premier retail and leisure destinations



- Undisputed dominant shopping and leisure destination in the south bank of river Tagus in Lisbon.
- Almada is one of the most popular beach destinations in Lisbon for both tourists and residents. As a result, performance figures of Almada Forum are equally as strong in the summer months as they are at Christmas time.
- Easily accessible by car. Excellent visibility from the A2 motorway, connecting Lisbon to the southern parts of Portugal, and the highway IC20, connecting Lisbon to the popular beaches of Costa da Caparica.

Opened **2002**

Tenants 285+

GLA⁽¹⁾ **81,951 sqm**

Footfall 14.4 m

Catchment 2.7 m

Occupancy 98%

GRI

€ 24m

NRI

€ 23m

ZARA

MANGO










Almada is one of the Portugal's premier retail and leisure destination



Key growth drivers

- Reversionary potential
 - **73% of GRI** generated by tenants with leases signed in the economic downturn (2011)
- Variable rent increase
 - Sales up **+3.8% LTM**
 - Variable rent up +10.6% LTM
- Selected **Capex initiatives**
 - Update common areas and foodcourt
 - Digitalization



Enhancing MERLIN's retail profile

	Before Almada	After Almada
• Footfall	93.3m	107.7m
• Tenant sales	€ 893.4m	€ 1,094.1m
 Core dominant and urban increased share 	80%	85%





- Located in Dom Joao II, the main avenue in Parque das Nações in Lisbon
- Glass curtain wall design, raised floors, two terraces and excellent views over the Tagus river
- 100% let to best-in-class companies such as Danone and Motorola Solutions



- Located in the third logistics ring of Madrid (50 kms. from city center), which covers cross-national activity. Excellent accesses
- Ready-to-build land for the construction of 2 modules in a multi-purpose warehouse
- Suitable for 3PL operators, including 23 loading docks



- Development of a facility in the A-4 corridor, in an area with a clear deficit of modern logistics space suitable for 3PL operators
- The plot is located 36 kms from Madrid city centre, in Toledo-Seseña, in a very convenient location for the distribution of goods from Madrid to the south of Spain

GLA **10,207 sqm** GRI **€ 2.1m** Yield on cost **6.4%**



GLA **21,544 sqm** ERV **€ 0.9m** Yield on cost **7.4%** GLA **28,541 sqm** ERV **€ 1.1m** Yield on cost **8.1%**





Gran Europa Portfolio

- Portfolio of 2 logistics assets:
 - · (i) 26,775 sqm in Vitoria-Jundiz fully let to DHL (under a Mercedes-Benz procurement contract)
 - · (ii) 15,075 sqm logistics asset in Cabanillas-Guadalajara, let to Jaguar Land Rover



Valencia - Ribarroja

- Most prime logistics axis in Valencia, where logistics are surging
- Privileged location in the junction between the A-3 and the A-7 and easy access to the Port of Valencia (15 minutes)

GLA **41,850 sqm** GRI **€ 1.4m** Yield on cost **6.9%**



GLA **35,000 sqm** ERV **€ 1.8m** Yield on cost **7.0%**





- Phase I (floors 2-24) reaching completion
- Phase II includes floors 25-30, vertical communication and lobby to start in 3Q
- World-class observatory project defined.
 Negotiations underway with operator
- 46% of the office space let (excluding options)
- 7,764 sqm optioned (+26%)



- Opening license obtained in June
- Executed on time and on budget
- LEED Platinum certified
- 6,046 sqm engaged with top-tier multinational services company
- 2,122 sgm optioned (+12%)



- Refurbishment of former Renault and integration in the complex
- Separation of parkings, lobby, lighting and technical installations
- Works reaching completion (4Q18)
- 5,978 sqm let to Audi

GLA **37,614 sqm**Total cost **€ 167m**Yield on cost **6.5%**



gdynatrace



GLA 17,733 sqm Total cost € 62m Yield on cost 6.3%



GLA **27,399 sqm** Cost **€ 3m**









- Groundbreaking shopping center focused on experiences and cutting edge retailers
- Works advancing (nearing 20%) with completion scheduled for 2Q19
- Successful pre-commercialization of 76%

















GLA **47,424 sqm** Cost **€ 32m** Yield on cost **8%**



- Deep renovation of façade, common areas, terraces and parking
- Only pending terraces and parking (works to resume after summer)
- Recent leases signed



GLA **6,959 sqm**Cost **€ 4.7m**Tenant sales **+7% after refurb**Yield on cost **>9.0%**





- Acquisition of 3rd party owned units (+16,500 sqm GLA) and subsequent full refurb
- Repurpose hypermarket and cinema spaces to fashion and restaurants, respectively
- Scope of works expanded to enhance public plaza entrance and LED screens in façade

GLA **37,958 sqm**Cost **€ 23m (capex) € 20m (units acquired)**Yield on cost **>5.7%**





- Financial performance
- Solid set of results delivering excellent return to shareholders (TSR +8.1%YTD)
- Steady growth in EPRA NAV per share (€ 14.06, +6% vs 31/12/17)
- DPS guidance of € 0.5 per share (+9% YoY) reconfirmed
- LTV reduced to 43.3%

- Business performance
- Offices. Rental growth accelerating and occupancy close to overcome Renault and Huawei impacts
- Shopping centers. Stable growth in rents. Performance temporarily affected by Flagship execution
- Logistics. Market remains very strong. MERLIN best placed company to capture future growth

Value creation

- Asset recycling. Investment target for the year close to completion.
 Divestments on track. Almada, a superb quality asset added to MERLIN's retail portfolio
- Landmark I Plan. Excellent leasing activity in both Glòries and Chamartin
- Flagship Plan. X-Madrid delivering high pre-let levels / Arturo Soria and Marineda tenant sales up 7% and 6% respectively after refurb completion
- Best II Plan on track and further expanding through acquisitions in the main logistics hubs of Valencia and The Basque Country



Paseo de la Castellana, 257 28046 Madrid +34 91 769 19 00 info@merlinprop.com www.merlinproperties.com